



ORACLE

GUI – MS5 DHQA

Anissa Lam Oct 5, 2010

Features Delivered for MS5

- Lifecycle Modules support
 - Listing/create/edit/delete Lifecycle modules
 - Support for DAS only and clustering environment
 - Virtual Server doesn't apply to Lifecycle modules
 - All Target related UI visible only when Cluster/Standalone Instanc exists
 - Enable Status displayed accordingly
 - Target Tab allowing add/remove/enable/disable specific target



Features Delivered for MS5

- Applications Support
 - Listing of Sub-components through REST
 - Support for Application Versioning
 - Viewing Deployment Descriptors, including Web Logics
 DD
 - Virtual Servers Support in cluster env.
 - Java Web Start Support



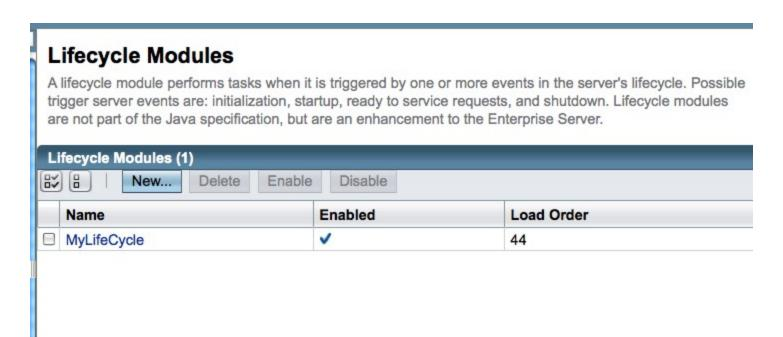
Features Delivered for MS5

- Web Services Support
 - Endpoint Information
 - Tester
 - wsdl file viewing



Lifecycle Modules Screen

Listing if only DAS exists.






Lifecycle Modules Screen

New Lifecycle if only DAS exists

New Lifecycle Module



A lifecycle module performs tasks when it is triggered by one or more events in the server's lifecycle. Possible trigger server events are: initialization, startup, ready to service requests, and shutdown.

Name: *	MyLifeCycle				
Class Name: *	org.glassfish.sample.testing				
	Name must contain only alphanumeric, underscore, dash, or dot characters				
Classpath:					
	Can be blank if class is already in server classpath				
Load Order:	44				
	Order in which lifecycle modules are loaded when the server starts up. Modules with smaller integers are loaded sooner.				
Description:					
Status:	tus: ☑ Enabled				
On Load Failure: Prevent Instance Startup					



Lifecycle Modules Screen

Edit Lifecycle if only DAS exists, No Target Tab

Edit Lifecycle	e Module Save Can		
Modify an existing life			
Name:	MyLifeCycle		
Class Name: *	org.glassfish.sample.testing		
	Name must contain only alphanumeric, underscore, dash, or dot characters		
Classpath:			
	Can be blank if class is already in server classpath		
Load Order:	44		
	Order in which lifecycle modules are loaded when the server starts up. Modules we smaller integers are loaded sooner.		
Description:			
Status:	☑ Enabled		
On Load Failure:	☐ Prevent Instance Startup		
	If module load fails, do not start the instance		

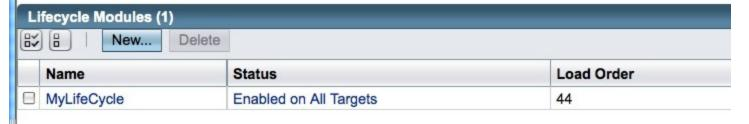


LifeCycle Modules screen

Listing in cluster env.

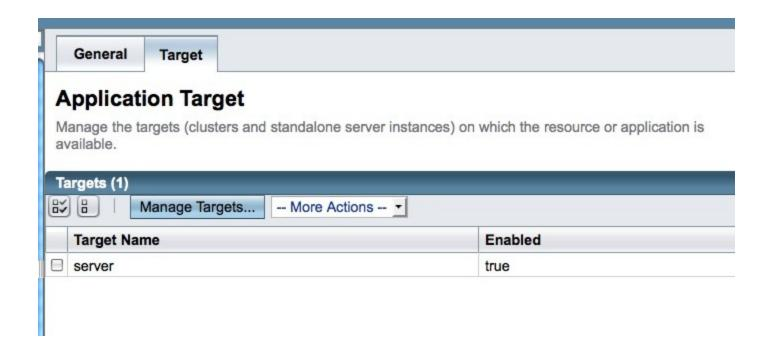
Lifecycle Modules

A lifecycle module performs tasks when it is triggered by one or more events in the server's lifecycle. Possible trigger server events are: initialization, startup, ready to service requests, and shutdown. Lifecycle modules are not part of the Java specification, but are an enhancement to the Enterprise Server.



LifeCycle Modules screen

Edit in Cluster env. Target Tab exists, no VS action.



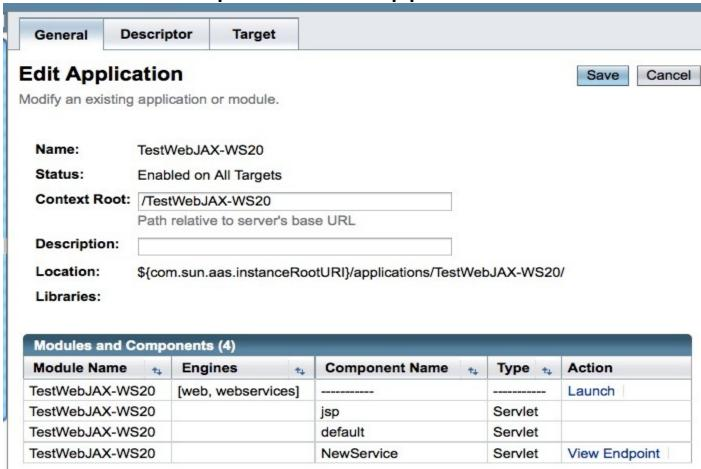


'webservices' listed as one of Engines





'Sub Components table allows View Endpoint', maybe more than 1 endpoint in an app.





Information displayed when click on View Endpoint.

Web Service Endpoint Information

Back

View details about a web service endpoint.

Application Name: TestWebJAX-WS20

Tester: /TestWebJAX-WS20/NewServiceService?Tester

WSDL: /TestWebJAX-WS20/NewServiceService?wsdl

Endpoint Name: NewService

Service Name: NewServiceService

Port Name: NewServicePort

Deployment Type: 109

Implementation Type: SERVLET

Implementation Class Name: service.NewService

Endpoint Address URI: /TestWebJAX-WS20/NewServiceService

Namespace: http://service/

All possible test links is displayed.

Web Service Test Links

If the server or listener is not running, the link may not work. In such case, check the status of the server instance. After launching the web service test form, use the browser's Back button to return to this screen

Application Name: TestWebJAX-WS20

Links: http://localhost:\${HTTP_LISTENER_PORT}/TestWebJAX-WS20/NewServiceService?Tester

https://localhost:\${HTTP_SSL_LISTENER_PORT}/TestWebJAX-WS20/NewServiceService?Tester

http://localhost:8080/TestWebJAX-WS20/NewServiceService?Tester https://localhost:8181/TestWebJAX-WS20/NewServiceService?Tester

Close



When click on one of the test link

NewServiceService Web Service Te +	=
NewServiceService Web Service Tester	
This form will allow you to test your web service implementation (WSDL File)	
To invoke an operation, fill the method parameter(s) input boxes and click on the button labeled with name.	the method
Methods:	
public abstract java.lang.String service.NewService.sayHello(java.lang.String) [SayHello] [SayHello]	



All links for viewing WSDL

View WSDL

If the server or listener is not running, the link may not work. In such case, check the status of the server instance. After launching the web service test form, use the browser's Back button to return to this screen

Application Name: TestWebJAX-WS20

Links: http://localhost:\${HTTP_LISTENER_PORT}/TestWebJAX-WS20/NewServiceService?wsdl

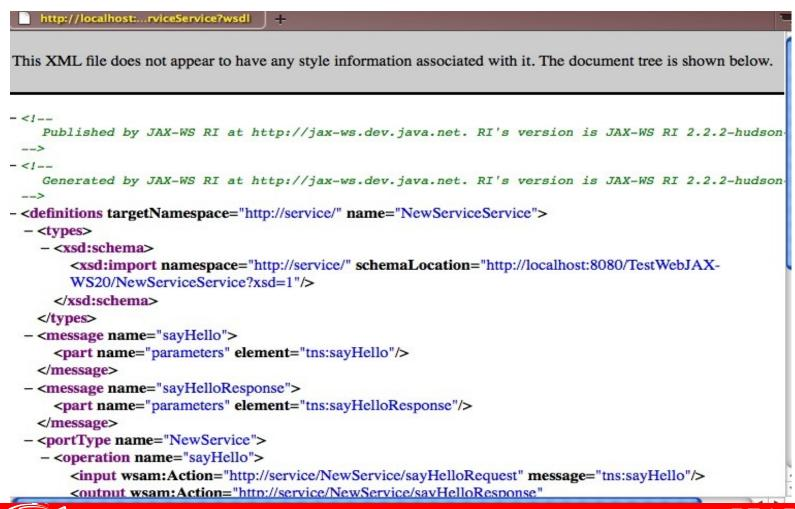
https://localhost:\${HTTP_SSL_LISTENER_PORT}/TestWebJAX-WS20/NewServiceService?wsdl

http://localhost:8080/TestWebJAX-WS20/NewServiceService?wsdl https://localhost:8181/TestWebJAX-WS20/NewServiceService?wsdl

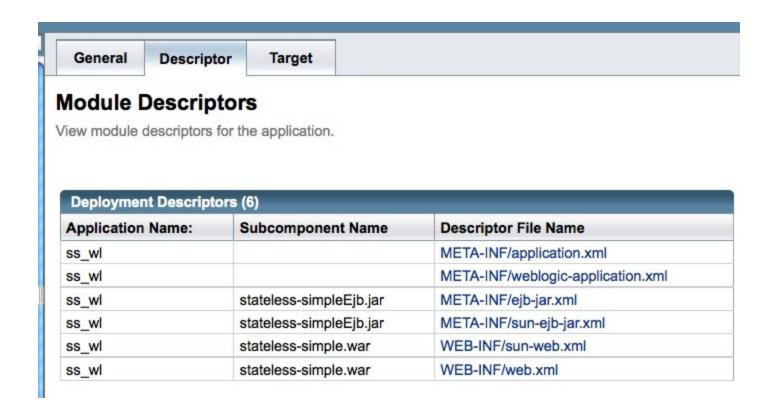
Close



click on one of the WSDL links to view the file



Support of viewing WebLogic DD





Support of viewing WebLogic DD

Deployment Descriptor

Back

A deployment descriptor is an XML file that describes how a Java EE application or module should be deployed. Each deployment descriptor has a corresponding Document Type Definition (DTD) file or schema (XSD) file. Enterprise Server supports Java EE Standard Descriptors, GlassFish Server Descriptors, and WebLogic Descriptors.

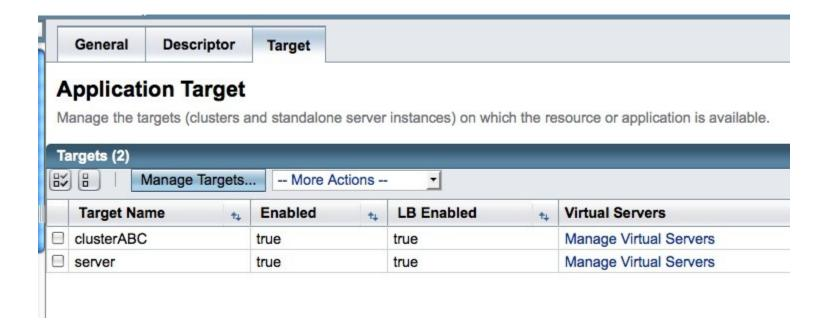
Application Name: ss_wl

Module Name:

Descriptor File Name: META-INF/weblogic-application.xml

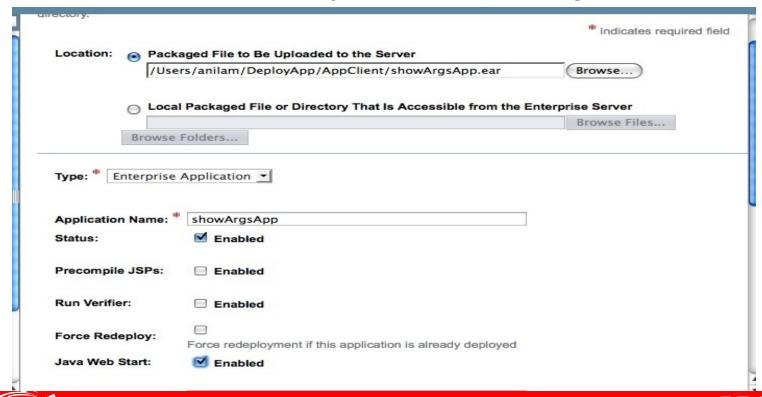


Manage Virtual Server from the Target Screen

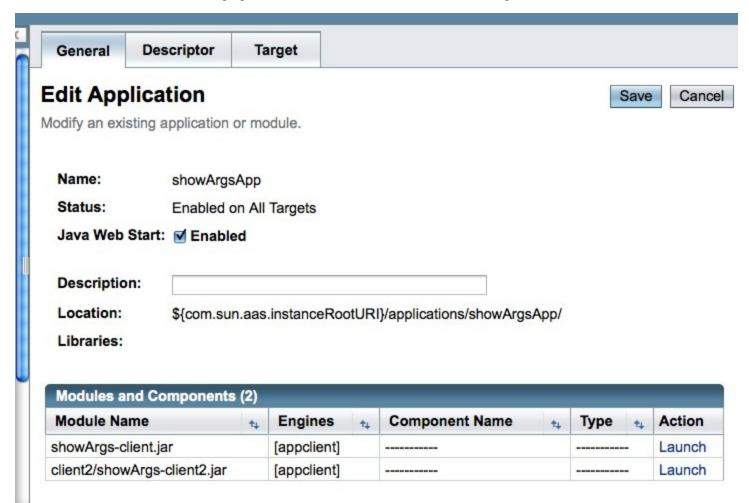




- check the 'java web start' checkbox to enable it
- checkbox is enabled by default is specified as AppClient jar
- checkbox is disabled by default if packaged as ear.



- Just like web app, a Launch link is provided.





- Links provided for all deployed target

Application Client Launch Page

Launch

Back

If the server or listener is not running, links may not work. In such case, check the status of the server instance.

Application: showArgsApp

Module: showArgs-client.jar

Links: http://localhost:\${HTTP_LISTENER_PORT}/showArgsApp/showArgs-client

https://localhost:\${HTTP_SSL_LISTENER_PORT}/showArgsApp/showArgs-client

http://localhost:8080/showArgsApp/showArgs-client

https://localhost:8181/showArgsApp/showArgs-client

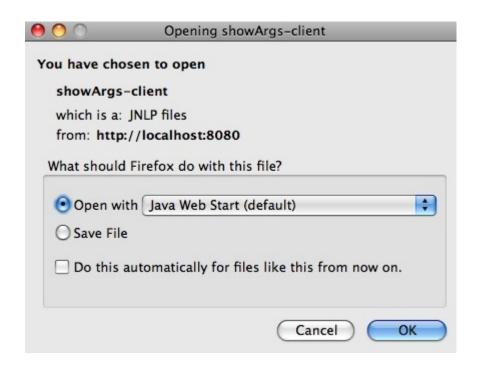
Arguments: arg=first

Arguments to append to the URL for launching the application; for example, arg=first&

arg=second



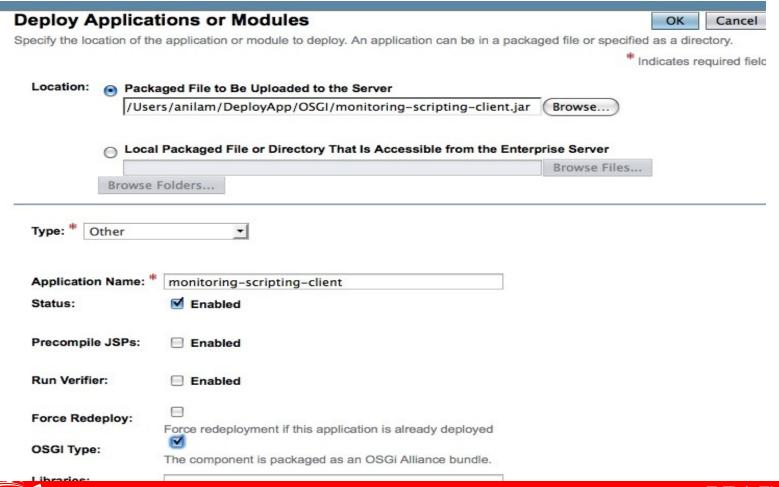
- After entering the arg and press Launch





OSGi Deployment

- check the osgi checkbox during deployment
- no DD for OSGI



Applications table

Applications

Applications can be enterprise or web applications, or various kinds of modules.

Deployed Applications (4)								
□ *	Deploy Undeploy Filter:							
	Name t	Status t ₊	Engines 4	Action				
	showArgsApp	Enabled on All Targets	ear, appclient	Redeploy Reload				
	monitoring-scripting-client	Disabled on All Targets		Redeploy Reload				
	ss_wl	Enabled on All Targets	ear, ejb, web	Redeploy Reload				
	TestWebJAX-WS20	Enabled on All Targets	webservices, web	Launch Redeploy Reload				



Developer Tests

- Admin Console Devtests at
 - v3/admingui/devtests
- Running GUI Devtests
 - cd v3/admingui/devtests
 - mvn install to run all the devtests
 - mvn -Dtest=<TEST_CLASSNAME> test
 - eg mvn -Dtest=ClusterTest test



Hudson Job

- setup at
 - http://hudson.sfbay.sun.com/view/GFv3/job/v3-admingui-devtests
- Currently offline, need to revive it.



Know Issues

- Web Service Test Links port number is not resolved.
 - issue# 13796 under Siraj
- In AppClient launch links page, always select the first link regardless what is choosen.
 - Issue#13803
- Application table doesn't show 'osgi' engine due to deployment issue# 13800



Documents

- One Pager
 - http://wikis.sun.com/display/GlassFish/GF3.1AdminConsoleOne
- Project Plan
 - http://wikis.sun.com/display/GlassFish/GlassFish3.1AdminCons
- GUI Plugin Modules
 - http://wikis.sun.com/download/attachments/209655113/adming
- GUI MS5 deliveries
 - http://wikis.sun.com/display/GlassFish/GUI-MS5-DHQA

