Oracle® Tuxedo

File Formats, Data Descriptions, MIBs, and System Processes Reference 11g Release 1 (11.1.1.2.0)

August 2010



Oracle Tuxedo File Formats, Data Descriptions, MIBs, and System Processes Reference, 11g Release 1 (11.1.1.2.0)

Copyright © 1996, 2010, Oracle and/or its affiliates. All rights reserved.

This software and related documentation are provided under a license agreement containing restrictions on use and disclosure and are protected by intellectual property laws. Except as expressly permitted in your license agreement or allowed by law, you may not use, copy, reproduce, translate, broadcast, modify, license, transmit, distribute, exhibit, perform, publish, or display any part, in any form, or by any means. Reverse engineering, disassembly, or decompilation of this software, unless required by law for interoperability, is prohibited.

The information contained herein is subject to change without notice and is not warranted to be error-free. If you find any errors, please report them to us in writing.

If this software or related documentation is delivered to the U.S. Government or anyone licensing it on behalf of the U.S. Government, the following notice is applicable:

U.S. GOVERNMENT RIGHTS Programs, software, databases, and related documentation and technical data delivered to U.S. Government customers are "commercial computer software" or "commercial technical data" pursuant to the applicable Federal Acquisition Regulation and agency-specific supplemental regulations. As such, the use, duplication, disclosure, modification, and adaptation shall be subject to the restrictions and license terms set forth in the applicable Government contract, and, to the extent applicable by the terms of the Government contract, the additional rights set forth in FAR 52.227-19, Commercial Computer Software License (December 2007). Oracle USA, Inc., 500 Oracle Parkway, Redwood City, CA 94065.

This software is developed for general use in a variety of information management applications. It is not developed or intended for use in any inherently dangerous applications, including applications which may create a risk of personal injury. If you use this software in dangerous applications, then you shall be responsible to take all appropriate fail-safe, backup, redundancy, and other measures to ensure the safe use of this software. Oracle Corporation and its affiliates disclaim any liability for any damages caused by use of this software in dangerous applications.

Oracle is a registered trademark of Oracle Corporation and/or its affiliates. Other names may be trademarks of their respective owners.

This software and documentation may provide access to or information on content, products and services from third parties. Oracle Corporation and its affiliates are not responsible for and expressly disclaim all warranties of any kind with respect to third-party content, products, and services. Oracle Corporation and its affiliates will not be responsible for any loss, costs, or damages incurred due to your access to or use of third-party content, products, or services.

Contents

Section 5 - File Formats, Data Descriptions, MIBs, and System Processes Reference

ntroduction to Tables and Files	
ACL_MIB(5)	5
T_ACLGROUP Class Definition	6
T_ACLPERM Class Definition	8
T_ACLPRINCIPAL Class Definition	10
ACL_MIB(5) Additional Information	
APPQ_MIB(5)	16
T_APPQ Class Definition	18
T_APPQMSG Class Definition	
T_APPQSPACE Class Definition	
T_APPQTRANS Class Definition	
APPQ_MIB(5) Additional Information	45
AUTHSVR(5)	
SECURITY USER_AUTH	
SECURITY ACL or MANDATORY_ACL	54
AUTHSVR Additional Information	
Accesslog(5)	
compilation(5)	
DMADM(5)	
DMCONFIG(5)	

	DM_LOCAL Section.	. 70
	DM_REMOTE Section	. 76
	DM_EXPORT Section.	. 80
	DM_IMPORT Section.	. 82
	DM_RESOURCES	. 84
	DM_ROUTING Section	. 85
	DM_ACCESS_CONTROL Section	. 87
	DM_TDOMAIN Section.	. 88
	DMCONFIG(5) Additional Information	. 97
DM_MI	B(5)	102
	T_DM_ACL Class Definition	106
	T_DM_CONNECTION Class Definition	108
	T_DM_EXPORT Class Definition	111
	T_DM_IMPORT Class Definition.	114
	T_DM_LOCAL Class Definition	118
	T_DM_OSITP Class Definition	126
	T_DM_OSITPX Class Definition	129
	T_DM_PASSWORD Class Definition	134
	T_DM_PRINCIPAL_MAP Class Definition	136
	T_DM_REMOTE Class Definition	138
	T_DM_RESOURCES Class Definition	143
	T_DM_ROUTING Class Definition	144
	T_DM_RPRINCIPAL Class Definition	148
	T_DM_SNACRM Class Definition	150
	T_DM_SNALINK Class Definition	152
	T_DM_SNASTACK Class Definition	155
	T_DM_TDOMAIN Class Definition	157
	T DM TRANSACTION Class Definition	167

DM_MIB(5) Additional Inform	nation
EVENTS(5)	
EVENT_MIB(5)	179
T_EVENT_CLIENT Class Def	inition180
T_EVENT_COMMAND Class	Definition
T_EVENT_QUEUE Class Def	inition
T_EVENT_SERVICE Class De	efinition187
T_EVENT_USERLOG Class I	Definition189
EVENT_MIB(5) Additional In	formation
factory_finder.ini(5)	192
Ferror, Ferror32(5)	196
field_tables(5)	198
GAUTHSVR(5)	202
SECURITY USER_AUTH	202
SECURITY ACL or MANDAT	**TORY_ACL****
GAUTHSVR Additional Inform	nation
GWADM(5)	204
GWTDOMAIN(5)	206
ISL(5)	208
KAUTHSVR(5)	217
langinfo(5)	220
LAUTHSVR(5)	224
SECURITY USER_AUTH	225
SECURITY ACL or MANDAT	**************************************
LAUTHSVR Additional Inform	nation
METAREPOS(5)	226
MIB(5)	241
Usage	249

T_CLASS Class Definition	260
T_CLASSATT Class Definition	262
MIB(5) Additional Information	266
nl_types(5)	270
servopts(5)	271
TM_MIB(5)	277
T_BRIDGE Class Definition	280
T_CLIENT Class Definition	284
T_CONN Class Definition	292
T_DEVICE Class Definition	295
T_DOMAIN Class Definition	297
T_FACTORY MIB	317
T_GROUP Class Definition	318
T_RMS Class Definition	327
T_IFQUEUE Class	331
T_INTERFACE Class	336
T_MACHINE Class Definition	343
T_MSG Class Definition	362
T_NETGROUP Class Definition	364
T_NETMAP Class Definition	366
T_QUEUE Class Definition	370
T_ROUTING Class Definition	375
T_SERVER Class Definition	379
T_SERVERCTXT Class Definition	397
T_SERVICE Class Definition	400
T_SVCGRP Class Definition	406
T_TLISTEN Class Definition	414
T TLOG Class Definition	416

1_TRANSACTION Class Definition418
T_ULOG Class Definition
TM_MIB(5) Additional Information
TMFFNAME(5)
TMIFRSVR(5)
TMMETADATA(5)
TMQFORWARD(5)
TMQUEUE(5)
TMSYSEVT(5)453
tmtrace(5)
TMUSREVT(5)
tperrno(5)
tpurcode(5)
tuxenv(5)
tuxtypes(5)
typesw(5)
UBBCONFIG(5)
RESOURCES Section
MACHINES Section
GROUPS Section
RMS Section
NETGROUPS Section
NETWORK Section
SERVERS Section
SERVICES Section
INTERFACES Section
ROUTING Section
UBBCONFIG(5) Additional Information

viewfile(5)	550
WS_MIB(5)	557
T_WSH Class Definition	558
T_WSL Class Definition	563
WS_MIB(5) Additional Information	571
WSI (5)	578

Section 5 - File Formats, Data Descriptions, MIBs, and System Processes Reference

Table 1 Oracle Tuxedo File Formats, Data Descriptions, MIBs, and System Processes

Name	Description
Introduction to Tables and Files	Overview of this document
ACL_MIB(5)	Management Information Base for ACLs
APPQ_MIB(5)	Management Information Base for /Q
AUTHSVR(5)	Server providing per-user authentication
Accesslog(5)	Monitors Tuxedo client validity
compilation(5)	Instructions for compilation of Oracle Tuxedo system application components
DMADM(5)	Domains administrative server
DMCONFIG(5)	Text version of a Domains configuration file
DM_MIB(5)	Management Information Base for Domains
EVENTS(5)	List of system-generated events
EVENT_MIB(5)	Management Information Base for EventBroker
<pre>factory_finder.ini(5)</pre>	FactoryFinder Domains configuration file

Table 1 Oracle Tuxedo File Formats, Data Descriptions, MIBs, and System Processes (Continued)

Name	Description	
Ferror, Ferror32(5)	FML error codes	
field_tables(5)	FML mapping files for field names	
GAUTHSVR(5)	General LDAP-based authentication server	
GWADM (5)	Domains gateway administrative server	
GWTDOMAIN(5)	TDomain gateway process	
ISL(5)	Enables access to Oracle Tuxedo objects by remote Oracle Tuxedo clients using IIOP.	
KAUTHSVR(5)	Kerberos-based Tuxedo authorization server	
langinfo(5)	Language information constants	
LAUTHSVR(5)	WebLogic Server embedded LDAP-based authentication server	
METAREPOS (5)	Tuxedo service metadata repository buffer format	
MIB(5)	Management Information Base	
nl_types(5)	Native language data types	
servopts(5)	Run-time options for server processes	
TM_MIB(5)	Management Information Base for core Oracle Tuxedo system	
TMFFNAME(5)	Server that runs the FactoryFinder and NameManager services	
TMIFRSVR(5)	The Interface Repository server	
TMMETADATA(5)	Tuxedo service metadata repository server	
TMQFORWARD(5)	Message Forwarding Server	
TMQUEUE (5)	Message Queue Manager	
TMSYSEVT(5)	System event reporting process	
tmtrace(5)	Run-time tracing facility	
TMUSREVT(5)	User event reporting process	

Table 1 Oracle Tuxedo File Formats, Data Descriptions, MIBs, and System Processes (Continued)

Name	Description
tperrno(5)	Oracle Tuxedo system error codes
tpurcode(5)	Oracle Tuxedo system global variable for an application-specified return code
tuxenv(5)	List of environment variables in the Oracle Tuxedo system
tuxtypes(5)	Buffer type switch; descriptions of buffer types provided by the Oracle Tuxedo system
typesw(5)	Buffer type switch structure; parameters and routines needed for each buffer type
UBBCONFIG(5)	Text version of an Oracle Tuxedo configuration file
viewfile(5)	Source file for view descriptions
WS_MIB(5)	Management Information Base for Workstation
WSL(5)	Workstation Listener server

Introduction to Tables and Files

Description

This section describes the format of miscellaneous tables and files.

The page named compilation (5) summarizes information about header files, libraries, and environment variables needed when compiling application source code.

The section includes descriptions of Oracle Tuxedo system-supplied servers. Applications wishing to use the Oracle Tuxedo system-supplied servers should specify them in the configuration file for the application.

The servopts page describes options that can be specified in the configuration file as the CLOPT parameter of application servers.

The Oracle Tuxedo Management Information Base is documented in the MIB (5) reference page and in the following component MIB pages:

- ACL_MIB(5)
- APPQ_MIB(5)
- DM_MIB(5)
- EVENT MIB(5)
- TM_MIB(5)
- WS_MIB(5)

ACL_MIB(5)

Name

ACL_MIB—Management Information Base for ACLs

Synopsis

```
#include <fm132.h>
#include <tpadm.h>
```

Description

The Oracle Tuxedo MIB defines the set of classes through which access control lists (ACLs) may be managed. An Oracle Tuxedo configuration with SECURITY set to USER_AUTH, ACL, or MANDATORY_ACL must be created before accessing or updating these classes. ACL_MIB(5) should be used in combination with the generic MIB reference page MIB(5) to format administrative requests and interpret administrative replies. Requests formatted as described in MIB(5) using classes and attributes described in this reference page may be used to request an administrative service using any one of a number of existing ATMI interfaces in an active application. For additional information pertaining to all ACL_MIB(5) class definitions, see ACL_MIB(5) Additional Information on page 13.

ACL_MIB(5) consists of the following classes.

Table 2 ACL MIB Classes

Class Name	Attribute
T_ACLGROUP	ACL group
T_ACLPERM	ACL permissions
T_ACLPRINCIPAL	ACL principal (users or domains)

Each class description section has four subsections:

Overview

High level description of the attributes associated with the class.

Attribute Table

A table that lists the name, type, permissions, values and default for each attribute in the class. The format of the attribute table is described below.

Attribute Semantics

Tells how each attribute should be interpreted.

Limitations

Limitations in the access to and interpretation of this class.

Attribute Table Format

As described above, each class that is a part of this MIB is defined below in four parts. One of these parts is the attribute table. The attribute table is a reference guide to the attributes within a class and how they may used by administrators, operators and general users to interface with an application. There are five components to each attribute description in the attribute tables: name, type, permissions, values and default. Each of these components is discussed in MIB (5).

TA_FLAGS Values

MIB (5) defines the generic TA_FLAGS attribute which is a long containing both generic and component MIB specific flag values. At this time, there are no ACL_MIB (5) specific flag values defined.

FML32 Field Tables

The field tables for the attributes described in this reference page are found in the file udataobj/tpadm relative to the root directory of the Oracle Tuxedo system software installed on the system. The directory \${TUXDIR}/udataobj should be included by the application in the colon-separated list specified by the FLDTBLDIR environment variable and the field table name tpadm() should be included in the comma-separated list specified by the FIELDTBLS environment variable.

Limitations

Access to the header files and field tables for this MIB is provided only at sites running Oracle Tuxedo release 6.0 and later, both native and Workstation.

T_ACLGROUP Class Definition

Overview

The T_ACLGROUP class represents groups of Oracle Tuxedo application users and domains.

Attribute Table

Table 3 ACL MIB(5): T ACLGROUP Class Definition Attribute Table

Attribute	Туре	Permissions	Values	Default
TA_GROUPNAME(r)(*)	string	rU	string[130]	N/A
TA_GROUPID(k)	long	rw	$0 \le num \le 16,384$	lowest id
TA_STATE	string	rw	GET: "INA" SET: "{NEW INV}"	N/A N/A

⁽ k)-GET key field

Attribute Semantics

TA_GROUPNAME: string[1..30]

Logical name of the group. A group name is a string of printable characters and cannot contain a pound sign, comma, colon, or newline.

TA_GROUPID: 0 <= num < 16,384

Group identifier associated with this user. A value of 0 indicates the default group "other." If not specified at creation time, it defaults to the next available (unique) identifier greater than 0.

TA_STATE:

GET: {VALid}

A GET operation will retrieve configuration information for the selected T_ACLGROUP object(s). The following states indicate the meaning of a TA_STATE returned in response to a GET request.

VALID T_ACLGROUP object is defined and inactive. Note that this is the only valid state for this class. ACL groups are never active.

⁽r)—required field for object creation (SET TA_STATE NEW)

^{(*)—}GET/SET key, one or more required for SET operations

SET: {NEW | INValid}

A SET operation will update configuration information for the selected T_ACLGROUP object. The following states indicate the meaning of a TA_STATE set in a SET request. States not listed may not be set.

NEW	Create T_ACLGROUP object for application. State change allowed only when in the INValid state. Successful return leaves the object in the VALid state.
unset	Modify an existing T_ACLGROUP object. This combination is not allowed in the INValid state. Successful return leaves the object state unchanged.
INValid	Delete T_ACLGROUP object for application. State change allowed only when in the VALid state. Successful return leaves the object in the INValid state.

Limitations

A user can be associated with exactly one ACL group. For someone to take on more than one role or be associated with more than one group, multiple user entries must be defined.

T_ACLPERM Class Definition

Overview

The T_ACLPERM class indicates what groups are allowed to access Oracle Tuxedo system entities. These entities are named via a string. The names currently represent service names, event names, and application queue names.

Attribute Table

Table 4 ACL MIB(5): T ACLPERM Class Definition: Attribute Table

Attribute	Type	Permissions	Values	Default
TA_ACLNAME(r)(*)	string	rw	string[1127]	N/A
TA_ACLTYPE(r)(*)	string	rw	"ENQ DEQ SERVICE POSTEVENT"	N/A
TA_ACLGROUPIDS	string	rw	string	N/A
TA_STATE	string	rw	GET: "INA"	N/A
			SET: "{NEW INV}"	N/A

^{(*)—}GET/SET key, one or more required for SET operations

Attribute Semantics

TA_ACLNAME: string

The name of the entity for which permissions are being granted. The name can represent a service name, an event name, and/or a queue name. An ACL name is a string of printable characters and cannot contain a colon, pound sign, or newline.

TA_ACLTYPE: ENQ | DEQ | SERVICE | POSTEVENT

The type of the entity for which permissions are being granted.

TA_ACLGROUPIDS: string

A comma-separated list of group identifiers (numbers) that are permitted access to the associated entity. The length of string is limited only by the amount of disk space on the machine.

TA_STATE:

GET: {VALid}

A GET operation will retrieve configuration information for the selected $\texttt{T_ACLPERM}$ object(s). The following states indicate the meaning of a $\texttt{TA_STATE}$ returned in response to a GET request.

VALid	T_ACLPERM object is defined and inactive. Note that this is the only valid state for this class. ACL permissions are never active.	
SET:	{NEW INValid} A SET operation will update configuration information for object. The following states indicate the meaning of a TA request. States not listed may not be set.	
NEW	Create T_ACLPERM object for application. State change allowed only when in the INValid state. Successful return leaves the object in the VALid state.	
unset	Modify an existing T_ACLPERM object. This combination is not allowed in the INValid state. Successful return leaves the object state unchanged.	
INValid	Delete T_ACLPERM object for application. State change allowed only when in the VALid state. Successful return leaves the object in the INValid state.	

Limitations

Permissions are defined at the group level, not on individual user identifiers.

T_ACLPRINCIPAL Class Definition

Overview

The T_ACLPRINCIPAL class represents users or domains that can access an Oracle Tuxedo application and the group with which they are associated. To join the application as a specific user, it is necessary to present a user-specific password.

Attribute Table

Table 5 ACL MIB(5): T ACLPRINCIPAL Class Definition Attribute Table

Attribute	Туре	Permissions	Values	Default
TA_PRINNAME(r)(*)	string	rU	string[130]	N/A
TA_PRINCLTNAME(k)	string	rw	string[130]	w * "
TA_PRINID(k)	long	rU	1 <= num < 131,072	lowest id
TA_PRINGRP(k)	long	rw	$0 \le num \le 16,384$	0
TA_PRINPASSWD	string	rwx	string	N/A
TA_STATE	string	rw	GET: "INA"	N/A
			SET: "{NEW INV}"	N/A

(k)-GET key field

- (r)—required field for object creation (SET TA_STATE NEW)
- (*)—GET/SET key, one or more required for SET operations

Attribute Semantics

TA_PRINNAME: string

Logical name of the user or domain (a principal). A principal name is a string of printable characters and cannot contain a pound sign, colon, or newline.

TA PRINCLTNAME: string

The client name associated with the user. It generally describes the role of the associated user, and provides a further qualifier on the user entry. If not specified at creation time, the default is the wildcard asterisk (*). A client name is a string of printable characters and cannot contain a colon, or newline.

TA_PRINID: 1 <= num < 131,072

Unique user identification number. If not specified at creation time, it defaults to the next available (unique) identifier greater than 0.

TA_PRINGRP: 0 <= num < 16,384

Group identifier associated with this user. A value of 0 indicates the default group "other." If not specified at creation time, the default 0 is assigned.

TA_PRINPASSWD: string

TA STATE:

GET: {VALid}

A GET operation will retrieve configuration information for the selected T_ACLPRINCIPAL object(s). The following states indicate the meaning of a TA_STATE returned in response to a GET request.

VALID T_ACLPRINCIPAL object is defined and inactive. Note that this is the only valid state for this class. ACL principals are never active.

SET: {NEW | INValid}

A SET operation will update configuration information for the selected T_ACLPRINCIPAL object. The following states indicate the meaning of a TA_STATE set in a SET request. States not listed may not be set.

Create T_ACLPRINCIPAL object for application. State change allowed only when in the INValid state. Successful return leaves the object in the VALid state.

Modify an existing T_ACLPRINCIPAL object. This combination is not allowed in the INValid state. Successful return leaves the object state unchanged.

INValid

Delete T_ACLPRINCIPAL object for application. State change allowed only when in the VALid state. Successful return leaves the object in the INValid state.

Limitations

A user or domain can be associated with exactly one ACL group. For someone to take on more than one role or be associated with more than one group, multiple principal entries must be defined.

ACL_MIB(5) Additional Information

Diagnostics

There are two general types of errors that may be returned to the user when interfacing with ACL_MIB(5). First, any of the three ATMI verbs (tpcall(), tpgetrply() and tpdequeue()) used to retrieve responses to administrative requests may return any error defined for them. These errors should be interpreted as described on the appropriate reference pages.

If, however, the request is successfully routed to a system service capable of satisfying the request and that service determines that there is a problem handling the request, failure may be returned in the form of an application level service failure. In these cases, tpcall() and tpgetrply() will return an error with tperrno() set to TPESVCFAIL and return a reply message containing the original request along with TA_ERROR, TA_STATUS and TA_BADFLD fields further qualifying the error as described below. When a service failure occurs for a request forwarded to the system through the TMQFORWARD(5) server, the failure reply message will be enqueued to the failure queue identified on the original request (assuming the -d option was specified for TMQFORWARD).

When a service failure occurs during processing of an administrative request, the FML32 field TA_STATUS is set to a textual description of the failure, the FML32 field TA_ERROR is set to indicate the cause of the failure as indicated below. All error codes specified below are guaranteed to be negative.

The following diagnostic codes are returned in TA_ERROR to indicate successful completion of an administrative request. These codes are guaranteed to be non-negative.

other

Other return codes generic to any component MIB are specified in the MIB(5) reference page. These return codes are guaranteed to be mutually exclusive with any ACL_MIB(5) specific return codes defined here.

Interoperability

The header files and field tables defined in this reference page are available on Oracle Tuxedo release 6.0 and later. Fields defined in these headers and tables will not be changed from release to release. New fields may be added which are not defined on the older release site. Access to the AdminAPI is available from any site with the header files and field tables necessary to build a request. The <code>T_ACLPRINCIPAL</code>, <code>T_ACLGROUP</code>, and <code>T_ACLPERM</code> classes are new with Oracle Tuxedo release 6.0.

Portability

The existing FML32 and ATMI functions necessary to support administrative interaction with Oracle Tuxedo system MIBs, as well as the header file and field table defined in this reference page, are available on all supported native and Workstation platforms.

Example

Following is a sequence of code fragments that adds a user to a group and adds permissions for that group to a service name.

Field Tables

The field table *tpadm* must be available in the environment to have access to attribute field identifiers. This can be done at the shell level as follows:

```
$ FIELDTBLS=tpadm
$ FLDTBLDIR=${TUXDIR}/udataobj
$ export FIELDTBLS FLDTBLDIR
```

Header Files

The following header files are included.

```
#include <atmi.h>
#include <fml32.h>
#include <tpadm.h>
```

Add User

The following code fragment adds a user to the default group "other."

```
/* Allocate input and output buffers */
ibuf = tpalloc("FML32", NULL, 1000);

obuf = tpalloc("FML32", NULL, 1000);

/* Set MIB(5) attributes defining request type *
Fchg32(ibuf, TA_OPERATION, 0, "SET", 0);
Fchg32(ibuf, TA_CLASS, 0, "T_ACLPRINCIPAL", 0);

/* Set ACL_MIB(5) attributes */
Fchg32(ibuf, TA_PRINNAME, 0, ta_prinname, 0);
```

```
Fchg32(ibuf, TA_PRINID, 0, (char *)ta_prinid, 0);
     Fchq32(ibuf, TA_STATE, 0, (char *)"NEW", 0);
     Fchg32(ibuf, TA_PRINPASSWD, 0, (char *)passwd, 0);
      /* Make the request */
      if (tpcall(".TMIB", (char *)ibuf, 0, (char **)obuf, olen, 0) 0) {
      fprintf(stderr, "tpcall failed: %s\en", tpstrerror(tperrno));
      if (tperrno == TPESVCFAIL) {
     Fget32(obuf, TA_ERROR, 0,(char *)ta_error, NULL);
      ta_status = Ffind32(obuf, TA_STATUS, 0, NULL);
      fprintf(stderr, "Failure: %ld, %s\en",
      ta_error, ta_status);
      /* Additional error case processing */
     ${TUXDIR}/include/tpadm.h, ${TUXDIR}/udataobj/tpadm,
See Also
     tpacall(3c), tpalloc(3c), tpcall(3c), tpdequeue(3c), tpenqueue(3c),
     tpgetrply(3c), tprealloc(3c), Introduction to FML Functions, Fadd, Fadd32(3fml),
    Fchq, Fchq32(3fml), Ffind, Ffind32(3fml), MIB(5), TM_MIB(5)
    Setting Up an Oracle Tuxedo Application
    Programming an Oracle Tuxedo ATMI Application Using C
```

Programming an Oracle Tuxedo ATMI Application Using FML

Files

APPQ_MIB(5)

Name

APPQ_MIB—Management Information Base for /Q

Synopsis

```
#include <fm132.h>
#include <tpadm.h>
```

Description

The /Q MIB defines classes through which application queues can be managed.

APPQ_MIB(5) should be used in combination with the generic MIB reference page MIB(5) to format administrative requests and interpret administrative replies. Requests formatted as described in MIB(5) using classes and attributes described on this reference page may be used to request an administrative service using any one of a number of existing ATMI interfaces in an active application. Application queues in an inactive application may also be administered using the tpadmcall() function interface. For additional information pertaining to all APPQ_MIB(5) class definitions, see APPQ_MIB(5) Additional Information on page 45.

APPQ_MIB(5) consists of the following classes.

Table 6 APPQ MIB Classes

Class Name	Attributes
T_APPQ	Application queues within a queue space
T_APPQMSG	Messages within an application queue
T_APPQSPACE	Application queue spaces
T_APPQTRANS	Transactions associated with application queues

Note that this MIB refers to application-defined persistent (reliable disk-based) and non-persistent (in memory) queues (that is, /Q queues), and not server queues (the T_QUEUE class of the TM_MIB(5) component).

Each class description section has four subsections:

Overview

High level description of the attributes associated with the class.

Attribute Table

A table that lists the name, type, permissions, values and default for each attribute in the class. The format of the attribute table is described below.

Attribute Semantics

Tells how each attribute should be interpreted.

Limitations

Limitations in the access to and interpretation of this class.

Attribute Table Format

Each class that is a part of this MIB is documented in four parts. One part is the attribute table. The attribute table is a reference guide to the attributes within a class and how they may used by administrators, operators, and general users to interface with an application.

There are five components to each attribute description in the attribute tables: name, type, permissions, values and default. Each of these components is discussed in MIB (5).

TA FLAGS Values

MIB(5) defines the generic TA_FLAGS attribute which is a long containing both generic and component MIB-specific flag values. The following flag values are defined for the APPQ_MIB(5) component. These flag values should be OR'd with any generic MIB flags.

QMIB_FORCECLOSE

When setting the TA_STATE attribute of a T_APPQSPACE object to CLEaning, this flag indicates that the state change should succeed even if the state of the queue space is ACTive.

QMIB_FORCEDELETE

When setting the TA_STATE attribute of a T_APPQSPACE object to INValid, this flag indicates that the state change should succeed even if the queue space is ACTive or if messages are present in any of its queues. Similarly, when setting the TA_STATE attribute of a T_APPQ object to INValid, this flag allows the queue to be deleted even if messages are present or processes are attached to the queue space.

QMIB_FORCEPURGE

When setting the TA_STATE attribute of a T_APPQ object to INValid, this flag indicates that the state change should succeed even if messages are present on the queue. If,

however, a message stored in the selected T_APPQ object is currently involved in a transaction, the state change will fail and an error will be written to the user log.

FML32 Field Table

The field table for the attributes described on this reference page is found in the file udataobj/tpadm relative to the root directory of the Oracle Tuxedo software installed on the system. The directory \${TUXDIR}/udataobj should be included by the application in the path list (semicolon-separated list on Windows and colon-separated list otherwise) specified by the FLDTBLDIR environment variable and the field table name tpadm should be included in the comma-separated list specified by the FIELDTBLS environment variable.

Limitations

This MIB is provided only on Oracle Tuxedo system 6.0 sites and later, both native and Workstation.

If a site running an Oracle Tuxedo release earlier than release 6.0 is active in the application, administrative access through this MIB is limited as follows.

- SET operations are not allowed.
- Local information access for sites earlier than release 6.0 is not available.

T APPQ Class Definition

Overview

The T_APPQ class represents application queues. One or more application queues may exist in a single application queue space.

Limitations

It is not possible to retrieve all instances of this class by leaving all key fields unset. Instead, sufficient key fields must be supplied to explicitly target a single application queue space. These required key fields are TA_APPQSPACENAME, TA_QMCONFIG, and TA_LMID, except when the application is unconfigured (that is, when the TUXCONFIG environment variable is not set), in which case TA_LMID must be omitted. For example, if the TA_APPQSPACENAME, TA_QMCONFIG, and TA_LMID attributes are set in a request using tpcall(), all T_APPQ objects within the specified queue space will be retrieved.

Attribute Table

Table 7 APPQ_MIB(5): T_APPQ Class Definition Attribute Table

Attribute ^a	Туре	Permissions	Values	Default
TA_APPQNAME $(k)(r)(*)$	string	ru-rr	string[1127]	N/A
TA_APPQSPACENAME(k)(r)(*)	string	ru-rr	string[115]	N/A
${\tt TA_QMCONFIG}(k)(r)(*)$	string	ru-rr	string[178]	N/A
${\tt TA_LMID}(k)(r)(*)^{b}$	string	ru-rr	string[130]	N/A
TA_STATE ^c	string	rw-rr	GET: "VAL"	N/A
			SET: "{NEW INV}"	N/A
TA_APPQORDER ^d	string	rw-rr	{PRIO TIME LIFO FIFO EXPIR}	FIFO
TA_DEFEXPIRATIONTIME	string	rw-rr	{+seconds NONE}	N/A
TA_DEFDELIVERYPOLICY	string	rw-rr	{PERSIST NONPERSIST}	PERSIST
TA_CMD	string	rw-rr	shell-command -string[0127]°	W #
TA_CMDHW	string	rw-rr	$0 \le num[bBm%]$	100%
TA_CMDLW	string	rw-rr	$0 \le num[bBm%]$	0%
TA_CMDNONPERSIST	string	rw-rr	shell-command-string [0127] °	11 //
TA_CMDNONPERSISTHW	string	rw-rr	$0 \le num[bB\%]$	100%
TA_CMDNONPERSISTLW	string	rw-rr	$0 \le num[bB\%]$	0%
TA_MAXRETRIES	long	rw-rr	$0 \le num$	0
TA_OUTOFORDER	string	rw-rr	{NONE TOP MSGID}	NONE

Table 7 APPQ MIB(5): T APPQ Class Definition Attribute Table (Continued)

Attribute ^a	Туре	Permissions	Values	Default
TA_RETRYDELAY	long	rw-rr	$0 \le num$	0
TA_CURBLOCKS	long	rrr	$0 \le num$	N/A
TA_CURMSG	long	rrr	$0 \le num$	N/A
TA_CURNONPERSISTBYTES	long	rrr	$0 \le num$	N/A
TA_CURNONPERSISTMSG	long	rrr	$0 \le num$	N/A

⁽k)—GET key field f

Attribute Semantics

TA_APPONAME: string[1..127]

Name of the application queue.

TA_APPQSPACENAME: string[1..15]

Name of the application queue space containing the application queue.

TA_QMCONFIG: string[1..78]

Absolute pathname of the file or device where the application queue space is located.

TA_LMID: string[1..30] (no comma)

Identifier of the logical machine where the application queue space is located.

⁽r)—required field for object creation

^{(*)—}required SET key field

^a All attributes of class T_APPQ are local attributes.

^b TA_LMID must be specified as a key field except when the application is unconfigured (that is, the TUXCONFIG environment variable is not set).

^c All operations on T_APPQ objects—both GET and SET—silently open the associated queue space (that is, implicitly set the state of the queue space to OPEn if it is not already OPEn or ACTive). This may be a time-consuming operation if the queue space is large.

^d TA_APPORDER cannot be modified after the application queue is created.

^e Maximum string length for this attribute is 78 bytes for Oracle Tuxedo 8.0 or earlier.

f Sufficient key fields must be supplied in a GET operation to explicitly target a single application queue space.

TA_STATE:

GET: {VALid}

A GET operation retrieves information about the selected application queues. The following list describes the meaning of the TA_STATE attribute returned in response to a GET request.

VALid The specified queue exists. This state is INActive equivalent for purposes of permissions checking.

SET: {NEW | INValid}

A SET operation changes characteristics of the selected application queue or creates a new queue. The following list describes the meaning of the TA_STATE attribute returned by a SET request. States not listed cannot be set.

NEW	Create a new queue in the specified queue space. The queue is left in state VALid following successful creation.
INValid	Delete the specified queue. The queue must be in state VALid to be deleted. If the queue space has processes attached to it (that is, it is in the ACTIVE state), the queue will not be deleted unless the TA_FLAGS attribute includes the QMIB_FORCEDELETE flag. In addition, if the queue has messages in it, it will not be deleted unless QMIB_FORCEPURGE is specified. Successful return leaves the object in the INValid state.
unset	Modify an application queue. Successful return leaves the state unchanged.

TA_APPQORDER:

The order in which messages in the queue are to be processed. Legal values are PRIO, TIME, or EXPIR. A combination of sort criteria may be specified with the most significant criterion specified first, followed by other criteria, and optionally followed by either LIFO or FIFO, which are mutually exclusive. If EXPIR is specified, messages with no expiration time are dequeued after all messages with an expiration time. If neither FIFO nor LIFO is specified, FIFO is assumed. If no order is specified when a queue is created, the default order is FIFO. For example, the following are settings are legal:

```
PRIO
PRIO, TIME, LIFO
TIME, PRIO, FIFO
TIME, FIFO
EXPIR
EXPIR, PRIO, FIFO
TIME, EXPIR, PRIO, FIFO
```

TA_CMD: shell-command-string[0..127]

The command to be automatically executed when the high water mark for persistent (disk-based) messages, TA_CMDHW, is reached. The command will be re-executed when the high water mark is reached again after the low water mark, TA_CMDLW, has been reached.

For Oracle Tuxedo 8.0 or earlier, the maximum string length for the TA_CMD attribute is 78 bytes.

```
TA_CMDHW: 0 \le num[bBm%]
```

TA_CMDLW: $0 \le num[bBm%]$

m

The high and low water marks that control the automatic execution of the command specified in the TA_CMD attribute. Each is an integer greater than or equal to zero. Both TA_CMDHW and TA_CMDLW must be followed by one of the following key letters and the key letters must be consistent for TA_CMDHW and TA_CMDLW.

The high and low water marks pertain to the number of bytes used by persistent (disk based) messages in the queue.

The high and low water marks pertain to the number of blocks used by persistent messages in the queue.

The high and low water marks pertain to the number of messages (both persistent and non-persistent) in the queue.

The high and low water marks are expressed in terms of a percentage of queue capacity. This pertains only to persistent messages.

For example, if TA_CMDLW is 50m and TA_CMDHW is 100m, the command specified in TA_CMD will be executed when 100 messages are on the queue, and it will not be executed again until the queue has been drained below 50 messages and has filled again to 100 messages.

TA_CMDNONPERSIST: shell-command-string[0..127]

This attribute specifies the command to be executed automatically when the high water mark for non-persistent (memory-based delivery) messages, TA_CMDNONPERSISTHW, is reached. The command is re-executed when the high-water mark is reached again after the low-water mark for non-persistent (memory-based delivery) messages, TA_CMDNONPERSISTLW, has been reached.

For Oracle Tuxedo 8.0 or earlier, the maximum string length for the TA_CMDNONPERSIST attribute is 78 bytes.

TA_CMDNONPERSISTHW: $0 \le num[bB%]$

TA_CMDNONPERSISTLW: 0 <= num[bB%]

These attributes specify the high and low water marks that control the automatic execution of the command specified in the TA_CMDNONPERSIST attribute. Each is an integer greater than or equal to zero followed by one of the following key letters. The key letters must be consistent for TA_CMDNONPERSISTHW and TA_CMDNONPERSISTLW.

- The high and low water marks are expressed as the number of bytes used by non-persistent (in memory) messages in the queue.
- The high and low water marks are expressed as the number of blocks used by non-persistent (in memory) messages in the queue.
- The high and low water marks are expressed as a percentage of the shared memory capacity reserved for non-persistent messages in the queue space used by the queue.

The messages threshold type specified via the TA_CMDHW and TA_CMDLW attributes (when followed by an m) applies to all messages in a queue, including both persistent and non-persistent messages, and therefore is not available as a threshold type for TA_CMDNONPERSISTHW and TA_CMDNONPERSISTLW.

TA CURBLOCKS: 0 <= num

The number of disk pages currently consumed by the queue.

TA_CURMSG: $0 \le num$

The number of persistent messages currently in the queue. To determine the total number of messages in the queue, add TA_CURMEMMSG to this value.

TA_DEFAULTEXPIRATIONTIME:

This attribute specifies an expiration time for messages enqueued with no explicit expiration time. The expiration time may be either a relative expiration time or NONE. The relative expiration time is determined by associating a fixed amount of time with a message after the message arrives at the queue manager process. When a message's expiration time is reached and the message has not been dequeued or administratively deleted, all resources associated with the message are reclaimed by the system and statistics are updated. If a message expires during a transaction, the expiration does not cause the transaction to fail. Messages that expire while being enqueued or dequeued within a transaction are removed from the queue when the transaction ends. There is no notification that the message has expired. If no default expiration time is specified for a queue, messages without an explicit expiration time do not expire. When the queue's expiration time is modified, the expiration times of messages that were in the queue before the modification are not changed.

The format is +seconds where seconds is the number of seconds allowed to lapse between the time that the queue manager successfully completes the operation and the time that the message is to expire. If seconds is set to zero (0) the message expires immediately.

The value of this attribute may also be set to the string NONE. The NONE string indicates that messages enqueued to the queue with no explicit expiration time do not expire. You may change the expiration time for messages already in a queue with the TA_EXPIRETIME attribute of the T_APPQMSG class in the APPQ_MIB.

TA_DEFDELIVERYPOLICY:

This attribute specifies the default delivery policy for the queue when no delivery mode is specified for a message enqueued to the queue. When the value is PERSIST, messages enqueued to the queue without an explicitly specified delivery mode are delivered using the persistent (disk-based) delivery method. When the value is NONPERSIST, messages enqueued to the queue without an explicitly specified delivery mode are delivered using the non-persistent (in memory) delivery method. When a queue's default delivery policy is modified, the delivery quality of service of messages that are in the queue before the modification are not changed. If the queue being modified is the reply queue named for any messages currently in the queue space, the reply quality of service is not changed for those messages as a result of changing the default delivery policy of the queue.

For non-persistent delivery, if the memory area is exhausted or fragmented such that a message cannot be enqueued, the enqueuing operation fails, even if there is sufficient persistent storage for the message. Similarly, if the persistent storage area is exhausted or fragmented such that a message cannot be enqueued, the enqueuing operation fails, even if there is sufficient non-persistent storage for the message. If the TA_MEMNONPERSIST

attribute of the T_APPQSPACE class is zero (0) for a queue space, no space is reserved for non-persistent messages. In such a case, any attempt to enqueue a non-persistent message fails. This type of failure results, for example, when no delivery quality of service has been specified for a message and the TA_DEFDELIVERYPOLICY attribute for the target queue has been set to NONPERSIST.

TA MAXRETRIES: 0 <= num

The maximum number of retries for a failed queue message. When the number of retries is exhausted, the message is placed on the error queue of the associated application queue space. If there is no error queue, the message is dropped. The default is zero.

```
TA_OUTOFORDER: {NONE | TOP | MSGID}
```

The way in which out-of-order message processing is to be handled. The default is NONE.

```
TA RETRYDELAY: 0 <= num
```

The delay, in seconds, between retries for a failed queue message. The default is zero.

```
TA_CURNONPERSISTBYTES: 0 <= num
```

This attribute specifies the number of shared memory bytes currently consumed by the non-persistent messages on the queue.

```
TA CURNONPERSISTMSG: 0 <= num
```

This attribute specifies the number of non-persistent messages currently in the queue. To determine the total number of messages in the queue, add TA_CURMSG to this value.

T_APPQMSG Class Definition

Overview

The T_APPQMSG class represents messages stored in application queues. A message is not created by an administrator; instead, it comes into existence as a result of a call to tpenqueue(). A message can be destroyed either by a call to tpdequeue() or by an administrator. In addition, certain attributes of a message can be modified by an administrator. For example, an administrator can move a message from one queue to another queue within the same queue space or change its priority.

Limitations

It is not possible to retrieve all instances of this class by leaving all key fields unset. Instead, sufficient key fields must be supplied to explicitly target a single application queue space. These required key fields are TA_APPQSPACENAME, TA_QMCONFIG, and TA_LMID, except when the application is unconfigured (that is, the TUXCONFIG environment variable is not set), in which

case TA_LMID must be omitted. For example, if the TA_APPQSPACENAME, TA_QMCONFIG, and TA_LMID attributes are set in a request using tpcall(), all T_APPQMSG objects in all queues of the specified queue space will be retrieved.

Attribute Table

Table 8 APPQ_MIB(5): T_APPQMSG Class Definition Attribute Table

Attribute ^a	Туре	Permissions	Values	Default
TA_APPQMSGID(k)(*)	string	rrr	string[132]	N/A
TA_APPQNAME(k)(*)	string	rrr	string[1127]	N/A
TA_APPQSPACENAME(k)(*)	string	rrr	string[115]	N/A
TA_QMCONFIG(k)(*)	string	rrr	string[178]	N/A
${\tt TA_LMID}(k)(*)^b$	string	rrr	string[130]	N/A
TA_STATE ^c	string	rw-rr	GET: "VAL"	N/A
			SET: "INV"	N/A
TA_NEWAPPQNAME	string	-MM	string[1127]	N/A
TA_PRIORITY	long	rw-rw-r	{ 1 <= num <= 100 -1 }	N/A
TA_TIME	string	rw-rw-r	{YY[MM[DD[hh[mm[ss]]]]] +seconds}	N/A
TA_EXPIRETIME	string	rw-rw-r		N/A
TA_CORRID(k)	string	rrr	string[032]	N/A
TA_PERSISTENCE (k)	string	rrr	{PERSIST NONPERSIST}	N/A
TA_REPLYPERSISTENCE	string	rrr	{PERSIST NONPERSIST DEFAULT}	N/A

Table 8 APPQ MIB(5): T APPQMSG Class Definition Attribute Table (Continued)

Attribute ^a	Type	Permissions	Values	Default
TA_LOWPRIORITY(k)	long	kkk	1 <= num <= 100	1
TA_HIGHPRIORITY(k)	long	kkk	1 <= num <= 100	100
TA_MSGENDTIME(k)	string	kkk	{YY[MM[DD[hh[mm[ss]]]]] +seconds}	MAXLONG
TA_MSGSTARTTIME(k)	string	kkk	{YY[MM[DD[hh[mm[ss]]]]] +seconds}	0
TA_MSGEXPIREENDTIME(k)	string	kkk	{YY[MM[DD[hh[mm[ss]]]]] +seconds/NONE}	MAXLONG
TA_MSGEXPIRESTARTTIME(k)	string	kkk	{YY[MM[DD[hh[mm[ss]]]]] +seconds}	0
TA_CURRETRIES	long	rrr	$0 \le num$	N/A
TA_MSGSIZE	long	rrr	$0 \le num$	N/A
(1) 1 C 11d				

⁽ k)—GET key field^d

Attribute Semantics

TA_APPQMSGID: string[1..32]

A unique identifier for the queue message, which can be used to select the message for GET or SET operations. No significance should be placed on this value beyond using it for equality comparisons.

^{(*)—}required SET key field

^aAll attributes of class T_APPQMSG are local attributes.

^bTA_LMID must be specified as a key field except when the application is unconfigured (that is, the TUXCONFIG environment variable is not set).

cAll operations on T_APPQMSG objects—both GET and SET—silently open the associated queue space (that is, implicitly set the state of the queue space to OPEn if it is not already OPEn or ACTive). This may be a time-consuming operation if the queue space is large.

^dSufficient key fields must be supplied in a GET operation to explicitly target a single application queue space.

TA_APPQNAME: string[1..127]

Name of the application queue in which the message is stored.

TA_APPQSPACENAME: string[1..15]

Name of the application queue space containing the message.

TA_QMCONFIG: string[1..78]

Absolute pathname of the file or device where the application queue space is located.

TA_LMID: string[1..30] (no comma)

Identifier of the logical machine where the application queue space is located.

TA_STATE:

GET: {VALid}

A GET operation retrieves information about the selected messages. The following list describes the meaning of the TA_STATE attribute returned in response to a GET request.

VALid The message exists. This state is INActive equivalent for purposes of permissions checking.

SET: {INValid}

A SET operation changes characteristics of the selected message. The following list describes the meaning of the TA_STATE attribute returned by a SET request. States not listed cannot be set.

INValid	The message is deleted from its queue space. The message must be in state VALid before attempting this operation. Successful return leaves the object in the INValid state.
unset	Modify a message. Successful return leaves the state unchanged.

TA CURRETRIES: 0 <= num

The number of retries that have been attempted so far on this message.

TA_CORRID: string[0..32]

The correlation identifier for this message provided by the application in the tpenqueue(3c) request. The empty string indicates that a correlation identifier is not present.

TA EXPIRETIME:

This attribute specifies the time at which a message expires (that is, the time at which the message should be removed from the queue if it has not already been dequeued or administratively deleted). When a message expires, all resources used by it are reclaimed by the system and statistics are updated. If a message expires during a transaction, the expiration does not cause the transaction to fail. Messages that expire while being enqueued or dequeued within a transaction are removed from the queue when the transaction ends. There is no notification that the message has expired.

Expiration times cannot be added to messages enqueued by versions of the Oracle Tuxedo system that do not support message expiration, even when the queue manager responsible for changing this value supports message expiration. Attempts to add an expiration time fail.

The empty string is returned by a GET operation if the expiration time is not set. The TA_EXPIRETIME format is one of the following:

+seconds

Specifies that the message will be removed after the specified number of seconds. If the value of seconds is set to zero (0), the message is removed immediately from the queue. Relative expiration time is calculated on the basis of the time at which the MIB request arrives and has been processed by the corresponding queue manager.

```
\mathit{YY}[\mathit{MM}[\mathit{DD}[\mathit{hh}]\mathit{mm}[\mathit{ss}]]]]
```

Specifies the year, month, day, hour, minute, and second when the message will be removed if it has not been dequeued or administratively deleted already. Omitted units default to their minimum possible values. For example, 9506 is equivalent to 950601000000. The years 00 through 37 are treated as 2000 through 2037, 70 through 99 are treated as 1970 through 1999, and 38 through 69 are invalid. An absolute expiration time is determined by the clock on the machine where the queue manager process resides.

NONE

Specifies that the message will never expire.

```
TA_LOWPRIORITY: 1 <= num <= 100
TA HIGHPRIORITY: 1 <= num <= 100
```

The lowest and highest priority within which to search for occurrences of T_APPQMSG objects. These attributes may only be used as key fields with GET operations.

TA_MSGEXPIRESTARTTIME:

TA MSGEXPIREENDTIME:

The expiration start and end times within which to search for occurrences of T_APPQMSG objects. The range is inclusive. A start or end time must be specified as an absolute time value; see TA_EXPIRETIME for the format. These attributes may only be used as key fields with GET operations.

TA MSGSIZE: 0 <= num

The size of the message, in bytes.

TA_MSGSTARTTIME:

TA MSGENDTIME:

The start and end time within which to search for occurrences of <code>T_APPQMSG</code> objects. The range is inclusive. A start or end time must be specified as an absolute time value; see <code>TA_TIME</code> for the format. These attributes may only be used as key fields with <code>GET</code> operations.

TA_NEWAPPQNAME: string[1..127]

Name of the queue into which to move the selected message. This queue must be an existing queue in the same queue space. The message must be in state VALid for this operation to succeed. This attribute is not returned by a GET operation. The delivery quality of service of messages that are moved will not be changed as a result of the default delivery policy of the new queue. When messages with an expiration time are moved, the expiration time is considered an absolute expiration time in the new queue, even if it was previously specified as a relative expiration time.

TA PERSISTENCE:

The quality of service with which the message is being delivered. This read-only state is set to NONPERSIST for non-persistent messages and PERSIST for persistent messages.

TA_PRIORITY: 1 <= num <= 100

The priority of the message.

TA REPLYPERSISTENCE:

The quality of service with which replies to the message should be delivered. This read-only state is set to NONPERSIST for non-persistent, PERSIST for persistent, and DEFAULT when the reply is to use the default persistence established for the queue where the reply is to be enqueued.

Note that the default delivery policy is determined when the reply to a message is enqueued. That is, if the default delivery policy of the reply queue is modified between the time that the original message is enqueued and the reply to the message is enqueued, the policy used is the one in effect when the reply is finally enqueued.

TA_TIME:

The time when the message will be made available. The format is one of the following:

+seconds

Specifies that the message will be processed seconds in the future. The value zero (0) specifies that the message should be processed immediately.

YY[MM[DD[hh[mm[ss]]]]]

Specifies the year, month, day, hour, minute, and second when the message should be processed. Omitted units default to their minimum possible values. For example, 9506 is equivalent to 950601000000. The years 00 through 37 are treated as 2000 through 2037, 70 through 99 are treated as 1970 through 1999, and 38 through 69 are invalid.

T_APPQSPACE Class Definition

Overview

The T_APPQSPACE class represents application queue spaces. An application queue space is an area in an Oracle Tuxedo system device; see the T_DEVICE class in TM_MIB(5) for more information about devices and their attributes. Each queue space typically contains one or more application queues, and each queue may have messages stored in it.

A queue space is uniquely identified by several attributes: its name (TA_APPQSPACENAME attribute), the device that contains it (TA_QMCONFIG attribute), and the logical machine where the device is located (TA_LMID attribute).

A queue space is typically associated with exactly one server group in a configured application. The queue space name as well as the device name are components of the TA_OPENINFO attribute of the T_GROUP object.

Limitations

It is not possible to retrieve all instances of this class by leaving all key fields unset. Instead, all three key fields must be supplied to explicitly target a single application queue space. The single exception occurs when accessing a local queue space via tpadmcall() in the context of an unconfigured application (that is, the TUXCONFIG environment variable is not set). In this case the TA_LMID key field must be omitted.

The above limitation regarding accessibility of queue spaces also applies to $\texttt{T_APPQ}$, $\texttt{T_APPQMSG}$, and $\texttt{T_APPQTRANS}$ objects because operations on all objects in the /Q MIB implicitly involve queue spaces.

Attribute Table

Table 9 APPQ_MIB(5): T_APPQSPACE Class Definition Attribute Table

Attribute ^a	Туре	Permissions	Values	Default
TA_APPQSPACENAME(k)(r)(*)	string	ru-rr	string[115]	N/A
${\tt TA_QMCONFIG}(k)(r)(*)$	string	ru-rr	string[178]	N/A
$\texttt{TA_LMID}(k)(r)(*)b$	string	ru-rr	string[130]	N/A
TA_STATE(k)c	string	rwxrwxr	GET: "{INA INI OPE ACT}"	N/A
			SET: "{NEW OPE CLE INV}"	N/A
TA_BLOCKING	long	rw-rr	0 <= num	16
TA_ERRORQNAME	string	rw-rr	string[0127]	w //
TA_FORCEINIT	string	rw-rr	$\{A \mid D\}$	N
TA_IPCKEY(r)	long	rw-rr	$32769 \le num \le 262143$	N/A
TA_MAXMSG(r)	long	rw-rr	$0 \le num$	N/A
TA_MAXPAGES(r)	long	rw-rr	$0 \le num$	N/A
TA_MAXPROC(r)	long	rw-rr	$0 \le num$	N/A
TA_MAXQUEUES(r) ^d	long	rw-rr	$0 \le num$	N/A
TA_MAXTRANS(r)	long	rw-rr	$0 \le num$	N/A
TA_MAXACTIONS	long	rw-rr	$0 \le num$	0
TA_MAXHANDLES	long	rw-rr	$0 \le num$	0
TA_MAXOWNERS	long	rw-rr	$0 \le num$	0
TA_MAXTMPQUEUES	long	rw-rr	$0 \le num$	0
TA_MAXCURSORS	long	rw-rr	$0 \le num$	0
TA_MEMNONPERSIST	string	rw-rr	$0 \le num[bB]$	0
TA_MEMFILTERS	long	rw-rr	$0 \le num$	0
TA_MEMOVERFLOW	long	rw-rr	$0 \le num$	0
TA_MEMSYSTEMRESERVED	long	rrr	$0 \le num$	N/A
TA_MEMTOTALALLOCATED	long	rrr	$0 \le num$	N/A

Table 9 APPQ_MIB(5): T_APPQSPACE Class Definition Attribute Table (Continued)

Attribute ^a	Туре	Permissions	Values	Default
TA_CUREXTENT	long	rrr	0 < num <= 36	N/A
TA_CURMSG	long	rrr	$\{ 0 \le num \mid -1 \}$	N/A
TA_CURPROC	long	rrr	$0 \le num$	N/A
TA_CURQUEUES	long	rrr	$\{ 0 \le num \mid -1 \}$	N/A
TA_CURTRANS	long	RRR	$0 \le num$	N/A
TA_CURACTIONS	long	rrr	$0 \le num$	N/A
TA_CURHANDLES	long	rrr	$0 \le num$	N/A
TA_CUROWNERS	long	rrr	$0 \le num$	N/A
TA_CURTMPQUEUES	long	rrr	$0 \le num$	N/A
TA_CURCURSORS	long	rrr	$0 \le num$	N/A
TA_CURMEMNONPERSIST	long	rrr	$0 \le num$	N/A
TA_CURMEMFILTERS	long	rrr	$0 \le num$	N/A
TA_CURMEMOVERFLOW	long	rrr	$0 \le num$	N/A
TA_HWMSG	long	RRR	$0 \le num$	N/A
TA_HWPROC	long	RRR	$0 \le num$	N/A
TA_HWQUEUES	long	RRR	$0 \le num$	N/A
TA_HWTRANS	long	RRR	$0 \le num$	N/A
TA_HWACTIONS	long	RRR	0 <= num <= 100	N/A
TA_HWHANDLES	long	RRR	$0 \le num$	N/A
TA_HWOWNERS	long	RRR	$0 \le num$	N/A
TA_HWTMPQUEUES	long	RRR	$0 \le num$	N/A
TA_HWCURSORS	long	RRR	$0 \le num$	N/A
TA_HWMEMNONPERSIST	long	RRR	$0 \le num$	N/A
TA_HWMEMFILTERS	long	RRR	$0 \le num$	N/A
TA_HWMEMOVERFLOW	long	RRR	$0 \le num$	N/A
TA_PERCENTINIT	long	rrr	$0 \le num$	N/A

⁽ k)—GET key field

⁽r)—required field for object creation

^{(*)—}required SET key field

a.All attributes of class T_APPQSPACE are local attributes.

b.TA_LMID must be specified as a key field except when the application is unconfigured (that is, the TUXCONFIG environment variable is not set).

c.All operations on T_APPQ, T_APPQMSG, and T_APPQTRANS objects (both GET and SET) silently open the associated queue space (that is, implicitly set the state of the queue space to OPEn if it is not already OPEn or ACTive). This may be a time-consuming operation if the queue space is large.

 $d.TA_MAXQUEUES$ cannot be modified after the queue space is created.

Attribute Semantics

TA_APPQSPACENAME: string[1..15]

Name of the application queue space.

TA_QMCONFIG: string[1..78]

Absolute pathname of the file or device where the application queue space is located.

TA_LMID: string[1..30] (no comma)

Identifier of the logical machine where the application queue space is located.

TA_STATE:

GET: {INActive | INItializing | OPEn | ACTive}

A GET operation retrieves information about the selected application queue space. The following list describes the meaning of the TA_STATE attribute returned in response to a GET request.

INActive	The queue space exists; that is, disk space for it has been reserved in a device and the space has been initialized (if requested or if necessary).
INItializing	Disk space for the queue space is currently being initialized. This state is ACTive equivalent for purposes of permissions checking.

OPEn	Shared memory and other IPC resources for the queue space have been allocated and initialized, but no processes are currently attached to the shared memory. This state is INActive equivalent for purposes of permissions checking.
ACTive	Shared memory and other IPC resources for the queue space have been allocated and initialized, and at least one process is currently attached to the shared memory. These processes can be the queue servers (TMS_QM, TMQUEUE, and perhaps TMQFORWARD) associated with the queue space, or they can be administrative processes such as qmadmin(1), or they can be processes associated with another application.

SET: {NEW | OPEn | CLEaning | INValid}

A SET operation changes the selected application queue space or creates a new one. The following list describes the meaning of the TA_STATE attribute returned by a SET request. States not listed cannot be set.

NEW	Create a new queue space. The state of the queue space becomes either INItializing or INActive following a successful SET to this state.
OPEn	Allocate and initialize shared memory and other IPC resources for the queue space. This is allowed only if the queue space is in the INActive state.
CLEaning	Remove the shared memory and other IPC resources for the queue space. This is allowed only when the queue space is in the OPEn or ACTive state. The QMIB_FORCECLOSE flag must be specified if the state is ACTive. When successful, all non-persistent messages are permanently lost.

INValid	Delete the queue space. Unless the QMIB_FORCEDELETE flag is passed, an error is reported if the state is ACTive or if messages exist on any queues in the queue space. Successful return leaves the object in the INValid state. When successful, all non-persistent messages are permanently lost.
unset	Modify an application queue space. Successful return leaves the state unchanged.

TA BLOCKING: 0 <= num

The blocking factor used for disk space management of the queue space. The default when a new queue space is created is 16.

TA_CURACTIONS: 0 <= num

This attribute specifies the current number of actions in use in the queue space. This number can be determined if the queue space is OPEn or ACTive, or if the queue space is newly created. If none of the conditions apply, the value -1 is returned.

TA CURCURSORS: 0 <= num

This attribute specifies the current number of cursors in use in the queue space. This number can be determined if the queue space is OPEn or ACTive, or if the queue space is newly created. If none of the conditions apply, the value -1 is returned.

TA CUREXTENT: $0 < num \le 36$

The current number of extents used by the queue space. The largest number allowed is 36. Each time the value of the TA_MAXPAGES attribute is increased, a new extent is allocated. When this attribute is modified, all non-persistent messages in the queue space are permanently lost.

TA CURHANDLES: 0 <= num

This attribute specifies the current number of handles in use in the queue space. This number can be determined if the queue space is OPEn or ACTive, or if the queue space is newly created. If none of the conditions apply, the value -1 is returned.

TA_CURMEMFILTERS: 0 <= num

This attribute specifies the current number of bytes in use for filters in the queue space. This number can be determined if the queue space is OPEn or ACTive, or if the queue space is newly created. If none of the conditions apply, the value -1 is returned.

TA_CURMEMNONPERSIST: 0 <= num

The current amount of memory in bytes consumed by non-persistent messages in the queue space. This number can be determined if the queue space is OPEn or ACTive, or if the queue space is newly created. If none of the conditions apply, the value —1 is returned.

TA CURMEMOVERFLOW: $0 \le num$

This attribute specifies the current number of bytes in use of the overflow memory in the queue space. This number can be determined if the queue space is OPEn or ACTive, or if the queue space is newly created. If none of the conditions apply, the value -1 is returned.

TA_CURMSG: $0 \le num$

The current number of messages in the queue space. This number can be determined only if the queue space is OPEn or ACTive, or if the queue space is newly created. If none of these conditions are met, the value -1 is returned.

TA_CUROWNERS: 0 <= num

This attribute specifies the current number of owners in use in the queue space. This number can be determined if the queue space is OPEn or ACTive, or if the queue space is newly created. If none of the conditions apply, the value -1 is returned.

TA CURPROC: 0 <= num

The current number of processes accessing the queue space.

TA_CURQUEUES: 0 <= num

The current number of queues existing in the queue space. This number can be determined only if the queue space is OPEn or ACTIVE, or if the queue space is newly created. If none of these conditions are met, the value -1 is returned.

TA_CURTMPQUEUES: 0 <= num

This attribute specifies the current number of temporary queues in use in the queue space. This number can be determined if the queue space is OPEn or ACTive, or if the queue space is newly created. If none of the conditions apply, the value -1 is returned.

TA CURTRANS: $0 \le num$

The current number of outstanding transactions involving the queue space.

TA_ERRORQNAME: string[0..127]

Name of the error queue associated with the queue space. If there is no error queue, an empty string is returned by a GET request.

TA_FORCEINIT: {Y | N}

Whether or not to initialize disk pages on new extents for the queue space. The default is not to initialize. Depending on the device type (for example, regular file or raw slice), initialization can be done even if it is not requested.

TA_HWACTIONS: 0 <= num

This attribute specifies the highest number of concurrent actions reached in the queue space since the queue space was last opened. The number is reset to 0 when the queue space state is set to CLEaning.

TA HWCURSORS: 0 <= num

This attribute specifies the highest number of concurrent cursors created in the queue space since the queue space was last opened. The number is reset to 0 when the queue space state is set to CLEaning.

TA_HWHANDLES: $0 \le num$

This attribute specifies the highest number of concurrent handles opened in the queue space since the queue space was last opened. The number is reset to 0 when the queue space state is set to CLEaning.

TA_HWMEMFILTERS: 0 <= num

This attribute specifies the highest number of bytes used for filters in the queue space since the queue space was last opened. The number is reset to 0 when the queue space state is set to CLEaning.

TA HWMEMNONPERSIST: 0 <= num

The largest amount of memory in bytes consumed by non-persistent messages since the queue space was last opened. The number is reset to 0 when the queue space state is set to CLEaning.

TA_HWMEMOVERFLOW: 0 <= num

This attribute specifies the highest number of bytes used in the overflow memory in the queue space since the queue space was last opened. The number is reset to 0 when the queue space state is set to CLEaning.

TA_HWMSG: $0 \le num$

The highest number of messages in the queue space at a given time since the queue space was last opened. The number is reset to 0 when the queue space state is set to CLEaning.

TA_HWOWNERS: 0 <= num

This attribute specifies the highest number of concurrent owners reached in the queue space since the queue space was last opened. The number is reset to 0 when the queue space state is set to CLEaning.

TA_HWPROC: $0 \le num$

The highest number of processes simultaneously attached to the queue space since the queue space was last opened. The number is reset to 0 when the queue space state is set to CLEaning.

TA_HWQUEUES: 0 <= num

The highest number of queues existing in the queue space at a given time since the queue space was last opened. The number is reset to 0 when the queue space state is set to CLEaning.

TA HWTMPOUEUES: 0 <= num

This attribute specifies the highest number of concurrent temporary queues opened in the queue space since the queue space was last opened. The number is reset to 0 when the queue space state is set to CLEaning.

TA_HWTRANS: 0 <= num

The highest number of outstanding transactions at a given time involving the queue space since the queue space was last opened. If the queue space is accessed by more than one application, this number reflects all applications, not just the application represented by the TUXCONFIG environment variable. The number is reset to 0 when the queue space state is set to CLEaning.

TA IPCKEY: 32769 <= num <= 262143

The IPC key used to access queue space shared memory.

TA MAXACTIONS: 0 <= num

This attribute specifies the number of additional actions that the Queuing Services component of the Oracle Tuxedo infrastructure can handle concurrently. When a blocking operation is encountered and additional actions are available, the blocking operation is set aside until it can be satisfied. After setting aside the blocking operation, another operation request can be handled. When the blocking operation completes, the action associated with the operation is made available for a subsequent operation. The system reserves actions equivalent to the number of processes that can attach to a queue space, so that each queue manager process may have at least one blocking action. Beyond the system-reserved number of blocking actions, the administrator may configure the system to be able to accommodate additional blocking actions beyond the reserve. An operation fails if a blocking operation is requested and cannot be immediately satisfied and there are no actions available.

TA_MAXCURSORS: 0 <= num

This attribute specifies the number of cursors that users of that the Queuing Services component of the Oracle Tuxedo infrastructure may use concurrently. Cursors are used to navigate a queue. When a cursor is destroyed, the cursor resources are made available for subsequent cursor creation operations. When the cursors are used by an application, the administrator must configure the system to accommodate the maximum number of cursors that will be allocated concurrently. An operation fails if a user attempts to create a cursor and there are no cursor resources available. Oracle Tuxedo applications need not

adjust this value. Adjusting this value has no effect on Oracle Tuxedo applications other than unnecessarily consuming shared memory resources.

TA MAXHANDLES: 0 <= num

This attribute specifies the number of handles that users of that the Queuing Services component of the Oracle Tuxedo infrastructure may use concurrently. Objects manipulated by the queuing services API require handles to access the objects. When an object is opened by a call to the Queuing Services API, a new handle is created and returned to the user. When an object handle is closed, the handle is made available for subsequent open object operations. When the Queuing Services API is used by an application, the administrator must configure the system to accommodate the maximum number of handles that will be opened concurrently. An operation fails if a user attempts to open a queuing services object and there are no handles available. Adjusting this value has no effect on Oracle Tuxedo applications other than unnecessarily consuming shared memory resources.

TA MAXMSG: $0 \le num$

The maximum number of messages that the queue space can contain at a given time.

TA_MAXOWNERS: 0 <= num

This attribute specifies the number of additional Oracle Tuxedo infrastructure authenticated users that may concurrently use Queuing Services resources. There is one owner record per user, regardless of the number of open handles for the user. When there are no open handles for a user, the owner record is made available for subsequent users. The system reserves owners equivalent to the number of actions so that each action may be initiated by a different owner. Beyond the system-reserved number of owners that may be concurrently using queuing services resources, the administrator may configure the system to accommodate additional owners beyond the reserve. An operation fails if a user attempts to open a handle when they currently do not have any open handles, and there are no owners available. Adjusting this value has no effect on Oracle Tuxedo applications other than unnecessarily consuming shared memory resources.

TA MAXPAGES: 0 <= num

The maximum number of disk pages for all queues in the queue space. Each time the TA_MAXPAGES attribute is increased, a new extent is allocated (see TA_CUREXTENT). It is not possible to decrease the number of pages by setting this attribute to a lower number; an error is reported in this case.

TA_MAXPROC: $0 \le num$

The maximum number of processes that can attach to the queue space.

TA_MAXQUEUES: 0 <= num

The maximum number of queues that the queue space can contain at a given time.

TA_MAXTMPQUEUES: 0 <= num

This attribute specifies the number of temporary queues that may be opened concurrently in the Queuing Services component of the Oracle Tuxedo infrastructure. Temporary queues reduce the need for administrators to configure each queue used by an application. They are used by dynamic self-configuring applications. Messages enqueued to temporary queues are not persistent. When all handles to a temporary queue are closed, the temporary queue resources are made available for subsequent temporary queue creation. When the temporary queues are used by an application, the administrator must configure the system to accommodate the maximum number of temporary queues that will be active concurrently. An open operation fails if a user attempts to open a temporary queue and there are no temporary queue resources available. Adjusting this value has no effect on Oracle Tuxedo applications other than unnecessarily consuming shared memory resources.

TA MAXTRANS: 0 <= num

The maximum number of simultaneously active transactions allowed by the queue space.

TA MEMFILTERS: 0 <= num

This attribute specifies the size of the memory area to reserve in shared memory to hold the compiled representation of user defined filters. The memory size is specified in bytes. Filters are used by the Queuing Services component of the Oracle Tuxedo infrastructure for message selection in dequeuing and cursor operations. Filters may be specified using various grammars but are compiled into an Oracle Tuxedo infrastructure normal form and stored in shared memory. Filters are referenced by a handle returned when they are compiled. When a filter is destroyed, the memory used by the filter is made available for subsequent compiled filters. When the filters are defined by an application, the administrator must configure the system to accommodate the maximum number of filters that will be concurrently compiled. An operation fails if a user attempts to create a new filter and there is not enough memory allocated for the compiled version of the filter. Adjusting this value has no effect on Oracle Tuxedo applications other than unnecessarily consuming shared memory resources.

TA_MEMNONPERSIST: 0 <= num [bb]

This attribute specifies the size of the area reserved in shared memory to hold non-persistent messages for all queues in the queue space. The memory size may be specified in bytes (b) or blocks (B). (The size of a block, in this context, is equivalent to the size of a disk block.) The [bB] suffix is optional and, if not specified, the default is blocks (B).

If the value is specified in bytes (b) for this attribute, the system divides the specified value by the number of bytes per *page* (page size is equivalent to the disk page size), rounds down the result to the nearest integer, and allocates that number of pages of memory. For

example, assuming a page size of 1024 bytes (1KB), a requested value of 2000b results in a memory allocation of 1 page (1024 bytes), and a requested value of 2048b results in a memory allocation of 2 pages (2048 bytes). Requesting a value less than the number of bytes per page results in an allocation of 0 pages (0 bytes).

If the value is specified in blocks (B) for this attribute and assuming that one block of memory is equivalent to one page of memory, the system allocates the same value of pages. For example, a requested value of 50B results in a memory allocation of 50 pages.

All non-persistent messages in the specified queue space are permanently lost when TA_MEMNONPERSIST is successfully changed.

If TA_MEMNONPERSIST for a queue space is zero (0) for a queue space, no space is reserved for non-persistent messages. In this case, any attempt to enqueue a non-persistent message fails. This type of failure results, for example, when no delivery quality of service has been specified for a message and the TA_DEFDELIVERYPOLICY attribute of the T_APPQ class for the target queue has been set to NONPERSIST. For non-persistent delivery, if the memory area is exhausted or fragmented such that a message cannot be enqueued, the enqueuing operation fails, even if there is sufficient persistent storage for the message. Similarly, if the persistent storage area is exhausted or fragmented such that a message cannot be enqueued, the enqueuing operation fails, even if there is sufficient non-persistent storage for the message.

TA MEMOVERFLOW: $0 \le num$

This attribute specifies the size of the memory area to reserve in shared memory to accommodate peek load situations where some or all of the allocated shared memory resources are exhausted. The memory size is specified in bytes. Additional objects are allocated from this additional memory on a first-come-first-served basis. When an object created in the additional memory is closed or destroyed, the memory is released for subsequent overflow situations. This additional memory space may yield more objects than the configured number, but there is no guarantee that additional memory is available for any particular object at any given point in time. Currently, only actions, handles, cursors, owners, temporary queues, timers, and filters use the overflow memory.

TA_MEMSYSTEMRESERVED: 0 <= num

This attribute specifies the total amount of memory (in bytes) reserved from shared memory for queuing services system use.

TA_MEMTOTALALLOCATED: 0 <= num

This attribute specifies the total amount of memory (in bytes) allocated from shared for all queuing services objects.

TA_PERCENTINIT: 0 <= num <= 100

The percentage of disk space that has been initialized for the queue space.

T_APPQTRANS Class Definition

Overview

The $T_{APPQTRANS}$ class represents run-time attributes of transactions associated with application queues.

Limitations

It is not possible to retrieve all instances of this class by leaving all key fields unset. Instead, sufficient key fields must be specified to explicitly target a single application queue space. For example, if all key fields except TA_XID are set in an request using tpcall(), all T_APPQTRANS objects associated with the specified queue space will be retrieved.

It is important to keep in mind that transactions represented by objects of this class are not necessarily associated with the application in which they are retrieved. Care must be taken when heuristically committing or aborting a transaction because the transaction may actually belong to or have an effect on another application. The value of the TA_XID attribute is not guaranteed to be unique across applications.

Attribute Table

Table 10 APPQ_MIB(5): T_APPQTRANS Class Definition Attribute Table

Attribute ^a	Type	Permissions	Values	Default
TA_XID(k)(*)	string	RRR	string[178]	N/A
TA_APPQSPACENAME(k)(*)	string	rrr	string[115]	N/A
TA_QMCONFIG(k)(*)	string	rrr	string[178]	N/A
TA_LMID(k)(*)	string	rrr	string[130]	N/A
TA_STATE ^b	string	R-XR-XR	GET: "{ACT ABY ABD COM REA DEC HAB HCO}"	N/A
			SET: "{HAB HCO}"	N/A

⁽ k)—GET key field^c

^{(*)-}required SET key field

- a. All attributes of class T_APPQTRANS are local attributes.
- b. All operations on T_APPQTRANS objects—both GET and SET—silently open the associated queue space (that is, implicitly set the state of the queue space to OPEn if it is not already OPEn or ACTive). This may be a time-consuming operation if the queue space is large.
- c. Sufficient key fields must be supplied in a GET operation to explicitly target a single application queue space.

Attribute Semantics

TA_XID: string[1..78]

Transaction identifier as returned by tx_info() and mapped to a string representation. The data in this field should not be interpreted directly by the user except for equality comparison.

TA_APPQSPACENAME: string[1..15]

Name of the application queue space associated with the transaction.

TA_QMCONFIG: string[1..78]

Absolute pathname of the file or device where the application queue space is located.

TA_LMID: string[1..30] (no comma)

Identifier of the logical machine where the application queue space is located.

TA_STATE:

```
GET: {ACTive | ABortonly | ABorteD | COMcalled | REAdy | DECided | HAbord | HCommit}
```

A GET operation retrieves run-time information about the selected transactions. The following list describes the meaning of the TA_STATE attribute returned in response to a GET request. All states are ACTive equivalent for purposes of permissions checking.

ACTive	The transaction is active.
ABortonlY	The transaction has been identified for rollback.
ABorteD	The transaction has been identified for rollback and rollback has been initiated.
COMcalled	The initiator of the transaction has called tpcommit() and the first phase of two-phase commit has begun.

REAdy	All of the participating groups on the retrieval site have successfully completed the first phase of two-phase commit and are ready to be committed.
DECided	The second phase of the two-phase commit has begun.
SUSpended	The initiator of the transaction has suspended processing on the transaction.

SET: {HABort | HCOmmit}

A SET operation updates the state of the selected transactions. The following list describes the meaning of the TA_STATE attribute returned by a SET request. States not listed cannot be set.

HABort	Heuristically abort the transaction. Successful return leaves the object in the HABOrt state.
HCOmmit	Heuristically commit the transaction. Successful return leaves the object in the HCOmmit state.

APPQ MIB(5) Additional Information

Portability

The existing FML32 and ATMI functions necessary to support administrative interaction with Oracle Tuxedo system MIBs, as well as the header file and field table mentioned on this reference page, are available on all supported native and Workstation platforms.

Interoperability

This MIB is provided only on Oracle Tuxedo 6.0 sites and later, both native and Workstation.

If a site running an Oracle Tuxedo release earlier than release 6.0 is active in the application, administrative access through this MIB is limited as follows:

- SET operations are not allowed.
- Local information access for sites earlier than release 6.0 is not available. If the class being accessed also has global information, the global information only is returned. Otherwise, an error is returned.

If sites of differing releases, both greater than or equal to release 6.0, are interoperating, information on the older site is available for access and update as defined on the MIB reference page for that release and may be a subset of the information available in the later release.

Examples

Following is a set of code fragments that illustrate how to perform various operations on application queue spaces, queues, messages, and transactions.

Each fragment should be preceded by code that allocates an FML32 typed buffer, such as the following:

```
rgbuf = tpalloc("FML32", NULL, 0);
```

After the buffer is populated, each fragment should be followed by code that sends the request and receives the reply, such as the following:

```
flags = TPNOTRAN | TPNOCHANGE | TPSIGRSTRT;
rval = tpcall(".TMIB", rqbuf, 0, rpbuf, rplen, flags);
```

See MIB (5) for additional information.

Field Tables

The field table tpadm must be available in the environment to allow access to attribute field identifiers. This can be done at the shell level as follows:

```
$ FIELDTBLS=tpadm
$ FLDTBLDIR=${TUXDIR}/udataobj
$ export FIELDTBLS FLDTBLDIR
```

Header Files

The following header files are needed.

```
#include <atmi.h>
#include <fml32.h>
#include <tpadm.h>
```

Libraries

```
${TUXDIR}/lib/libtmib.a, ${TUXDIR}/lib/libqm.a,
${TUXDIR}/lib/libtmib.so.<rel>,
${TUXDIR}/lib/libqm.lib
```

The libraries must be linked manually when using buildclient. The user must use:

```
-L${TUXDIR}/lib -ltmib -lqm
```

Create an Application Queue Space

Creating an application queue space typically involves two operations: the first to create the Oracle Tuxedo system device in which the queue space will be allocated, and the second to create the queue space itself.

```
/* Allocate the buffer: see above */
/* Build the request to create a new device on SITE1 */
Fchg32(rgbuf, TA_OPERATION, 0, "SET", 0);
Fchq32(rgbuf, TA CLASS, 0, "T DEVICE", 0);
Fchg32(rqbuf, TA_STATE, 0, "NEW", 0);
Fchg32(rqbuf, TA_CFGDEVICE, 0, "/dev/q/dsk001", 0);
Fchg32(rqbuf, TA_LMID, 0, "SITE1", 0);
size = 500;
Fchg32(rqbuf, TA_DEVSIZE, 0, (char *)size, 0);
/* Make the request; see above */
/* Reinitialize the same buffer for reuse */
Finit32(rqbuf, (FLDLEN) Fsizeof32(rqbuf));
/* Build the request to create the queue space */
Fchg32(rqbuf, TA_OPERATION, 0, "SET", 0);
Fchg32(rqbuf, TA_CLASS, 0, "T_APPQSPACE", 0);
Fchg32(rqbuf, TA_STATE, 0, "NEW", 0);
Fchg32(rqbuf, TA_APPQSPACENAME, 0, "QSPACE1", 0);
Fchg32(rqbuf, TA_QMCONFIG, 0, "/dev/q/dsk001", 0);
Fchg32(rqbuf, TA_LMID, 0, "SITE1", 0);
Fchg32(rqbuf, TA_ERRORQNAME, 0, "errque", 0);
ipckey = 123456;
Fchg32(rqbuf, TA_IPCKEY, 0, (char *)ipckey, 0);
maxmsq = 100;
Fchg32(rqbuf, TA_MAXMSG, 0, (char *)maxmsg, 0);
maxpages = 200;
Fchg32(rqbuf, TA_MAXPAGES, 0, (char *)maxpages, 0);
maxproc = 50;
Fchg32(rqbuf, TA_MAXPROC, 0, (char *)maxproc, 0);
maxqueues = 10;
```

```
Fchg32(rqbuf, TA_MAXQUEUES, 0, (char *)maxqueues, 0);
maxtrans = 100;
Fchg32(rqbuf, TA_MAXTRANS, 0, (char *)maxtrans, 0);
/* Make the request; see above */
```

Add a Queue to an Application Queue Space

The following code creates a new queue in the queue space created in the previous example.

```
/* Build the request */
Fchg32(rqbuf, TA_OPERATION, 0, "SET", 0);
Fchg32(rqbuf, TA_CLASS, 0, "T_APPQ", 0);
Fchg32(rqbuf, TA_STATE, 0, "NEW", 0);
Fchg32(rqbuf, TA_APPQNAME, 0, "errque", 0);
Fchg32(rqbuf, TA_APPQSPACENAME, 0, "QSPACE1", 0);
Fchg32(rqbuf, TA_QMCONFIG, 0, "/dev/q/dsk001", 0);
Fchg32(rqbuf, TA_LMID, 0, "SITE1", 0);
Fchg32(rqbuf, TA_APPQORDER, 0, "PRIO", 0);
/* Make the request; see above */
```

List Application Queue Spaces Known to the Application

To list the application queue spaces known to an application, a two-level search is used. First, the groups using the /Q transaction manager TMS_QM are retrieved from the application configuration, and then the queue space referenced by each group is retrieved. The following code fragment assumes that each GROUP entry involving a queue space has a single logical machine associated with it (that is, server migration is not used).

Listing 1 List Application Queue Spaces Known to the Application

```
/* Build the request to retrieve all TMS_QM groups */
Fchg32(rqbuf, TA_OPERATION, 0, "GET", 0);
Fchg32(rqbuf, TA_CLASS, 0, "T_GROUP", 0);
Fchg32(rqbuf, TA_TMSNAME, 0, "TMS_QM", 0);
fldid1 = TA_OPENINFO;
fldid2 = TA_LMID;
Fchg32(rqbuf, TA_FILTER, 0, (char *)fldid1, 0);
Fchg32(rqbuf, TA_FILTER, 0, (char *)fldid2, 1);
/* Make the request, assuming we are joined to the application */
```

```
rval = tpcall(".TMIB", rqbuf, 0, rpbuf, rplen, flags);
/* For each TMS_QM group, build the request to retrieve its queue space */
rval = Fget32(*rpbuf, TA OCCURS, 0, (char *)occurs, NULL);
for (i = 0; i occurs; i++) {
  /* Reinitialize the buffer and set all common attributes */
 Finit32(rgbuf, (FLDLEN) Fsizeof32(rgbuf));
 Fchg32(rqbuf, TA_OPERATION, 0, "GET", 0);
 Fchq32(rqbuf, TA_CLASS, 0, "T_APPQSPACE", 0);
  /* Get the OPENINFO to determine device and queue space name */
  /* OPENINFO has the format <resource-mgr>:<qmconfig>:<appqspacename> */
  /* or on Windows <resource-mgr>:<qmconfig>;<appqspacename> */
 rval = Fqet32(rpbuf, TA OPENINFO, i, openinfo, NULL);
  /* The device is the 2nd field in OPENINFO */
  qmconfig = strchr(openinfo, ':') + 1;
  /* The queue space name is the 3rd field in OPENINFO */
#if defined(_TMDOWN) || defined(_TM_NETWARE)
#define pathsep ";" /* separator for PATH */
#define pathsep ":" /* separator for PATH */
  appqspacename = strchr(qmconfig, pathsep);
 appqspacename[0] = '\e0'; /* NULL-terminate qmconfig */
 appgspacename++; /* bump past the NULL */
  /* Set the APPOSPACENAME and OMCONFIG keys */
 Fchq32(rqbuf, TA_APPQSPACENAME, 0, appqspacename, 0);
 Fchg32(rqbuf, TA_QMCONFIG, 0, qmconfig, 0);
  /* Get the LMID (assume no migration for this group) */
  rval = Fget32(rpbuf, TA_LMID, i, lmid, NULL);
  Fchg32(rqbuf, TA_LMID, 0, lmid, 0);
  /* Make the request */
  rval = tpcall(".TMIB", rqbuf, 0, rpbuf2, rplen2, flags);
}
```

The above technique does not find any queue space that has been created but does not yet have a corresponding GROUP entry in the application configuration. Such queue spaces must be retrieved

by knowing a priori the key fields (that is, TA_APPQSPACENAME, TA_QMCONFIG, and TA_LMID) for the queue space.

List Messages in an Application Queue

The following code retrieves all messages in the queue STRING in the queue space QSPACE1 in device /dev/q/dsk001 on logical machine SITE1.

```
/* Build the request */ Fchg32(rqbuf, TA_OPERATION, 0, "GET", 0);
Fchg32(rqbuf, TA_CLASS, 0, "T_APPQMSG", 0);
Fchg32(rqbuf, TA_APPQNAME, 0, "STRING", 0);
Fchg32(rqbuf, TA_APPQSPACENAME, 0, "QSPACE1", 0);
Fchg32(rqbuf, TA_QMCONFIG, 0, "/dev/q/dsk001", 0);
Fchg32(rqbuf, TA_LMID, 0, "SITE1", 0);
/* Make the request; see above */
```

List Transactions Involving a Queue Space

The following fragment retrieves all transactions involving (any queue in) the queue space OSPACE1.

```
/* Build the request */ Fchg32(rqbuf, TA_OPERATION, 0, "GET", 0);
Fchg32(rqbuf, TA_CLASS, 0, "T_APPQTRANS", 0);
Fchg32(rqbuf, TA_APPQSPACENAME, 0, "QSPACE1", 0);
Fchg32(rqbuf, TA_QMCONFIG, 0, "/dev/q/dsk001", 0);
Fchg32(rqbuf, TA_LMID, 0, "SITE1", 0);
/* Make the request; see above */
```

Files

```
${TUXDIR}/include/tpadm.h
${TUXDIR}/udataobj/tpadm
```

See Also

```
tpacall(3c), tpadmcall(3c), tpalloc(3c), tpcall(3c), tpdequeue(3c),
tpenqueue(3c), tpgetrply(3c), tprealloc(3c), Introduction to FML Functions,
Fadd, Fadd32(3fml), Fchg, Fchg32(3fml), Ffind, Ffind32(3fml), MIB(5),
TM MIB(5)
```

Setting Up an Oracle Tuxedo Application

Administering an Oracle Tuxedo Application at Run Time

Programming an Oracle Tuxedo ATMI Application Using C

Programming an Oracle Tuxedo ATMI Application Using FML

AUTHSVR(5)

Name

AUTHSVR—Server providing per-user authentication

Synopsis

```
AUTHSVR SRVGRP="identifier" SRVID=number other_parms CLOPT="-A"
```

Description

AUTHSVR is an Oracle Tuxedo provided server that offers the authentication service. This server may be used in a secure application to provide per-user authentication when clients join the application. This server accepts service requests containing TPINIT typed buffers for client processes requesting access to the application. It uses the data field of the TPINIT typed buffer as a user password and validates it against the configured password. If the request passes validation, an application key is returned with a successful return as the ticket to be used by the client.

The rcode parameter of tpreturn(3c) is used to set the application key. It is returned (in tpurcode) to the code that has called tpinit(3c) upon either successful validation or permission failure.

For additional information pertaining to AUTHSVR, see AUTHSVR Additional Information on page 55.

SECURITY USER_AUTH

If SECURITY is set to USER_AUTH, per-user authentication is enforced. The name of the authentication service can be configured for the application using the AUTHSVC parameter in the RESOURCES section of the UBBCONFIG file. For example, the following AUTHSVC parameter setting specifies the authentication service (AUTHSVC) advertised by AUTHSVR when SECURITY is set to USER_AUTH.

```
*RESOURCES
```

SECURITY USER_AUTH AUTHSVC AUTHSVC

If the AUTHSVC parameter is not specified, the authentication service defaults to AUTHSVC.

By default, the file tpusr in the directory referenced by the first pathname defined in the application's APPDIR variable is searched for password information; /etc/passwd is used if this

file does not exist (although this file cannot be used correctly on systems that have a shadow password file). The file can be overridden by specifying the filename using a "-f filename" option in the server command-line options (for example, CLOPT="-A -- -f /usr/tuxedo/users"). Note that automatic propagation of the user file from the master machine to other machines in the configuration is done only if \$APPDIR/tpusr is used.

The user file is searched for a matching username and client name. There are four types of entries in the user file. They are listed below in order of matching precedence when validating a user against the file.

- 1. Exact username/exact clientname
- 2. Wildcard username (*)/exact clientname
- 3. Exact username/wildcard clientname (*)
- 4. Wildcard username (*)/wildcard clientname (*)

An authentication request is authenticated against only the first matching password file entry. These semantics allow for a single user to have multiple entries (usually with different client names) and the username may be a wildcard. These semantics are allowed if the user file is maintained using tpaddusr(), tpdelusr(), and tpmodusr(). Note that use of these semantics is not compatible with the semantics for ACL and MANDATORY_ACL and will make migration to these security levels difficult. To get the restricted semantics for compatibility with ACL security, use the tpusradd(), tpusrdel(), and tpusrmod() programs to maintain the user file.

Note: To use tpusradd(), tpusrdel(), and tpusrmod(), SECURITY for the target application must be set to USER_AUTH, ACL, or MANDATORY_ACL. Otherwise, the system returns an error when you attempt to use these programs.

The reserved client name values tpsysadm (system administrator) and tpsysop (system operator) are treated specially by AUTHSVR (5) when processing authentication requests. These values are not allowed to match wildcard client names in the user file.

The application key that is returned by the AUTHSVR is the user identifier. This application key is passed to every service in the *appkey* element of the TPSVCINFO structure.

Note that a standard AUTHSVR is shipped as part of the system in \${TUXDIR}/bin/AUTHSVR and has the semantics as described above. Sample source code is provided in \${TUXDIR}/lib/AUTHSVR.c. The AUTHSVR can be replaced by an application authentication server that validates users and user data (which may not be a password) in an application-dependent fashion (for example, using Kerberos). If you plan to replace AUTHSVR, take special note of the warning later in this reference page. It is also up to the application to

determine what value is returned from the authentication service to be used for the application key (which is passed to each service).

The application keys that correspond to tpsysadm and tpsysop are 0x80000000 and 0xC0000000, respectively.

SECURITY ACL or MANDATORY ACL

If SECURITY is set to ACL or MANDATORY_ACL, per-user authentication is enforced, and access control lists are supported for access to services, application queues, and events. The name of the authentication service can be configured for the application using the AUTHSVC parameter in the RESOURCES section of the UBBCONFIG file. For example, the following AUTHSVC parameter setting specifies the authentication service (..AUTHSVC) advertised by AUTHSVR when SECURITY is set to ACL or MANDATORY_ACL.

```
*RESOURCES
SECURITY ACL
AUTHSVC ..AUTHSVC
```

If the AUTHSVC parameter is not specified, the authentication service defaults to ..AUTHSVC.

Note: AUTHSVR advertises the authentication service as AUTHSVC when SECURITY is set to USER_AUTH, and as ..AUTHSVC when SECURITY is set to ACL or MANDATORY_ACL. AUTHSVC and ..AUTHSVC point to the same authentication service.

The user file must be \$APPDIR/tpusr. It is automatically propagated from the master machine to other active machines in the configuration. One instance of the AUTHSVR must be run on the master machine. Additional copies can be run on other active machines in the configuration.

The user file is searched for a matching username and client name. The entry must match exactly on the username. The client name must either match exactly, or the client name value in the user file can be specified as the wildcard (*) which will match any client name. A single user can have only one entry in the user file and cannot be a wildcard. The user file can be maintained through the tpusradd(), tpusrdel(), and tpusrmod() programs, the graphical user interface, or the administrative interface.

The reserved client name values tpsysadm (system administrator) and tpsysop (system operator) are treated specially by AUTHSVR (5) when processing authentication requests. These values are not allowed to match wildcard client names in the user file.

The application key that is returned by the AUTHSVR is the user identifier in the low order 17 bits and the group identifier in the next 14 bits (the high order bit is reserved for administrative keys). The application keys that correspond to tpsysadm and tpsysop are 0x80000000 and

0xC0000000, respectively. This application key is passed to every service in the appkey element of the TPSVCINFO structure.

For SECURITY ACL or MANDATORY_ACL, you must use the standard AUTHSVR shipped as part of the system in \${TUXDIR}/bin/AUTHSVR.

AUTHSVR Additional Information

Usage

```
WARNING: $\{\text{TUXDIR}\/\)/AUTHSVR.c is not the source file used to generate $\{\text{TUXDIR}\/\)/bin/AUTHSVR (don't clobber this executable); if you provide your own AUTHSVR, it is recommended that you install it in $\{\text{APPDIR}\}.
```

Portability

AUTHSVR is supported as an Oracle Tuxedo-supplied server on non-Workstation platforms.

Examples

```
# Using USER_AUTH
*RESOURCES
SECURITY USER_AUTH
AUTHSVC AUTHSVC

*SERVERS
AUTHSVR SRVGRP="AUTH" CLOPT="-A -- -f /usr/tuxedo/users" \
    SRVID=100 RESTART=Y GRACE=0 MAXGEN=2
#
# Using ACLs
*RESOURCES
SECURITY ACL
AUTHSVC ..AUTHSVC

*SERVERS
AUTHSVR SRVGRP="AUTH" SRVID=100 RESTART=Y GRACE=0 MAXGEN=2
#
# Using a custom authentication service
*RESOURCES
```

```
SECURITY USER_AUTH
AUTHSVC KERBEROS

*SERVERS

KERBEROSSVR SRVGRP="AUTH1" SRVID=100 RESTART=Y GRACE=0 MAXGEN=2
```

See Also

```
tpaddusr(1), tpusradd(1), UBBCONFIG(5)
```

Setting Up an Oracle Tuxedo Application

Administering an Oracle Tuxedo Application at Run Time

Programming an Oracle Tuxedo ATMI Application Using C

Accesslog(5)

Name

Accesslog (5) — Monitors Tuxedo client validity

Description

Accesslog (5) assists with recording client login/logoff action with timestamp and location information. It creates an access log file and adds one line to the Tuxedo ULOG file. For more information, see Examples and ULOG File Entry.

Accesslog automatically creates a new file every 24-hour period to the access log file. It creates an access log output file using the following format:

\$protocol = enum_value
 NATIVE|TGIOP|/WS|IIOP|JOLT|SALT

- NATIVE: native TUXEDO & COBOL client.
- TGIOP: native CORBA client.
- /WS: workstation & .Net & WSCOBOL client.
- IIOP: iiop CORBA client
- JOLT: JOLT client
- SALT: SALT client

Examples

Listing 2 shows an example Accesslog file output.

Listing 2 Accessog File Output Example

```
112749.ubuntu!?proc.31212.3079091888.0: total client (2), logon: NATIVE cltname () success
112749.ubuntu!?proc.31212.3079091888.0: total client (2), logoff: NATIVE cltname () success
112749.ubuntu!WSH.31211.3078347248.0: total client (2), logon: /WS IP (//127.0.1.1:39224), cltname () success
112749.ubuntu!WSH.31211.3078347248.0: total client (2), logoff: /WS IP (//127.0.1.1:39224), cltname () success
```

ULOG File Entry

Tuxedo also automatically logs high-water client count to ULOG at each log entry header.

Notes: In the ULOG, Accesslog (5) output does not include system server, app server statistics.

highwater and currentclientcount may be empty if it was not printed by BBL.

It inserts a line to the ULOG output file using the following format:

```
hhmmss.uname!pname.pid.tid.ctx: mm-dd-yyyy: client high water ($highwater),
total client ($currentclientcount)
```

Listing 3 shows an example ULOG file with added Accesslog (5) line.

Listing 3 Line Added to ULOG File Examples

```
145622.ubuntu!tmloadcf.4568.3079399872.-2: 12-17-2008: client high water (0), total client (0)

/*Not Printed by BBL*/
145625.ubuntu!tmloadcf.4568.3079399872.-2: 12-17-2008: client high water (), total client ()
```

```
$highwater = numeric-value
    Total registered clients count ever
$currentclientcount = numeric-value
    Current registered client count
```

Environment Variables

The following environment variables should be set and exported:

```
ALOGPEX
```

```
ALOGPFX=string_value
```

If environment ALOGPFX is not specified, the default \$APPDIR/access is used. The date "mmddyy" (month, day, year) is appended to the log filename prefix. The access log filename length should less then 255 characters.

```
ALOGRTNSIZE=numeric_value
ALOGRTNSIZE=numeric_value
```

Specifies the access log file size. If the file size is larger that the set file size, an additional access log file is created. The default file size is 2GB.

After turning ALOGRINSIZE on or off, you must reboot Tuxedo.

compilation(5)

Name

compilation—Instructions for compilation of Oracle Tuxedo ATMI system application components.

Description

In order to compile application clients and servers, and subroutines that are link edited with the Oracle Tuxedo system, programmers need to know:

- Which header files to include, and the order in which to specify them
- Which environment variables to set and export
- Which utilities are used to compile the application modules

A programmer who has finished writing code modules and is ready to build an executable program must:

- Compile the source files
- Link edit the executables with the required libraries

The Oracle Tuxedo system provides two commands that perform both of these operations for client and server modules: buildclient() and buildserver(), respectively. If you run one of these commands to perform both operations, be sure to specify, on the command line, the libraries with which your files need to be link edited. (For details, see buildclient(1) or buildserver(1) in Oracle Tuxedo Command Reference.)

Link editing must be done by running buildclient or buildserver, but the system allows more flexibility about how compiling is done. If you prefer, you can use the compile command of your choice to compile your files, and then run buildclient or buildserver to perform the link editing.

This rest of this reference page specifies the header files and environment variables required for various types of programs.

Basic Oracle Tuxedo System

In terms of header file sequence, UNIX header files should always be included before any Oracle Tuxedo system header files. Commonly used UNIX header files are stdio.h and ctype.h.

Environment Variables

The following environment variables should be set and exported:

TUXDIR

Specifies the topmost directory in which the Oracle Tuxedo system software resides.

PATH

Should include \$TUXDIR/bin.

ULOGPFX

Prefix of the filename of the central event log; by default, the value of ULOGPFX is ULOG.

If	Then you must first set and export the following environment variables \hdots		
You want to run • buildclient(1) • buildserver(1)	 TUXDIR—always required for servers; also required for native clients CC—if you want to use a non-default compiler CFLAGS—if you want to specify flags to be passed to the compiler 		
A default or validation routine references FML fields	 FIELDTBLS—a comma-separated list of field table files FLDTBLDIR—a colon-separated list of directories to search for the FIELDTBLS 		
You want to execute a server	TUXCONFIG—full pathname of the binary configuration file (default is the current directory)		
 Security is turned on in your application You are going to supply input indirectly (that is, from a source other than standard input) for any of the following system-supplied clients: tmadmin(1), tmconfig or wtmconfig (see tmconfig, wtmconfig(1)), or ud or wud (see ud, wud(1)) 	APP_PW—application password USR_PW—user password		
You want to execute a Workstation client	 WSENVFILE—file containing environment variable settings WSDEVICE—network device to use for connection WSTYPE—workstation machine type 		

Note: More information about these variables can be found in Programming an Oracle Tuxedo ATMI Application Using C, *Programming an Oracle Tuxedo ATMI Application Using COBOL*, and *Setting Up an Oracle Tuxedo Application*.

After the system has been built with shared libraries and before you execute a client, you must set a variable that defines the location of the shared libraries.

On this platform	Set the following environment variable
All platforms except HP-UX and AIX	LD_LIBRARY_PATH=\$TUXDIR/lib
HP-UX	SHLIB_PATH=\$TUXDIR/lib
AIX	LIBPATH=\$TUXDIR/lib

Note: More information about options for servers can be found on the servopts (5) reference page.

FML Programs

In terms of header file sequence, C programs that call FML functions should include the following header files, in the following order:

```
#include <UNIX_header_files> (if needed by the application)
#include "fml.h"
```

Compilation of FML Programs

To compile a program that contains FML functions, execute:

```
cc pgm.c -I $TUXDIR/include -L $TUXDIR/lib -lfml -lengine -o pgm
```

where pgm is the name of the executable file.

If the -L option is not locally supported, use the following command, instead:

```
cc pgm.c -I $TUXDIR/include $TUXDIR/lib/libfml.a $TUXDIR/lib/libengine.a -o pqm
```

Note: The order in which the libraries are specified is significant. Use the order given above.

Compiling FML VIEWS

To use the FML view compiler, execute the following:

```
viewc view_file
```

Here view_file is a set of one or more files containing source view descriptions.

Note: viewc invokes the C compiler. The environment variable CC can be used to designate the compiler to use. The environment variable CFLAGS can be used to pass a set of parameters to the compiler.

Environment Variables for FML

The following environment variables should be set and exported when running an application that uses FML.

FIELDTBLS

A comma-separated list of field table files.

FLDTBLDIR

A colon-separated list of directories to search for the FIELDTBLS.

The following environment variables should be set and exported when executing viewc.

FIELDTBLS

A comma-separated list of field table files.

FLDTBLDIR

A colon-separated list of directories to search for the FIELDTBLS.

VIEWDIR

A directory containing viewfiles; the default is the current directory.

See Also

```
buildclient(1), buildserver(1), viewc, viewc32(1) cc(1), mc(1) in a UNIX system reference manual
```

DMADM(5)

Name

DMADM—Domains administrative server

Synopsis

```
DMADM SRVGRP = "identifier"
SRVID = "number"
REPLYQ = "N"
```

Description

The Domains administrative server (DMADM) is an Oracle Tuxedo system-supplied server that provides run-time access to the BDMCONFIG file.

DMADM is described in the SERVERS section of the UBBCONFIG file as a server running within a group, for example, DMADMGRP. There should be only one instance of the DMADM running in this group, and it must not have a reply queue (REPLYQ must be set to "N").

The following server parameters can also be specified for the DMADM server in the SERVERS section: SEQUENCE, ENVFILE, MAXGEN, GRACE, RESTART, ROPERM, and SYSTEM_ACCESS.

The BDMCONFIG environment variable should be set to the pathname of the file containing the binary version of the DMCONFIG file.

Portability

DMADM is supported as an Oracle Tuxedo system-supplied server on all supported server platforms.

Interoperability

DMADM must be installed on Oracle Tuxedo release 5.0 or later; other machines in the same domain with a release 5.0 gateway may be release 4.1 or later.

Examples

The following example illustrates the definition of the administrative server and a gateway group in the UBBCONFIG file. This example uses the GWTDOMAIN gateway process to provide connectivity with another Oracle Tuxedo domain.

```
#
*GROUPS
DMADMGRP LMID=mach1 GRPNO=1
```

```
gwgrp LMID=mach1 GRPNO=2
#
*SERVERS
DMADM SRVGRP="DMADMGRP" SRVID=1001 REPLYQ=N RESTART=Y GRACE=0
GWADM SRVGRP="gwgrp" SRVID=1002 REPLYQ=N RESTART=Y GRACE=0
GWTDOMAIN SRVGRP="gwgrp" SRVID=1003 RQADDR="gwgrp" REPLYQ=Y RESTART=Y MIN=1
MAX=1
```

See Also

```
dmadmin(1), tmboot(1), DMCONFIG(5), GWADM(5), servopts(5), UBBCONFIG(5)
```

Setting Up an Oracle Tuxedo Application

Administering an Oracle Tuxedo Application at Run Time

Using the Oracle Tuxedo TOP END Domain Gateway with ATMI Applications

DMCONFIG(5)

Name

DMCONFIG—Text version of a Domains configuration file

Description

A Domains configuration is a set of two or more *domains* (business applications) that can communicate and share services with the help of the Oracle Tuxedo Domains component. How multiple domains are connected and which services they make accessible to each other are defined in a Domains configuration file for each Oracle Tuxedo domain participating in the Domains configuration. The text version of a Domains configuration file is known as the DMCONFIG file, although the configuration file may have any name as long as the content of the file conforms to the format described on this reference page.

The DMCONFIG file is parsed and loaded into a binary version, called BDMCONFIG, by the dmloadef (1) utility. As with DMCONFIG, the BDMCONFIG file may be given any name; the actual name is the device or system filename specified in the BDMCONFIG environment variable. One BDMCONFIG file is required for each Tuxedo domain participating in a Domains configuration.

The DMCONFIG and BDMCONFIG files are analogous to the UBBCONFIG and TUXCONFIG files used to define an Oracle Tuxedo domain. For a description of the UBBCONFIG and TUXCONFIG files, see UBBCONFIG(5).

For additional information pertaining to the DMCONFIG file, including examples, see DMCONFIG(5) Additional Information on page 97. For a detailed description of the Oracle Tuxedo Domains component for both ATMI and CORBA environments, see *Using the Oracle Tuxedo Domains Component*.

Definitions

An Oracle Tuxedo domain is defined as the environment described in a single TUXCONFIG file. In Oracle Tuxedo terminology, a *domain* is the same as an *application*—a business application.

There is one *Domains administrative server* (DMADM) process running in each Oracle Tuxedo domain involved in a Domains configuration. The DMADM is the administrative server for all domain gateway groups running in a particular Oracle Tuxedo domain.

A *domain gateway group* consists of an Oracle Tuxedo system *gateway administrative server* (GWADM) process and an Oracle Tuxedo system domain gateway process.

An Oracle Tuxedo system *domain gateway* process provides communication services with a specific type of transaction processing (TP) domain; for example, the GWTDOMAIN process enables

Oracle Tuxedo applications to communicate with other Oracle Tuxedo applications. A domain gateway relays requests to another domain and receives replies.

A *local domain access point* is a user-specified logical name representing a set of services of the Oracle Tuxedo domain that is made available to other domains (remote domains). A local domain access point maps to a domain gateway group; both terms are used as synonyms.

A *remote domain access point* is a user-specified logical name representing a set services of a remote domain that is made available to the local domain. The remote domain may be another Oracle Tuxedo application or an application running on another TP system.

A *remote service* is a service provided by a remote domain that is made available to the local domain through a remote domain access point and a local domain access point.

A *local service* is a service of the local domain that is made available to remote domains through a local domain access point.

Configuration File Purpose

You use a DMCONFIG file to:

- Define the local domain access points through which application clients on a remote domain can access services on the local domain
- Define the local services available through each local domain access point
- Define the remote domain access points through which application clients on the local domain can access services on a remote domain
- Define the remote services available through each remote domain access point
- Map local domain access points and remote domain access points to specific domain gateway groups and network addresses

Configuration File Format

The DMCONFIG file is made up of the following specification sections:

- DM_LOCAL (also known as DM_LOCAL_DOMAINS)
- DM_REMOTE (also known as DM_REMOTE_DOMAINS)
- DM_EXPORT (also known as DM_LOCAL_SERVICES)
- DM IMPORT (also known as DM REMOTE SERVICES)
- DM_RESOURCES

- DM_ROUTING
- DM ACCESS CONTROL
- DM_TDOMAIN (section for domain gateways of type TDOMAIN)
- DM_dom, where dom may be any of the following sections for other domain gateway types: SNACRM, SNASTACKS, SNALINKS, OSITP, OSITPX.

Lines in a DMCONFIG file beginning with an asterisk (*) indicate the beginning of a specification section. Each such line contains the name of the section immediately following the *. The asterisk is required when specifying a section name. The DM_LOCAL section must precede the DM_REMOTE section.

This reference page describes how to configure a domain gateway of type TDOMAIN (the TDomain gateway), which is implemented by the GWTDOMAIN gateway process. For information about how to configure a SNAX, OSITP, or OSITPX domain gateway, see Oracle Tuxedo Mainframe Adapters documentation.

Parameters are generally specified by: KEYWORD = value; white space (space or tab character) is allowed on either side of the equal sign (=). This format sets KEYWORD to value. Valid keywords are described below within each section.

Lines beginning with the reserved word DEFAULT contain parameter specifications that apply to all lines that follow them in the section in which they appear. Default specifications can be used in all sections. They can appear more than once in the same section. The format for these lines is:

```
DEFAULT: [KEYWORD1 = value1 [KEYWORD2 = value2 [...]]]
```

The values set on this line remain in effect until reset by another DEFAULT line, or until the end of the section is reached. These values can also be overridden on non-DEFAULT lines by placing the optional parameter setting on the line. If on a non-DEFAULT line, the parameter setting is valid for that line only; lines that follow revert to the default setting. If DEFAULT appears on a line by itself, all previously set defaults are cleared and their values revert to the system defaults.

If a value is *numeric*, standard C notation is used to denote the base, that is, 0x prefix for base 16 (hexadecimal), 0 prefix for base 8 (octal), and no prefix for base 10 (decimal). The range of values acceptable for a numeric parameter are given under the description of that parameter.

If a value is an *identifier* (a string value already known to the Oracle Tuxedo Domains component such as TDOMAIN for the TYPE parameter), standard C rules are typically used. A standard C *identifier* starts with an alphabetic character or underscore and contains only alphanumeric characters or underscores. The maximum allowable length of an identifier is 30 bytes (not including the terminating NULL).

There is no need to enclose an identifier in double quotes. A value that is neither an integer number nor an identifier must be enclosed in double quotes.

Input fields are separated by at least one space (or tab) character.

"#" introduces a comment. A newline ends a comment.

Blank lines and comments are ignored.

Comments can be freely attached to the end of any line.

Lines are continued by placing at least one tab after the newline. Comments cannot be continued.

Domains Terminology Improvements

For Oracle Tuxedo release 7.1 or later, the Domains MIB uses improved class and attribute terminology to describe the interaction between local and remote domains. The improved terminology has been applied to the DMCONFIG(5) reference page, section names, parameter names, and error messages, and to the DM_MIB(5) reference page, classes, and error messages.

For backwards compatibility, aliases are provided between the DMCONFIG terminology used prior to Oracle Tuxedo 7.1 and the improved Domains MIB terminology. For Oracle Tuxedo release 7.1 or later, both versions of DMCONFIG terminology are accepted. The following table shows the mapping of the previous and improved terminology for the DMCONFIG file.

Previous Terminology		Improved Terminology	
Section Name	Parameter Name	Section Name	Parameter Name
DM_LOCAL_DOMAINS		DM_LOCAL	
DM_REMOTE_DOMAINS		DM_REMOTE	
	DOMAINID		ACCESSPOINTID
	MAXRDOM		MAXACCESSPOINT
	MAXRDTRAN		MAXRAPTRAN
DM_LOCAL_SERVICES		DM_EXPORT	
DM_REMOTE_SERVICES		DM_IMPORT	
	LDOM		LACCESSPOINT
	RDOM		RACCESSPOINT

For Oracle Tuxedo release 7.1 or later, the dmunloadcf command generates by default a DMCONFIG file that uses the improved domains terminology. Use the -c option to print a DMCONFIG file that uses the previous domains terminology. For example:

prompt> dmunloadcf -c > dmconfig_prev

DM LOCAL Section

This section, also known as the DM_LOCAL_DOMAINS section, defines one or more local domain access point identifiers and their associated gateway groups. The section must have a local domain access point entry for each active gateway group defined in the UBBCONFIG file. Each entry specifies the parameters required for the domain gateway process running in that group.

Entries within the DM_LOCAL section have the following form:

LocalAccessPoint required_parameters [optional_parameters]

where LocalAccessPoint is the local domain access point identifier (logical name) that you choose to represent a particular gateway group defined in the UBBCONFIG file.

LocalAccessPoint must be unique across the local and remote domains involved in a Domains configuration. As you will see in the description of the DM_EXPORT section, you use the local domain access point to associate local services with the gateway group. The local services available through the local domain access point will be available to clients in one or more remote domains.

Required parameters for the DM LOCAL section

GWGRP = identifier

Specifies the name of the domain gateway group (the name provided in the GROUPS section of the TUXCONFIG file) representing this local domain access point. There is a one-to-one relationship between a local domain access point and a domain gateway group.

TYPE = identifier

Specifies the type of domain gateway associated with this local domain access point. TYPE can be set to one of the following values: TDOMAIN, SNAX, OSITP, or OSITPX.

The TDOMAIN value indicates that this local domain access point is associated with a GWTDOMAIN gateway instance and therefore can communicate with another Oracle Tuxedo application.

The SNAX value indicates that this local domain access point is associated with a GWSNAX gateway instance and therefore can communicate with another TP domain via the SNA protocol.

The OSITP or OSITPX value indicates that this local domain access point is associated with a GWOSITP gateway instance and therefore can communicate with another TP domain via the OSI TP protocol. The OSITP value indicates the use of the OSI TP 1.3 protocol, and the OSITPX value indicates the use of the OSI TP 4.0 or later protocol. The OSITPX value is supported only by Oracle Tuxedo 8.0 or later software.

Domain types must be defined in the DMTYPE file: %TUXDIR%\udataobj\DMTYPE for Windows or \$TUXDIR/udataobj/DMTYPE for UNIX.

ACCESSPOINTID (also known as DOMAINID) = string[1..30]

Used to identify the domain gateway group associated with this local domain access point for purposes of security when setting up connections to remote domains. Accesspointing must be unique across all local and remote domain access points.

The value of string can be a sequence of characters (for example, "BA.CENTRAL01"), or a sequence of hexadecimal digits preceded by 0x (for example,

"0x0002FF98C0000B9D6"). ACCESSPOINTID must be 30 bytes or fewer in length. If the value is a string, it must be 30 characters or fewer (counting the trailing NULL).

Optional parameters for the DM LOCAL section

The following optional parameters for the DM_LOCAL section describe resources and limits used in the operation of domain gateways:

AUDITLOG = string[1..256] (up to 78 bytes for Oracle Tuxedo 8.0 or earlier)

Specifies the name of the audit log file for this local domain access point. The audit log feature is activated from the dmadmin(1) command and records all the operations for this local domain access point. If the audit log feature is active and this parameter is not specified, the file DMmmddyy.LOG (where mm=month, dd=day, and yy=year) is created in the directory specified by the \$APPDIR environment variable or the APPDIR parameter of the MACHINES section of the TUXCONFIG file.

BLOCKTIME = numeric

Specifies the maximum wait time allowed for a blocking call for this local domain access point. The value is a multiplier of the SCANUNIT parameters specified in the RESOURCES section of the TUXCONFIG file. The value SCANUNIT * BLOCKTIME must be greater than or equal to SCANUNIT and less than 32,768 seconds. If this parameter is not specified, the default is set to the value of the BLOCKTIME parameter specified in the RESOURCES section of the TUXCONFIG file. A blocking timeout condition implies that the affected service request has failed.

Be aware that *interdomain* transactions generate blocking timeout conditions when transaction duration exceeds BLOCKTIME. That is, for an interdomain transaction, if the

BLOCKTIME value is less than (a) the TRANTIME timeout value specified in the SERVICES section of the TUXCONFIG file or (b) the timeout value passed in a tpbegin() call to start the transaction, the timeout for the transaction is reduced to the BLOCKTIME value. In contrast, for *intradomain* transactions (that is, transactions handled within a single Oracle Tuxedo domain), the BLOCKTIME value specified in the RESOURCES section of the TUXCONFIG file has *no* effect on the timeout of an intradomain transaction.

CONNECTION_POLICY = {ON_DEMAND | ON_STARTUP | INCOMING_ONLY |
PERSISTENT DISCONNECT}

Specifies the conditions under which the domain gateway associated with this local domain access point tries to establish connections to remote domains. Supported values are ON_DEMAND, ON_STARTUP, INCOMING_ONLY, or PERSISTENT_DISCONNECT. This parameter applies only to domain gateways of type TDOMAIN.

A connection policy of ON_DEMAND means that a domain gateway attempts to establish a connection with a remote domain only when requested by either a client request to a remote service or a dmadmin(1) connect command. The default for CONNECTION_POLICY is ON_DEMAND. Connection retry processing is not allowed when the connection policy is ON_DEMAND.

A connection policy of ON_STARTUP means that a domain gateway attempts to establish a connection with its remote domains at gateway server initialization time. If CONNECTION_POLICY is set to ON_STARTUP, the remote services for a particular remote domain (that is, services advertised by the domain gateway) are advertised only if a connection is successfully established to the remote domain. Thus, if there is no active connection to the remote domain, the remote services are suspended. By default, this connection policy retries failed connections every 60 seconds, but you can specify a different value for this interval using the RETRY_INTERVAL parameter. Also, see the MAXRETRY parameter.

A connection policy of INCOMING_ONLY means that a domain gateway does not attempt an initial connection upon startup and that remote services are initially suspended. The domain gateway is available for incoming connections from remote domains, and remote services are advertised when the domain gateway receives an incoming connection or an administrative connection (using the <code>dmadmin(1)</code> connect command) is made. Connection retry processing is not allowed when the connection policy is <code>INCOMING_ONLY</code>.

A PERSISTENT_DISCONNECT connection policy means that the local domain rejects connections from other domains. The domain gateway does not attempt to connect to the remote domain as well. Related remote service is suspended accordingly. The local domain is isolated until it is manually changed to another connection policy.

Note: For domain gateways of type TDOMAIN running Oracle Tuxedo 8.1 or later software, CONNECTION_POLICY can be specified on a per remote domain basis in the DM_TDOMAIN section.

MAXRETRY = {numeric | MAXLONG}

Specifies the number of times that the domain gateway associated with this local domain access point tries to establish connections to remote domains. This parameter applies only to domain gateways of type TDOMAIN and is valid only when the CONNECTION_POLICY parameter for this local domain access point is set to ON_STARTUP. For other connection policies, automatic retries are disabled.

The minimum value for MAXRETRY is 0, and the maximum value is MAXLONG (2147483647). MAXLONG, the default, indicates that retry processing will be repeated indefinitely, or until a connection is established. Setting MAXRETRY=0 turns off the automatic retry mechanism.

RETRY INTERVAL = numeric

Specifies the number of seconds that the domain gateway associated with this local domain access point waits between automatic attempts to establish a connection to remote domains. This parameter applies only to domain gateways of type TDOMAIN and is valid only when the CONNECTION_POLICY parameter for this local domain access point is set to ON_STARTUP. For other connection policies, automatic retries are disabled.

The minimum value for RETRY_INTERVAL is 0, and the maximum value is 2147483647. The default is 60. If MAXRETRY is set to 0, setting RETRY_INTERVAL is not allowed.

```
CONNECTION_PRINCIPAL_NAME = string[0..511]
```

Specifies the connection principal name identifier, which is the principal name for verifying the identity of the domain gateway associated with this local domain access point when establishing a connection to a remote domain. This parameter applies only to domain gateways of type TDOMAIN running Oracle Tuxedo 7.1 or later software.

The CONNECTION_PRINCIPAL_NAME parameter may contain a maximum of 511 characters (excluding the terminating NULL character). If this parameter is not specified, the connection principal name defaults to the ACCESSPOINTID string for this local domain access point.

For default authentication plug-ins, if a value is assigned to the CONNECTION_PRINCIPAL_NAME parameter for this local domain access point, it must be the same as the value assigned to the ACCESSPOINTID parameter for this local domain access point. If these values do not match, the local TDomain gateway process will *not*

boot, and the system will generate the following userlog(3c) message: ERROR: Unable to acquire credentials.

DMTLOGDEV = string[1..256] (up to 78 bytes for Oracle Tuxedo 8.0 or earlier)

Specifies the Oracle Tuxedo filesystem that contains the Domains transaction log (TLOG) for this local domain access point. The TLOG is stored as an Oracle Tuxedo system VTOC table on the device. If this parameter is not specified, the domain gateway group associated with this local domain access point is not allowed to process requests in transaction mode. Multiple local domain access points for the same machine can share the same Oracle Tuxedo filesystem, but each local domain access point must have its own log (a table in the DMTLOGDEV) named as specified by the DMTLOGNAME parameter.

DMTLOGNAME = string[1..30]

Specifies the name of the TLOG for this local domain access point. This name must be unique when the same Oracle Tuxedo filesystem (as specified in DMTLOGDEV) is used for several local domain access points. If this parameter is not specified, the default is the string DMTLOG. The name must be 30 characters or less.

DYNAMIC RAP=value

Specifies whether Dynamic Remote Access Point is allowed or not. DYNAMIC_RAP has two valid values: YES, NO.

A YES value indicates Dynamic Remote Access Point is allowed. When this feature is enabled and all the remote access points that are capable of requesting dynamic registration, they do not need to be configured in the /Domain configuration.

Note: Be aware that the system is less secure when this feature is enabled. Currently, only the Oracle Tuxedo JCA Adapter can initiate dynamic registration requests. For more information, Oracle Tuxedo JCA Adapter documentation.

A NO value indicates Dynamic Remote Access Point is not allowed. This is the default behavior.

DMTLOGSIZE = numeric

Specifies the numeric size, in pages, of the TLOG for this local domain access point. It must be greater than 0 and less than the amount of available space on the Oracle Tuxedo filesystem. If this parameter is not specified, the default is 100 pages.

MAXRAPTRAN (also known as MAXRDTRAN) = numeric

Specifies the maximum number of domains that can be involved in a transaction for this local domain access point. It must be greater than 0 and less than 32,768. If this parameter is not specified, the default is 16.

MAXTRAN = numeric

Specifies the maximum number of simultaneous global transactions allowed for this local domain access point. It must be greater than or equal to 0 and less than or equal to the MAXGTT parameter specified in the RESOURCES section of the TUXCONFIG file. If MAXTRAN is not specified, the default is the value of MAXGTT.

```
MTYPE = string[1..15]
```

Used for grouping domains so that encoding/decoding of messages can be bypassed between the machine associated with this local domain access point and the machines associated with the remote domain access points. This parameter applies only to domain gateways of type TDOMAIN.

If MTYPE is not specified, the default is to turn encoding/decoding on. If the value set for the MTYPE field is the same in both the DM_LOCAL and the DM_REMOTE section of a DMCONFIG file, data encoding/decoding is bypassed. The value set for MTYPE can be any string value up to 15 characters in length. It is used only for comparison.

```
SECURITY = {NONE | APP_PW | DM_PW}
```

Specifies the type of application security to be enforced for this local domain access point. The SECURITY parameter currently has three valid values for domain gateways of type TDOMAIN: NONE, APP_PW, or DM_PW. The value NONE (the default) indicates that no security is used. The value APP_PW indicates that the application password security is to be enforced when a connection is established from a remote domain; the application password is defined in the TUXCONFIG file. The value DM_PW indicates that Domains password security is to be enforced when a connection is established from a remote domain; Domains passwords are defined through the dmadmin (1) command.

The SECURITY parameter does not apply to domain gateways of type OSITP. For gateways of type OSITPX, the values NONE or DM_PW can be used. For gateways of type SNAX, the values NONE or DM_USER_PW can be used.

Non-TDomain parameters for the DM_LOCAL section

The following DM_LOCAL section parameters do not apply to domain gateways of type TDOMAIN but are included here for completeness:

- BLOB_SHM_SIZE = numeric applicable to domain gateways of type SNAX
- MAXACCESSPOINT (also known as MAXRDOM) = numeric applicable to domain gateways of type OSITP
- MAXDATALEN = numeric applicable to domain gateways of type OSITP

For detailed descriptions of SNAX and OSITP parameters, see Oracle Tuxedo Mainframe Adapters documentation.

DM_REMOTE Section

This section, also known as the DM_REMOTE_DOMAINS section, defines one or more remote domain access point identifiers and their characteristics.

Entries within the DM_REMOTE section have the following form:

```
RemoteAccessPoint required_parameters [optional_parameters]
```

where <code>RemoteAccessPoint</code> is a remote domain access point identifier (logical name) that you choose to identify each remote domain known to the local Oracle Tuxedo application.

<code>RemoteAccessPoint</code> must be unique across the local and remote domains involved in a Domains configuration. As you will see in the description of the <code>DM_IMPORT</code> section, you use a remote domain access point to associate remote services with a particular remote domain. The remote services available through the remote domain access point will be available to clients in the local domain through a remote domain access point and a local domain access point.

Required parameters for the DM_REMOTE section

TYPE = identifier

Specifies the type of local domain gateway needed to communicate with the remote domain associated with this remote domain access point. TYPE can be set to one of the following values: TDOMAIN, SNAX, OSITP, or OSITPX.

The TDOMAIN value indicates that a local instance of the GWTDOMAIN process will communicate with a remote Oracle Tuxedo application.

The SNAX value indicates that a local instance of the GWSNAX process will communicate with a remote TP domain via the SNA protocol.

The OSITP value indicates that a local instance of the GWOSITP process will communicate with a remote TP domain via the OSI TP 1.3 protocol.

The OSITPX value indicates that a local instance of the GWOSITP process will communicate with a remote TP domain via the OSI TP 4.0 or later protocol. The OSITPX value is supported only by Oracle Tuxedo 8.0 or later software.

```
ACCESSPOINTID (also known as DOMAINID) = string[1..30]
```

Used to identify the remote domain associated with this remote domain access point for purposes of security when setting up a connection to the remote domain. For a local

domain gateway of type TDOMAIN, this value may also be used by the TDomain gateway (local instance of the GWTDOMAIN process) as the user ID for incoming requests from this remote domain access point connection. ACCESSPOINTID must be unique across local and remote domain access points.

ACCESSPOINTID must be 30 bytes or fewer in length. If the value is a string, it must be 30 characters or fewer (counting the trailing NULL). The value of string can be a sequence of characters or a sequence of hexadecimal digits preceded by 0x.

Optional parameters for the DM_REMOTE section

The following optional parameters for the DM_REMOTE section describe resources and limits used in the operation of the local domain gateways:

```
ACL_POLICY = {LOCAL | GLOBAL}
```

Specifies the access control list (ACL) policy for this remote domain access point. This parameter applies only to domain gateways of type TDOMAIN running Oracle Tuxedo 7.1 or later software and domain gateways of type OSITPX running Oracle Tuxedo 8.0 or later software.

LOCAL means that the local domain *replaces* the credential (identity) of any service request received from the remote domain *with* the principal name specified in the LOCAL_PRINCIPAL_NAME parameter for this remote domain access point. GLOBAL means that the local domain does not replace the credential received with a remote service request; if no credential is received with a remote service request, the local domain forwards the service request to the local service *as is* (which usually fails). If this parameter is not specified, the default is LOCAL.

Note that the ACL_POLICY parameter controls whether or not the local domain replaces the credential of a service request received from a remote domain with the principal name specified in the LOCAL_PRINCIPAL_NAME parameter. The CREDENTIAL_POLICY parameter is related to this parameter and controls whether or not the local domain removes the credential from a local service request before sending the request to a remote domain.

```
LOCAL_PRINCIPAL_NAME = string[0..511]
```

The local principal name identifier (credential) assigned by the local domain to service requests received from the remote domain when the ACL_POLICY parameter for this remote domain access point is set (or defaulted) to LOCAL. This parameter applies only to domain gateways of type TDOMAIN running Oracle Tuxedo 7.1 or later software and domain gateways of type OSITPX running Oracle Tuxedo 8.0 or later software.

The LOCAL_PRINCIPAL_NAME parameter may contain a maximum of 511 characters (excluding the terminating NULL character). If this parameter is not specified, the local principal name defaults to the ACCESSPOINTID string for this remote domain access point.

CONNECTION_PRINCIPAL_NAME = string[0..511]

Specifies the connection principal name identifier, which is the principal name for verifying the identity of this remote domain access point when establishing a connection to the local domain. This parameter applies only to domain gateways of type TDOMAIN running Oracle Tuxedo 7.1 or later software.

The CONNECTION_PRINCIPAL_NAME parameter may contain a maximum of 511 characters (excluding the terminating NULL character). If this parameter is not specified, the connection principal name defaults to the ACCESSPOINTID string for this remote domain access point.

For default authentication plug-ins, if a value is assigned to the CONNECTION_PRINCIPAL_NAME parameter for this remote domain access point, it must be the same as the value assigned to the ACCESSPOINTID parameter for this remote domain access point. If these values do not match, any attempt to set up a connection between the local TDomain gateway and the remote TDomain gateway will fail, and the system will generate the following userlog(3c) message: ERROR: Unable to initialize administration key for domain domain_name.

CREDENTIAL_POLICY = {LOCAL | GLOBAL}

Specifies the credential policy for this remote domain access point. This parameter applies only to domain gateways of type TDOMAIN running Oracle Tuxedo 8.0 or later software.

LOCAL means that the local domain removes the credential (identity) from a local service request destined for this remote domain access point. GLOBAL means that the local domain does not remove the credential from a local service request destined for this remote domain access point. If this parameter is not specified, the default is LOCAL.

Note that the CREDENTIAL_POLICY parameter controls whether or not the local domain removes the credential from a local service request before sending the request to a remote domain. The ACL_POLICY parameter is related to this parameter and controls whether or not the local domain replaces the credential of a service request received from a remote domain with the principal name specified in the LOCAL_PRINCIPAL_NAME parameter.

MTYPE = string[1..15]

Used for grouping domains so that encoding/decoding of messages can be bypassed between the machine associated with this remote domain access point and the machine associated with the local domain access point. This parameter applies only to domain gateways of type TDOMAIN.

If MTYPE is not specified, the default is to turn encoding/decoding on. If the value set for the MTYPE field is the same in both the DM_LOCAL and the DM_REMOTE section of a DMCONFIG file, data encoding/decoding is bypassed. The value set for MTYPE can be any string value up to 15 characters. It is used only for comparison.

PRIORITY_TYPE = {LOCAL_RELATIVE | LOCAL_ABSOLUTE | GLOBAL}

INPRIORITY = numeric

Together, the PRIORITY_TYPE and INPRIORITY parameters specify the message priority handling for this remote domain access point. These parameters are supported by Oracle Tuxedo 8.0 or later software.

For the PRIORITY_TYPE parameter, the LOCAL_RELATIVE and LOCAL_ABSOLUTE values are valid for all remote domain types; the GLOBAL value is valid only for remote domains of type TDOMAIN. If not set, the PRIORITY_TYPE parameter defaults to LOCAL_RELATIVE.

PRIORITY_TYPE=LOCAL_RELATIVE means that the priority associated with a request from this remote domain access point (for example, via the tpsprio call) is not used by the local domain. Instead, the priority of incoming requests from this remote domain access point is set relative to the INPRIORITY value; this value may be greater than or equal to -99 (lowest priority) and less than or equal to 99 (highest priority), with 0 being the default. The setting of INPRIORITY increments or decrements a service's default priority as follows: up to a maximum of 100 or down to a minimum of 1, depending on its sign, where 100 is the highest priority. For requests to the remote domain access point, the priority associated with a request will accompany the request to the remote domain access point.

PRIORITY_TYPE=LOCAL_ABSOLUTE means that the priority associated with a request from this remote domain access point is not used by the local domain. Instead, the priority of incoming requests from this remote domain access point is set relative to the INPRIORITY value; this value may be greater than or equal to 1 (lowest priority) and less than or equal to 100 (highest priority), with 50 being the default. The setting of INPRIORITY increments or decrements a service's default priority as follows: up to a maximum of 100 or down to a minimum of 1, depending on its sign, where 100 is the highest priority. For requests to the remote domain access point, the priority associated with a request will accompany the request to the remote domain access point.

PRIORITY_TYPE=GLOBAL means that the priority associated with a request from this remote domain access point is adjusted by the local domain. The priority of incoming requests from this remote domain access point is adjusted relative to the INPRIORITY value; this value may be greater than or equal to -99 (lowest priority) and less than or equal to 99 (highest priority), with 0 being the default. If INPRIORITY is set, the priority accompanying the incoming request is added to the INPRIORITY value to create an

absolute priority setting for the incoming request. If INPRIORITY is not set or is set to 0, the priority accompanying the incoming request is used *as is* by the local domain. For requests to the remote domain access point, the priority associated with a request will accompany the request to the remote domain access point.

Non-TDomain parameters for the DM REMOTE section

The following DM_REMOTE section parameter does not apply to domain gateways of type TDOMAIN but is included here for completeness:

```
CODEPAGE = string — applicable to domain gateways of type SNAX and OSITPX
```

For detailed descriptions of SNAX and OSITPX parameters, see Oracle Tuxedo Mainframe Adapters documentation.

DM EXPORT Section

This section, also known as the DM_LOCAL_SERVICES section, provides information on the services exported by each individual local domain access point.

For each individual local domain, if this section is absent, or is present but there is no local service exported from the local domain, the local domain access point accepts remote requests for all services advertised by the local Oracle Tuxedo application. If this section is specified, it should be used to restrict the set of local services that can be requested from a remote domain.

A *local service* is a service made available to one or more remote domains through a local domain access point.

Entries within the DM_EXPORT section have the following form:

```
service [optional_parameters]
```

where *service* is the identifier name of a particular local service; it must be 127 characters or fewer in length. This name is advertised by one or more servers running within the local Oracle Tuxedo application.

A local service made available to one or more remote domains inherits many of its properties from the SERVICES section of the TUXCONFIG file, or their defaults. Some of the properties that may be inherited are LOAD, PRIO, AUTOTRAN, ROUTING, BUFTYPE, and TRANTIME.

Optional parameters for the DM_EXPORT section

LACCESSPOINT (also known as LDOM) = identifier

Specifies the name of the local domain access point exporting this service. If this parameter is not specified, all local domain access points defined in the DM_LOCAL section accept remote requests to this local service.

ACL = identifier

Specifies the name of the access control list (ACL) to be used by the local domain access point to restrict requests made to this local service by remote domains. The name of the ACL is defined in the DM_ACCESS_CONTROL section.

$CONV = \{Y \mid N\}$

Specifies whether (Y) or not (N) this local service is a conversational service. The default is N.

RNAME = string[1..127]

Specifies an alternative identity, or "alias," for the name of this local service to the remote domains. This name will be used by the remote domains to request this service. If this parameter is not specified, the actual name of this local service name—the <code>service</code> identifier—is the name used by the remote domains to request this service.

Non-TDomain parameters for the DM_EXPORT section

The following DM_EXPORT section parameters do not apply to domain gateways of type TDOMAIN but are included here for completeness.

- INBUFTYPE = string applicable to domain gateways of type SNAX, OSITP, and OSITPX
- OUTBUFTYPE = string applicable to domain gateways of type SNAX, OSITP, and OSITPX
- COUPLING = {TIGHT | LOOSE} applicable to domain gateways of type OSITPX
- INRECTYPE = string applicable to domain gateways of type OSITPX
- OUTRECTYPE = string applicable to domain gateways of type OSITPX

For detailed descriptions of SNAX, OSITP, and OSITPX parameters, see Oracle Tuxedo Mainframe Adapters documentation.

DM IMPORT Section

This section, also known as the DM_REMOTE_SERVICES section, provides information on services imported and available to the local domain through remote domain access points defined in the DM_REMOTE section. If the DM_IMPORT section is absent, or is present but empty, no remote services are available to the local domain.

A *remote service* is a service made available to the local domain through a remote domain access point and a local domain access point.

Entries within the DM IMPORT section have the following form:

```
service [optional_parameters]
```

where *service* is the identifier name advertised by the local Oracle Tuxedo application for a particular remote service; it must be 127 characters or fewer in length. A remote service may be imported from one or more remote domains.

A remote Oracle Tuxedo service made available to the local domain inherits many of its properties from the SERVICES section of the remote TUXCONFIG file, or their defaults. Some of the properties that may be inherited are LOAD, PRIO, AUTOTRAN, ROUTING, BUFTYPE, and TRANTIME.

Optional parameters for the DM_IMPORT section

RACCESSPOINT (also known as RDOM) =

identifier1[, identifier2][, identifier3][, identifier4]...[, indentifier 10]
Specifies the remote domain access point through which this service is imported. If a remote domain access point is specified for this service and a local domain access point is specified (using the LACCESSPOINT parameter) for this service, only the named local domain access point is allowed to send local requests to this remote service through the named remote domain access point.

If a remote domain access point is specified for this service but no local domain access point is specified, any local domain access point defined in the DM_LOCAL section having the same gateway type (TDOMAIN, ...) as the remote domain access point is allowed to send local requests to this remote service through the named remote domain access point.

If no remote domain access point is specified for this service and no local domain access point is specified, any local domain access point defined in the DM_LOCAL section may send requests to this service through any remote domain access point defined in the DM_REMOTE section.

If you want to configure alternate remote domain access points with the <code>identifier2</code>, <code>identifier3</code>, <code>identifier4</code> arguments, you must specify <code>ON_STARTUP</code> as the value of the <code>CONNECTION_POLICY</code> parameter in the <code>DM_LOCAL</code> section. (<code>CONNECTION_POLICY</code> may also be specified in the <code>DM_TDOMAIN</code> section for an Oracle Tuxedo 8.1 or later application.) If <code>identifier2</code> is configured, it is used for failover: When the remote domain associated with <code>identifier1</code> is unavailable, the remote domain associated with <code>identifier3</code> is used. Similarly, if <code>identifier3</code> <code>ND</code> <code>identifier4</code> are configured, they are used for failover: When the remote domains associated with <code>identifier1</code>, <code>identifier2</code> and <code>identifier3</code> are unavailable, the remote domain associated with <code>identifier4</code> is used.

LACCESSPOINT (also known as LDOM) = identifier

Specifies the name of a local domain access point that is allowed to send requests to this remote service. The gateway group associated with this local domain access point advertises the name—the <code>service</code> identifier—of the remote service in the Oracle Tuxedo system bulletin board.

BLOCKTIME numeric_value

Specifies the nontransactional client blocking time value, in seconds, per service indicating the minimum amount of time a blocking API call will delay before timing out for a particular service. The blocktime value is controlled by the local domain.

This parameter lets the client know that (after a specified time in seconds), no reply has been received by the server while the service request is still processing.

numeric_value can be between 0 and 32,767 inclusive. If not specified, the default is 0 which indicates that the system-wide BLOCKTIME value specified in the UBBCONFIG RESOURCES section is used for the service.

$CONV = \{Y \mid N\}$

Specifies whether (Y) or not (N) this remote service is a conversational service. The default is N.

LOAD = numeric

Specifies the service load for this remote service. The value must be greater than or equal to 1 and less than or equal to 32767. The default is 50. Interface loads are used for load balancing purposes, that is, queues with higher enqueued workloads are less likely to be chosen for a new request.

RNAME = string[1..127]

Specifies an alternative identity, or "alias," for the name of this remote service to the local domain. This name will be used by the local domain to request this service. If this

parameter is not specified, the actual name of this remote service name—the *service* identifier—is the name used by the local domain to request this service.

ROUTING = identifier

Specifies the name of the routing criteria table used for data-dependent routing for this remote service. When more than one remote domain access point offers the same service, a local domain access point can perform data-dependent routing if this optional parameter is specified. If this parameter is not specified, data-dependent routing is not used for this service.

The identifier is a ROUTING_CRITERIA_NAME defined in the DM_ROUTING section. The value of identifier must be 127 characters or less in length. If multiple entries for the same service name are included with different remote domain access points (specified using the RACCESSPOINT parameter), the value of the ROUTING parameter should be the same for all of these entries.

Non-TDomain parameters for the DM_IMPORT section

The following DM_IMPORT section parameters do not apply to domain gateways of type TDOMAIN but are included here for completeness:

- INBUFTYPE = string applicable to domain gateways of type SNAX, OSITP, and OSITPX
- OUTBUFTYPE = string applicable to domain gateways of type SNAX, OSITP, and OSITPX
- AUTOPREPARE = {Y | N} applicable to domain gateways of type OSITPX
- INRECTYPE = string applicable to domain gateways of type OSITPX
- OUTRECTYPE = string applicable to domain gateways of type OSITPX
- TPSUT_TYPE = {INTEGER | PRINTABLESTRING} applicable to domain gateways of type OSITPX
- REM_TPSUT = string applicable to domain gateways of type OSITPX

For detailed descriptions of SNAX, OSITP, and OSITPX parameters, see Oracle Tuxedo Mainframe Adapters documentation.

DM_RESOURCES

This optional section is used for defining global Domains configuration information, specifically a user-supplied configuration version string. This field is not checked by the software.

The only parameter for the DM_RESOURCES section is:

```
VERSION = string
```

where string is a field in which users can enter a version number for the current DMCONFIG file.

DM_ROUTING Section

This section provides information for data-dependent routing of local service requests using FML, FML32, VIEW, VIEW32, X_C_TYPE, X_COMMON, or XML typed buffers to one of several remote domains offering the same service.

Entries within the DM_ROUTING section have the following form:

```
ROUTING_CRITERIA_NAME required_parameters
```

where ROUTING_CRITERIA_NAME is the identifier name assigned to the ROUTING parameter for the particular service entry in the DM_IMPORT section. ROUTING_CRITERIA_NAME must be 127 characters or less in length.

Required parameters for the DM ROUTING section

```
FIELD = identifier
```

Specifies the name of the routing field. It must be 254 characters or less. It is assumed that the value of <code>identifier</code> is one of the following: a field name that is identified in an FML field table (for FML and FML32 buffers); an XML element or element attribute (for XML buffers); or an FML view table (for VIEW, X_C_TYPE, or X_COMMON buffers). Two environment variables, <code>FLDTBLDIR</code> and <code>FIELDTBLS</code> or <code>FLDTBLDIR32</code> and <code>FIELDTBLS32</code>, are used to locate FML field tables. Similarly, two environment variables, <code>VIEWDIR32</code> and <code>VIEWFILES</code> or <code>VIEWDIR32</code> and <code>VIEWFILES32</code>, are used to locate FML view tables. If a field in an FML or <code>FML32</code> buffer is used for routing, the value of that field must be a number less than or equal to 8191.

An XML element content encoded in UTF-8 can be used for routing. When used for routing, the element content cannot contain character references, entity references, or CDATA sections. An XML element attribute encoded in UTF-8 can also be used for routing if the element to which the attribute belongs is defined.

When XML documents are being routed on the basis of element content or element attribute, the FIELD parameter must be defined with the following syntax:

```
FIELD = "root_element[/child_element][/child_element][/. . .][/@attribute_name]"
```

The value of FIELD specifies the name of a routing element or an element attribute. It is assumed that the value of <code>root_element</code> is an element type (or name) or an element attribute name for an XML document or datagram. This information is used to identify the element content or element attribute value for data-dependent routing while sending a document or datagram. The element name and attribute name combined may contain no more than 30 characters. Because indexing is not supported, the Oracle Tuxedo system recognizes only the first occurrence of a given element type when processing an XML buffer for data-dependent routing.

XML strictly defines the set of characters that may be used in an attribute name. An attribute name must be a string consisting of a single letter, underscore, or colon, followed by one or more name characters. Both element names and attribute names are case-sensitive.

You can find more information about XML on the World Wide Web Consortium Web site at http://www.w3c.org/XML.

FIELDTYPE = type

Indicates the type of routing field specified in the FIELD parameter. This parameter is used only for routing XML buffers. The value type can be set to one of the following: CHAR, SHORT, LONG, FLOAT, DOUBLE, or STRING. The default type of the routing field is STRING.

An XML element content and attribute value encoded in UTF-8 can be used for routing if they can be converted to the data type specified by the FIELDTYPE parameter.

```
RANGES = "string[1..4096]"
```

Specifies the ranges and associated remote domain access point names for the routing field. string must be enclosed in double quotes. The format of string is a comma-separated ordered list of pairs, where each pair consists of a range and a remote domain access point separated by a colon (:); for example,

```
RANGES = "MIN-1000:b01,1001-3000:b02,*:b03".
```

A range is either a single value (a signed numeric value or a character string enclosed in single quotes), or a range of the form <code>lower-upper</code> (where <code>lower</code> and <code>upper</code> are both signed numeric values or character strings in single quotes). Note that the value of <code>lower</code> must be less than or equal to the value of <code>upper</code>.

To embed a single quote in a character string value (as in O'Brien, for example), you must precede it with two backslashes (O\\'Brien).

The value MIN can be used to indicate the minimum value for the data type of the associated FIELD; for strings and carrays, it is the NULL string; for character fields, it is 0; for numeric values. it is the minimum numeric value that can be stored in the field.

The value MAX can be used to indicate the maximum value for the data type of the associated FIELD; for strings and carrays, it is effectively an unlimited string of octal-255 characters; for a character field, it is a single octal-255 character; for numeric values, it is the maximum numeric value that can be stored in the field. Thus, "MIN - -5" is all numbers less than or equal to -5 and "6 - MAX" is all numbers greater than or equal to 6. The meta-character * (wildcard) in the position of a range indicates any values not covered by the other ranges previously seen in the entry; only one wildcard range is allowed per entry and it should be last (ranges following it will be ignored).

A numeric routing field must have numeric range values and a string routing field must have string range values. String range values for string, carray, and character field types must be placed inside a pair of single quotes and cannot be preceded by a sign. Short and long integer values are a string of digits, optionally preceded by a plus or minus sign. Floating point numbers are of the form accepted by the C compiler or atof(3): an optional sign, then a string of digits optionally containing a decimal point, then an optional e or E followed by an optional sign or space, followed by an integer.

When a field value matches a range, the associated remote domain access point indicates the remote domain to which the request should be routed. A remote domain access point value of "*" indicates that the request can go to any remote domain known by the gateway group.

BUFTYPE = "type1[: subtype1[, subtype2...]][;type2[:subtype3[,...]]]..."

A list of types and subtypes of data buffers for which this routing entry is valid. The types are restricted to FML, FML32, VIEW, VIEW32, X_C_TYPE, X_COMMON, or XML. No subtype can be specified for type FML, FML32, or XML; subtypes are required for types VIEW, VIEW32, X_C_TYPE, and X_COMMON ("*" is not allowed). Duplicate type/subtype pairs cannot be specified for the same routing criteria name; more than one routing entry can have the same criteria name as long as the type/subtype pairs are unique. This parameter is required. If multiple buffer types are specified for a single routing entry, the data types of the routing field for each buffer type must be the same.

If the field value is not set (for FML or FML32 buffers), or does not match any specific range and a wildcard range has not been specified, an error is returned to the application process that requested the execution of the remote service.

DM ACCESS CONTROL Section

This section specifies one or more access control list (ACL) names and associates one or more remote domain access points with each specified ACL name. You can use the ACL parameter in the DM_EXPORT section by setting ACL=ACL_NAME to restrict access to a local service exported

through a particular local domain access point to just those remote domain access points associated with the ACL NAME.

Entries within the DM_ACCESS_CONTROL section have the following form:

```
ACL_NAME required_parameters
```

where ACL_NAME is an identifier value used to specify an access control list; it may contain no more than 15 characters.

The only required parameter for the DM_ACCESS_CONTROL section is:

```
ACLIST = identifier[,identifier]
```

where an ACLIST is composed of one or more remote domain access point names separated by commas. The wildcard character (*) can be used to specify that all remote domain access points defined in the DM_REMOTE section can access a particular local service exported through a particular local domain access point.

DM TDOMAIN Section

This section defines the network-specific information for TDomain gateways. The DM_TDOMAIN section should have an entry per local domain access point if requests from remote domains to local services are accepted through that local domain access point, and at least one entry per remote domain access point if requests from the local domain to remote services are accepted through that access point.

The DM_TDOMAIN section is used to configure the following network properties for an access point entry:

- For a local domain access point entry, specify the network address to be used for listening for incoming connections.
- For a remote domain access point entry, specify the destination network address to be used when connecting to the remote domain associated with that access point.
- For a local or remote domain access point entry, specify the conditions under which the TDomain gateway tries to establish connections. This optional configuration is available only to Oracle Tuxedo 8.1 or later applications.
- For a local or remote domain access point entry, specify whether the TDomain gateway sends keepalive messages on the connection to the remote domain. This optional configuration is available only to Oracle Tuxedo 8.1 or later applications.

Entries within the DM_TDOMAIN section have the following form:

AccessPoint required_parameters [optional_parameters]

where AccessPoint is an identifier value used to identify either a local domain access point or a remote domain access point. The AccessPoint identifier must match a previously defined local domain access point in the DM_LOCAL section or a previously defined remote domain access point in the DM_REMOTE section.

Required parameters for the DM_TDOMAIN section

NWADDR = string[1..256] (up to 78 bytes for Oracle Tuxedo 8.0 or earlier)

Specifies the network address associated with this local or remote domain access point. For a local domain access point, this parameter supplies the address to be used for listening for incoming connections from other Oracle Tuxedo applications. For a remote domain access point, this parameter supplies the destination address to be used when connecting to the Oracle Tuxedo application associated with the remote domain access point. The value of this parameter must be unique across all DM_TDOMAIN entries.

If string has the form "0xhex-digits" or "\\xhex-digits", it must contain an even number of valid hexadecimal digits. These forms are translated internally into a character array containing TCP/IP addresses. The value of string may also be represented in either of the following forms as shown in Table 11.

Table 11	lpv4 and	IPvR	Address	Formate
IADIC II	IUV 4 allu	11 VU	MUUI GSS	i ui illata

IPv4	IPv6		
//IP:port	//[IPv6 address]:port		
//hostname:port_number	//hostname:port_number		
//#.#.#.#:port_number	Hex format is not supported		

hostname is resolved to a TCP/IP host address at the time the address is bound using the locally configured name resolution facilities accessed via gethostbyname(3c). The string #. #. #. # is the dotted decimal format where each # represents a decimal number in the range 0 to 255.

Port_number is a decimal number in the range 0 to 65535.

Note: Some port numbers may be reserved for the underlying transport protocols (such as TCP/IP) used by your system. Check the documentation for your transport protocols to find out which numbers, if any, are reserved on your system.

Optional parameters for the DM_TDOMAIN section

NWDEVICE = string[1..78]

Specifies the network device to be used when binding to the network address of this local or remote domain access point. For a local domain access point, this attribute specifies the device to be used for listening. For a remote domain access point, this attribute specifies the device to be used when connecting to the remote domain access point.

The NWDEVICE parameter is not required. In earlier releases, if the networking functionality is TLI-based, the network device name must be an absolute pathname.

CMPLIMIT = numeric

Specifies the compression threshold to be used when sending data to this remote domain access point. This parameter is relevant only to remote domain access points. Its minimum value is 0, and its maximum value is 2147483647. The default is 2147483647. Application buffers larger than the CMPLIMIT value are compressed.

MINENCRYPTBITS = $\{0 \mid 40 \mid 56 \mid 128 \mid 256\}$

Specifies the minimum level of encryption required when establishing a network link to the remote domain associated with this remote domain access point. This parameter is relevant only to remote domain access points.

A value of 0 means no encryption, while a value of 40, 56, 128, or 256 specifies the encryption key length (in bits). The default is 0. If the minimum level of encryption cannot be met, link establishment fails.

Note: The link-level encryption value of 40 bits is provided for backward compatibility. 256-bit encryption is currently possible only when using SSL.

MAXENCRYPTBITS = {0 | 40 | 56 | 128 | 256}

Specifies the maximum level of encryption allowed when establishing a network link to the remote domain associated with this remote domain access point. This parameter is relevant only to remote domain access points.

A value of 0 means no encryption, while a value of 40, 56, 128 or 256 specifies the encryption key length (in bits). The default is 128.

Note: The link-level encryption value of 40 bits is provided for backward compatibility. 256-bit encryption is currently possible only when using SSL.

NWPROTOCOL = {LLE | SSL | SSL_ONE_WAY}

Specifies SSL, LLE, or one-way SSL encryption. The default value is LLE. The SSL option requires the domains at both end of the connection to authenticate each other; the SSL ONE WAY option does not.

If SSL_ONE_WAY is set, the domain that *accepts* an SSL connection needs to authenticate itself to the domain that *initiates* the connection using an SSL certificate. The initiating domain *does not* need to authenticate itself to the other domain. This value is mainly intended for use with a CONNECTION_POLICY to INCOMING_ONLY, and should only be set when the domain that accepts incoming connections *does not* need to authenticate connecting domains.

Note: If NWPROTOCOL is not set or is set to LLE and SSL_RENEGOTIATION is set to a non-zero value, dmloadcf prints a warning message.

SSL RENEGOTIATION numeric

Specifies the renegotiaton interval (in seconds) for SSL information. It must be greater than or equal to 0 and less than or equal to 2,147,483,647. The default value is 0 (which indicates that no renegotiation takes place).

Note: If NWPROTOCOL is not set or set to LLE and SSL_RENEGOTIATION is set to a non-zero value, dmloadcf prints a warning message.

CONNECTION_POLICY = {LOCAL | ON_DEMAND | ON_STARTUP | INCOMING_ONLY | PERSISTENT_DISCONNECT}

Specifies the conditions under which the TDomain gateway associated with this local or remote domain access point tries to establish connections. Supported values are LOCAL, ON_DEMAND, ON_STARTUP, INCOMING_ONLY OR PERSISTENT_DISCONNECT (for remote domain access point only). LOCAL is relevant only to remote domain access points.

The CONNECTION_POLICY parameter is available in the DM_TDOMAIN section when running Oracle Tuxedo 8.1 or later software. Its value in the DM_TDOMAIN section for a particular local or remote domain access point takes precedence over its global value in the DM_LOCAL section. The ability to override the global connection policy enables you to configure connection policy on a per TDomain session basis.

Specifying no connection policy for a *local domain access point* defaults to the global connection policy specified in the DM_LOCAL section. If you choose to specify a global connection policy in the DM_TDOMAIN section, do not specify a global connection policy in the DM_LOCAL section.

A connection policy of LOCAL means that a remote domain access point accepts the global connection policy defined in the DM_LOCAL section. LOCAL is the default connection policy for remote domain access points. Excluding LOCAL, the connection policy value for a remote domain access point takes precedence over the connection policy value for a local domain access point.

A connection policy of ON_DEMAND means that the TDomain gateway attempts a connection only when requested by either a client request to a remote service or a

dmadmin(1) connect command. Connection retry processing is not allowed when the connection policy is ON_DEMAND.

A connection policy of ON_STARTUP means that the TDomain gateway attempts to establish a connection at gateway server initialization time. For ON_STARTUP, the remote services for a particular remote domain (that is, services advertised by the TDomain gateway) are advertised only if a connection is successfully established to the remote domain. Thus, if there is no active connection to the remote domain, the remote services are suspended. By default, this connection policy retries failed connections every 60 seconds, but you can specify a different value for this interval using the RETRY_INTERVAL parameter in the DM_TDOMAIN section. Also, see the MAXRETRY parameter in this section.

A connection policy of INCOMING_ONLY means that the TDomain gateway does not attempt an initial connection upon startup and that remote services are initially suspended. The TDomain gateway is available for incoming connections from a remote domain, and remote services are advertised when the gateway receives an incoming connection or an administrative connection (using the dmadmin(1) connect command) is made. Connection retry processing is not allowed when the connection policy is INCOMING_ONLY.

A connection policy of PERSISTENT_DISCONNECT means that the incoming connections from a remote domain are rejected. The local domain will not attempt to connect to the remote domain. Related remote service is suspended accordingly. The local domain is isolated until it is manually changed to another connection policy.

Note: The PERSISTENT_DISCONNECT policy can only be used for a remote access point in the DM_TDOMAIN section.

FAILOVERSEO = -1 <= num <= 32767

Specifies the failover sequence and establishes the primary record for a TDomain session between remote and local access points in Tuxedo release 9.0 and later. The TDomain session record with the lowest FAILOVERSEQ number is the primary record for that session. If not specified, FAILOVERSEQ defaults to -1.

There is only one primary record for a TDomain session, all remaining records for the same TDomain session are called secondary/backup records. With the exceptions of NWADDR, NWDEVICE, and FAILOVERSEQ, the primary record is the source for all TDomain session configuration parameters and attributes. All other parameters and attributes listed in secondary/backup records are ignored.

Based on the CONNECTION_POLICY attribute you select, the local domain will try to connect to a TDomain session's primary record. If the primary record fails to connect, it will then try to connect to the next sequential secondary/backup record. If all secondary

record connections fail, it will retry the primary record information at a later time as determined by RETRY_INTERVAL until MAXRETRY is exhausted.

LACCESSPOINT (also known as LDOM) = "string"[1..30]

Specifies the name of a local domain access point listed in the DM_LOCAL section of the DMCONFIG file in Tuxedo release 9.0 and later. The LACCESSPOINT parameter is used exclusively to define TDomain session gateways and can contain only one local domain access point as its value.

If not specified, LACCESSPOINT defaults to "*" and the TDomain session will connect to all local domain access points listed in the DM_LOCAL section. You can substitute LDOM for the LACCESSPOINT parameter.

Note: LACCESSPOINT can also use regular expression values to define multiple local domain access points. When the DMCONFIG file is compiled using dmloadef, the regular expression values are expanded to their full local domain names in the BDMCONFIG file. LACCESSPOINT can only use regular expressions in the DMCONFIG file.

[MAXRETRY = {numeric | MAXLONG}

Specifies the number of times that the TDomain gateway associated with this local or remote domain access point tries to establish a connection. This parameter is available in the DM_TDOMAIN section when running Oracle Tuxedo 8.1 or later software, and is valid when the CONNECTION_POLICY parameter for this access point is set to ON_STARTUP. For other connection policies, automatic retries are disabled.

The minimum value for MAXRETRY is 0, and the maximum value is MAXLONG (2147483647). MAXLONG, the default, indicates that retry processing will be repeated indefinitely, or until a connection is established.

RETRY_INTERVAL = numeric

Specifies the number of seconds that the TDomain gateway associated with this local or remote domain access point waits between automatic attempts to establish a connection. This parameter is available in the DM_TDOMAIN section when running Oracle Tuxedo 8.1 or later software, and is valid when the CONNECTION_POLICY parameter for this access point is set to ON_STARTUP. For other connection policies, automatic retries are disabled.

The minimum value for RETRY_INTERVAL is 0, and the maximum value is 2147483647. The default is 60. If MAXRETRY is set to 0, setting RETRY_INTERVAL is not allowed.

TCPKEEPALIVE = {LOCAL | NO | YES}

Enables TCP-level keepalive for this local or remote domain access point. Supported values are LOCAL, N (no), or Y (yes). LOCAL is relevant only to remote domain access points.

The TCPKEEPALIVE parameter applies only to domain gateways of type TDOMAIN running Oracle Tuxedo 8.1 or later software. Its value for a remote domain access point takes precedence over its value for a local domain access point. The ability to override the local domain access point value enables you to configure TCP-level keepalive on a per remote domain basis.

A value of LOCAL means that a remote domain access point accepts the TCP-level keepalive value defined for the local domain access point. LOCAL is the default TCP-level keepalive value for remote domain access points.

A value of NO means that TCP-level keepalive is disabled for this access point. N is the default TCP-level keepalive value for local domain access points.

A value of YES means that TCP-level keepalive is enabled for this access point. When TCP-level keepalive is enabled for a connection, the keepalive interval used for the connection is the system-wide value configured for the operating system's TCP keepalive timer. This interval is the maximum time that the TDomain gateway will wait without receiving any traffic on the connection. If the maximum time is exceeded, the gateway sends a TCP-level keepalive request message. If the connection is still open and the remote TDomain gateway is still alive, the remote gateway responds by sending an acknowledgement. If the local TDomain gateway does not receive an acknowledgement within a fixed period of time of sending the request message, it assumes that the connection is broken and releases any resources associated with the connection.

Not only does TCP-level keepalive keep Oracle Tuxedo interdomain connections open during periods of inactivity, but it also enable TDomain gateways to quickly detect connection failures.

Note: The TCPKEEPALIVE and DMKEEPALIVE parameters are *not* mutually exclusive, meaning that you can configure an interdomain connection using both parameters.

DMKEEPALIVE = numeric

Controls application-level keepalive for this local or remote domain access point. This value must be greater than or equal to -1 and less than or equal to 2147483647. The value -1 is relevant only to remote domain access points.

The DMKEEPALIVE parameter applies only to domain gateways of type TDOMAIN running Oracle Tuxedo 8.1 or later software. Its value for a remote domain access point takes precedence over its value for a local domain access point. The ability to override the local domain access point value enables you to configure application-level keepalive on a per remote domain basis.

A value of -1 means that a remote domain access point accepts the application-level keepalive value defined for the local domain access point. -1 is the default application-level keepalive value for remote domain access points.

A value of 0 means that application-level keepalive is disabled for this access point. 0 is the default application-level keepalive value for local domain access points.

A value greater than or equal to 1 and less than or equal to 2147483647, in milliseconds, currently rounded up to the nearest second by the Domains software, means that application-level keepalive is enabled for this access point. The time that you specify is the maximum time that the TDomain gateway will wait without receiving any traffic on the connection. If the maximum time is exceeded, the gateway sends an application-level keepalive request message. If the connection is still open and the remote TDomain gateway is still alive, the remote gateway responds by sending an acknowledgement. If the local TDomain gateway does not receive an acknowledgement within a configurable period of time (see the DMKEEPALIVEWAIT parameter) of sending the request message, it assumes that the connection is broken and releases any resources associated with the connection.

Not only does application-level keepalive keep Oracle Tuxedo interdomain connections open during periods of inactivity, but it also enable TDomain gateways to quickly detect connection failures.

Note: The DMKEEPALIVE and TCPKEEPALIVE parameters are *not* mutually exclusive, meaning that you can configure an interdomain connection using both parameters.

DMKEEPALIVEWAIT = numeric

Specifies the maximum time for this local or remote domain access point that the TDomain gateway will wait without receiving an acknowledgement to a sent keepalive message. This value must be greater than or equal to 0 and less than or equal to 2147483647, in milliseconds, currently rounded up to the nearest second by the Domains software. The default is 0. This parameter applies only to domain gateways of type TDOMAIN running Oracle Tuxedo 8.1 or later software.

If DMKEEPALIVE is 0 (keepalive disabled) for this access point, setting DMKEEPALIVEWAIT has no effect.

If DMKEEPALIVE is enabled for this access point and DMKEEPALIVEWAIT is set to a value greater than DMKEEPALIVE, the local TDomain gateway will send more than one application-level keepalive message before the DMKEEPALIVEWAIT timer expires. This combination of settings is allowed.

If DMKEEPALIVE is enabled for this access point and DMKEEPALIVEWAIT is set to 0, receiving an acknowledgement to a sent keepalive message is unimportant: any such acknowledgement is ignored by the TDomain gateway. The gateway continues to send keepalive messages every time the DMKEEPALIVE timer times out. *Use this combination of settings to keep an idle connection open through a firewall.*

MAC={OFF | ON | MANDATORY}

Relevant to remote domain access points only. Specifies whether to activate MAC feature when connecting to the remote domain. Supported values are OFF, ON, MANDATORY. For more information, see *Denial-of-Service (DoS) Defense*, in Introducing ATMI Security.

MACLEVEL={0|1|2|3}

Relevant to remote domain access points only. Specifies the MAC protection level for the entire message. For more information, see *Denial-of-Service (DoS) Defense*, in Introducing ATMI Security.

Multiple entries for the same access point in the DM TDOMAIN section

If this DM_TDOMAIN entry is a local domain access point (as specified in the DM_LOCAL section), its NWADDR is a network address to be used to listen for incoming connections. Entries associated with a local domain access point can be specified more than once in the DM_TDOMAIN section, to allow for migration of the services associated with a local access point to another machine in the Oracle Tuxedo domain.

Entries associated with a remote domain access point (as specified in the DM_REMOTE section) can also be specified more than once in the DM_TDOMAIN section. If FAILOVERSEQ is not specified, the first entry is considered to be the primary address, which means its NWADDR is the first network address tried when a connection is being attempted to the remote domain access point. The second entry is considered to be the secondary address, which means its NWADDR is the second network address tried when a connection cannot be established using the primary address.

Note: If the FAILOVERSEQ parameter is used, it determines the primary and secondary addresses for TDomain session connection policies.

If this DM_TDOMAIN entry is another occurrence of a remote domain access point, the entry points to a secondary remote gateway that must reside in a different Oracle Tuxedo domain than the Oracle Tuxedo domain in which the primary remote gateway resides. The secondary and primary remote gateways must have the same ACCESSPOINTID defined in the DM_LOCAL section of their associated DMCONFIG files; this arrangement is often referred to as a mirrored gateway. This feature is not recommended for use with transactions or conversations. In addition, the mirrored gateway is not recommended for use when the primary remote gateway is available.

Note: For multiple entries of a local or remote domain access point in the DM_TDOMAIN section, only the multiple instances of the NWADDR parameter are read by the Domains software. For multiple instances of any other parameter, only the first instance of the parameter is read by the Domains software; all other instances are ignored.

DMCONFIG(5) Additional Information

Files

The BDMCONFIG environment variable is used to find the BDMCONFIG configuration file.

Example 1

The following Domains configuration file defines a five-site Domains configuration. The example shows four Bank Branch domains communicating with a Central Bank Branch. Three of the Bank Branches run within other Oracle Tuxedo domains. The fourth Branch runs under the control of another TP domain. OSI TP is used for communication between that domain and the Central Bank. The example shows the Domains configuration file from the Central Bank point of view.

```
# Oracle Tuxedo Domains Configuration File for the Central Bank
#

*DM_LOCAL
#

DEFAULT: SECURITY = NONE

c01  GWGRP = bankg1
    TYPE = TDOMAIN
    ACCESSPOINTID = "BA.CENTRAL01"
    DMTLOGDEV = "/usr/apps/bank/DMTLOG"
    DMTLOGNAME = "DMTLG_C01"

c02  GWGRP = bankg2
    TYPE = OSITP
    ACCESSPOINTID = "BA.CENTRAL02"
    DMTLOGDEV = "/usr/apps/bank/DMTLOG"
    DMTLOGDEV = "/usr/apps/bank/DMTLOG"
    DMTLOGNAME = "DMTLG_C02"
```

```
*DM_REMOTE
b01 TYPE = TDOMAIN
     ACCESSPOINTID = "BA.BANK01"
b02 TYPE = TDOMAIN
     ACCESSPOINTID = "BA.BANK02"
b03 TYPE = TDOMAIN
     ACCESSPOINTID = "BA.BANK03"
b04 TYPE = OSITP
     ACCESSPOINTID = "BA.BANK04"
*DM_TDOMAIN
# local network addresses
c01 NWADDR = "//newyork.acme.com:65432" NWDEVICE ="/dev/tcp"
# remote network addresses
b01 NWADDR = "//192.11.109.5:1025" NWDEVICE = "/dev/tcp"
b02 NWADDR = "//dallas.acme.com:65432" NWDEVICE = "/dev/tcp"
b03 NWADDR = "//192.11.109.156:4244" NWDEVICE = "/dev/tcp"
*DM_OSITP
c02 APT = "BA.CENTRAL01"
     AEQ = "TUXEDO.R.4.2.1"
     AET = "{1.3.15.0.3}, {1}"
     ACN = "XATMI"
b04 APT = "BA.BANK04"
     AEQ = "TUXEDO.R.4.2.1"
     AET = "{1.3.15.0.4}, {1}"
     ACN = "XATMI"
*DM_EXPORT
open_act ACL = branch
```

```
close_act ACL = branch
credit
debit
balance
loan LACCESSPOINT = c02 ACL = loans
*DM_IMPORT
tlr_add LACCESSPOINT = c01 ROUTING = ACCOUNT
tlr_bal LACCESSPOINT = c01 ROUTING = ACCOUNT
tlr_add RACCESSPOINT = b04 LACCESSPOINT = c02 RNAME ="TPSU002"
tlr_bal RACCESSPOINT = b04 LACCESSPOINT = c02 RNAME ="TPSU003"
tlr_bal RACCESSPOINT = b02,b03" LACCESSPOINT = c02
*DM_ROUTING
ACCOUNT FIELD = branchid BUFTYPE = "VIEW:account"
   RANGES = "MIN-1000:b01,1001-3000:b02,*:b03"
*DM_ACCESS_CONTROL
branch ACLIST = "b01,b02,b03"
loans ACLIST = b04
```

Example 2

This example shows the Oracle Tuxedo Domains configuration file for one of the Bank Branches (BANK01).

```
#
#Oracle Tuxedo Domains Configuration file for a Bank Branch
#
#
*DM_LOCAL
#
b01 GWGRP = auth
    TYPE = TDOMAIN
    ACCESSPOINTID = "BA.BANK01"
    DMTLOGDEV = "/usr/apps/bank/DMTLOG"
```

```
*DM REMOTE
c01 TYPE = TDOMAIN
    ACCESSPOINTID = "BA.CENTRAL01"
*DM_TDOMAIN
b01 NWADDR = "//192.11.109.156:4244" NWDEVICE = "/dev/tcp"
c01 NWADDR = "//newyork.acme.com:65432" NWDEVICE = "/dev/tcp"
*DM_EXPORT
tlr add ACL = central
tlr_bal ACL = central
*DM IMPORT
OPA001 RNAME = "open_act"
CLA001 RNAME = "close_act"
CRD001 RNAME = "credit"
DBT001 RNAME = "debit"
BAL001 RNAME = "balance"
*DM ACCESS CONTROL
central ACLIST = c01
```

Network Addresses

Suppose the local machine on which a TDomain is being run is using TCP/IP addressing and is named backus.company.com, with address 155.2.193.18. Further suppose that the port number at which the TDomain should accept requests is 2334. Assume that port number 2334 has been added to the network services database under the name bankapp-gwtaddr. The address can be represented in the following ways:

```
//155.2.193.18:bankapp-gwtaddr
//155.2.193.18:2334
//backus.company.com:bankapp-gwtaddr
```

```
//backus.company.com:2334
0x0002091E9B02C112
```

The last of these representations is hexadecimal format. The 0002 is the first part of a TCP/IP address. The 091E is the port number 2334 translated into a hexadecimal number. After that each element of the IP address 155.2.193.12 is translated into a hexadecimal number. Thus the 155 becomes 9B, 2 becomes 02 and so on.

See Also

```
dmadmin(1), dmloadcf(1), dmunloadcf(1), tmboot(1), tmshutdown(1), DMADM(5),
GWADM(5), GWTDOMAIN(5)
```

Setting Up an Oracle Tuxedo Application

Administering an Oracle Tuxedo Application at Run Time

Using the Oracle Tuxedo Domains Component

Programming an Oracle Tuxedo ATMI Application Using C

$DM_MIB(5)$

Name

DM_MIB—Management Information Base for Domains

Synopsis

```
#include <fml32.h>
#include <tpadm.h> /* MIB Header, includes DOMAINS */
```

Domains Terminology Improvements

For Oracle Tuxedo release 7.1 or later, the Domains MIB uses improved class and attribute terminology to describe the interaction between local and remote domains. This improved terminology has also been applied to DMCONFIG file syntax.

These terminology improvements eliminate multiple uses of the term "domain" and introduce terms that more clearly describe the actions that occur. For example, the term *access point* defines an object through which you gain access to another object. Therefore, you access a remote domain through a remote domain access point, and remote domains gain access to a local domain through a local domain access point. The following table reflects the DMCONFIG section name changes that result from eliminating multiple uses of the term "domain."

This dmconfig section name	Has changed to
DM_LOCAL_DOMAINS	DM_LOCAL
DM_REMOTE_DOMAINS	DM_REMOTE

Within these sections, the following parameter names have changed.

This parameter name	Has changed to
DOMAINID	ACCESSPOINTID
MAXRDOM	MAXACCESSPOINT
MAXRDTRAN	MAXRAPTRAN

The equivalent DM_MIB classes for these DMCONFIG sections are T_DM_LOCAL and T_DM_REMOTE, respectively.

In certain configurations, both available services and resources, such as queue spaces and queue names, need to be imported and exported. As such, the DMCONFIG section names DM_LOCAL_SERVICES and DM_REMOTE_SERVICES no longer accurately describe the necessary activity. Replacing these section names with DM_EXPORT and DM_IMPORT, respectively, clearly describes the actions that occur; that is, from the perspective of a single Oracle Tuxedo domain, resources are exported from the domain through local access points and imported into the domain through remote domain access points. These DMCONFIG section name changes are shown in the following table.

This dmconfig section name	Has changed to
DM_LOCAL_SERVICES	DM_EXPORT
DM_REMOTE_SERVICES	DM_IMPORT

Within these sections, the following parameter names have changed.

This parameter name	Has changed to
LDOM	LACCESSPOINT
RDOM	RACCESSPOINT

The equivalent DM_MIB classes for these DMCONFIG sections are T_DM_EXPORT and T_DM_IMPORT, respectively.

Backwards Compatibility

The improved Domains terminology introduced in Oracle Tuxedo release 7.1 has been applied to the DM_MIB reference page, classes, and error messages, and to the DMCONFIG reference page, section names, parameter names, and error messages.

For backwards compatibility, aliases are provided between the DMCONFIG terminology used prior to Oracle Tuxedo 7.1 and the improved Domains MIB terminology. For Oracle Tuxedo release 7.1 or later, dmloadcf accepts both versions of the DMCONFIG terminology. dmunloadcf, however, generates a DMCONFIG file that uses the improved domains terminology by default. Use

the -c option of dmunloadcf to generate a DMCONFIG file that uses the previous domains terminology.

Description

The Domains MIB defines the set of classes through which a domain may import or export services using domain gateways and domain gateway administrative servers. This reference page assumes the reader is familiar with the Oracle Tuxedo System Domains component, which is described in *Using the Oracle Tuxedo Domains Component*.

Use DM_MIB(5) in combination with the generic MIB reference page MIB(5) to format administrative requests and interpret administrative replies.

Requests formatted as described in MIB(5) using classes and attributes described in DM_MIB may be used to request an administrative service using existing ATMI interfaces in an active application. For additional information pertaining to all DM_MIB(5) class definitions, see DM MIB(5) Additional Information on page 172.

DM_MIB(5) consists of the following classes:

Table 12 DM MIB Classes

Class Name	Attributes
T_DM_ACL	Domain access control list
T_DM_CONNECTION	Connection status between two domains
T_DM_EXPORT	Exported resource
T_DM_IMPORT	Imported resource
T_DM_LOCAL	Local access point
T_DM_OSITP	OSI TP 1.3 specific configuration for an access point
T_DM_OSITPX	OSI TP 4.0 or later specific configuration for an access point
T_DM_PASSWORD	Domain password entry
T_DM_PRINCIPAL_MAP	Principal mapping entry
T_DM_REMOTE	Remote access point
T_DM_RESOURCES	Global Domains configuration information

Table 12 DM MIB Classes

Class Name	Attributes
T_DM_ROUTING	Access point routing criteria
T_DM_RPRINCIPAL	Remote principal entry
T_DM_SNACRM	SNA-CRM-specific configuration for a local access point
T_DM_SNALINK	SNAX-specific configuration for a remote domain access point
T_DM_SNASTACK	SNA stack to be used by a specific SNA CRM
T_DM_TDOMAIN	TDomain-specific configuration for an access point
T_DM_TRANSACTION	Transaction entry associated with a local access point

Each class description consists of four sections:

- Overview—high level description of the attributes associated with the class.
- Attribute Table—a table that lists the name, type, permissions, values, and default for each attribute in the class. The format of the attribute table is described below.
- Attribute Semantics—defines the interpretation of each attribute that is part of the class.
- Limitations—limitations in the access to and interpretation of this class.

Attribute Table Format

The attribute table is a reference guide to the attributes within a class and how they may used by administrators, operators, and general users to interface with an application.

There are five components to each attribute description in an attribute table: name, type, permissions, values, and default. Each of these components is discussed in MTB (5).

TA_FLAGS Values

MIB (5) defines the generic TA_FLAGS attribute which is a long-valued field containing both generic and component MIB-specific flag values. At this time, there are no DM_MIB-specific flag values defined.

FML32 Field Tables

The field tables for the attributes described in this reference page are found in the file udataobj/tpadm relative to the root directory of the Oracle Tuxedo System software installed on the system. The directory \${TUXDIR}/udataobj should be included by the application in the colon-separated list specified by the FLDTBLDIR environment variable. The field table name tpadm should be included in the comma-separated list specified by the FIELDTBLS environment variable.

Interoperability

Access to the header files and field tables for this MIB is provided only on Oracle Tuxedo release 7.1 sites and later, both native and Workstation. If a release 5.0 or earlier site is active in the application, global information updates ("SET" operations) are not allowed to gateway groups on those sites.

Local information access for release 5.0 and earlier sites is not available. If the class accessed also has global information, only the global information is returned. Otherwise, an error is returned.

Portability

The existing FML32 and ATMI functions necessary to support administrative interaction with Oracle Tuxedo System MIBs, as well as the header file and field tables defined in this reference page, are available on all supported native and Workstation platforms.

T DM ACL Class Definition

Overview

The T_DM_ACL class represents access control information for domains.

Attribute Table

Table 13 DM MIB(5): T DM ACL Class Definition Attribute Table

Attribute	Туре	Permissions	Values	Default
TA_DMACLNAME $(r)(k)(*)$	string	rw-rr	string[115]	N/A
TA_DMRACCESSPOINTLIST(*)	string	rw-rr	string[01550]	W #

Table 13 DM MIB(5): T DM ACL Class Definition Attribute Table

Attribute	Туре	Permissions	Values	Default
TA_STATE(r)	string	rw-rr	GET: "VAL"	N/A
			SET: "{NEW INV}"	N/A

- (r)—required when a new object is created
- (k)—a key field for object retrieval
- (*)—a required key field for all SET operations on the class

Attribute Semantics

TA_DMACLNAME: string [1..15]

The access control list name, unique within the scope of the T_DM_ACL entry names in the Domains configuration.

TA_DMRACCESSPOINTLIST: string [0..1550]

The list of remote domain access points associated with this access control list. TA_DMRACCESSPOINTLIST is a comma-separated list of remote domain access point names (that is, the value of the TA_DMRACCESSPOINT attribute of a valid T_DM_REMOTE object). The list can contain up to 50 remote domain access point identifier elements. Setting this attribute to "*" means that all the remote domains in the configuration are associated with this entry. "" means no remote domain access points are associated with this entry. The default is "".

TA_STATE:

GET: "{VALid}"

A GET operation retrieves configuration information for the T_DM_ACL object. The following state indicates the meaning of a TA_STATE attribute value returned in response to a GET request. States not listed are not returned.

"VALid" The object is defined and inactive. This is the only valid state for this class. ACL groups are never active.

SET: "{NEW | INValid}"

A SET operation updates configuration information for the selected T_DM_ACL object. The following states indicate the meaning of a TA_STATE set in a SET request. States not listed may not be set.

"NEW"	A new object is created. A state change is allowed only when in the "INValid" state. A successful return leaves the object in the "VALid" state.
unset	Modify an existing object. This combination is not allowed in the "INValid" state. A successful return leaves the object state unchanged.
"INValid"	The object is deleted. A state change is allowed only when in the "VALid" state. A successful return leaves the object in the "INValid" state.

Limitations

None.

T_DM_CONNECTION Class Definition

Overview

The T_DM_CONNECTION class represents the status of connections between domain access points.

Attribute Table

Table 14 DM MIB(5): T DM CONNECTION Class Definition Attribute Table

Attribute	Type	Permissions	Values	Default
TA_DMLACCESSPOINT(k)(*)	string	rw-rr	string[130]	N/A
TA_DMRACCESSPOINT(k)	string	rw-rr	string[130]	N/A
TA_DMTYPE	string	rrr	"{TDOMAIN}"	N/A
TA_STATE(k)(*)	string	rwxr-xr	GET: "{ACT SUS INI INA	N/A
			UNK} "	N/A
			SET: "{ACT INA}"	

Attributes available when TA_DMTYPE=TDOMAIN:

Table 14 DM_MIB(5): T_DM_CONNECTION Class Definition Attribute Table

0″
(

Note 1 The link-level encryption value of 40 bits is provided for backward compatibility.

Attribute Semantics

TA_DMLACCESSPOINT: string[1..30]

The name of the local domain access point identifying the connection between the domains.

On GET and SET operations, a specific local domain access point must be specified for this attribute.

TA_DMRACCESSPOINT: string[1..30]

The name of the remote domain access point identifying the connection between the domains.

On GET and SET operations, if TA_DMRACCESSPOINT is absent, all the T_DM_CONNECTION entries for the local access point specified by TA_DMLACCESSPOINT are selected.

TA_DMTYPE: "{TDOMAIN}"

The type of domain, which can be "TDOMAIN".

TA_STATE:

 $\texttt{GET: ``{ACTive} | SUSpended | INItializing | INActive | UNKnown}''$

A GET operation retrieves run-time information for the connection. The following states indicate the meaning of a TA_STATE attribute value returned in response to a GET request. States not listed are not returned.

"ACTive"	The connection is active.	
"SUSpended"	The connection is awaiting retry.	
"INItializing"	The connection is initializing.	

"INActive"	The specified domain access points are disconnected. (This state is only returned by gateways running Oracle Tuxedo release 7.1 or later.)
"UNKnown"	The connection state of the specified domain access points cannot be determined.

SET: "{ACTive | INActive}"

A SET operation updates run-time information for the connection. The following states indicate the meaning of a TA_STATE in a SET request. States not listed may not be set.

"ACTive"	Connect the specified domain access points. If the current state is "SUSpended" or "INActive", SET: "ACTive" places the connection into the state "INItializing", otherwise there is no change.
"INActive"	Disconnect the specified domain access points and destroy the object.

Attributes available when TA_DMTYPE=TDOMAIN

TA_DMCURENCRYPTBITS: "{0 | 40 | 56 | 128}"

The level of encryption in use on this connection. "0" means no encryption, while "40", "56", and "128" specify the encryption length (in bits). This attribute is valid only for gateways running Oracle Tuxedo release 7.1 or higher. For all other gateways, this value is set to "0".

Note: The link-level encryption value of 40 bits is provided for backward compatibility.

Limitations

The Domain gateway administration (GWADM) server and the domain gateway supporting the local domain access point specified in the TA_DMLACCESSPOINT attribute must be active in order to perform GET or SET operations on connections to that access point.

T_DM_EXPORT Class Definition

Overview

The $\mathtt{T}_{\mathtt{DM}}$ EXPORT class represents local resources that are exported to one or more remote domains through a local access point.

Attribute Table

Table 15 DM_MIB(5): T_DM_EXPORT Class Definition Attribute Table

Attribute	Type	Permissions	Values	Default
TA_DMRESOURCENAME(r)(k)(*)	string	rw-rr	string[1127]	N/A
TA_DMLACCESSPOINT(k)(*)	string	rw-rr	string[130]	* (meaning all)
TA_STATE(r)	string	rw-rr	GET: "VAL"	N/A
			SET: "{NEW INV}"	N/A
TA_DMACLNAME	string	rw-rr	string[115]	N/A
TA_DMCONV	string	rw-rr	"{Y N} "	"N"
TA_DMREMOTENAME	string	rw-rr	string[1127]	N/A
Attributes available from remot	e domain a	access points of T2	A_DMTYPE=SNAX OSITP O	SITPX:
TA_DMINBUFTYPE	string	rw-rr	string[0513]	N/A
TA_DMOUTBUFTYPE	string	rw-rr	string[0513]	N/A
Attributes available from remot	e domain a	access points of T2	A_DMTYPE=OSITPX:	
TA_DMCOUPLING(r)	string	rw-rr	"{TIGHT LOOSE}"	"LOOSE"
				W #
TA_DMINRECTYPE(r)	string	rw-rr	string[078]	

Attribute Semantics

TA_DMRESOURCENAME: string[1..127]

The local resource name for entries of resource type SERVICE (the service name), QSPACE (the queue space name), and QNAME (the queue name). For a SERVICE entry, the value of this attribute corresponds to the value of the TA_SERVICENAME attribute of an active T_SVCGRP object. This resource is exported to remote domains with the same name or with the alias defined in the TA_DMREMOTENAME or TA_DMTE* attributes.

TA_DMLACCESSPOINT: string[1..30]

The local access point name through which this local resource is available. Setting this attribute to "*" means the resource is available at all local access points.

TA_STATE:

GET: "{VALid}"

A GET operation retrieves configuration information for the T_DM_EXPORT object. The following state indicates the meaning of a TA_STATE attribute value returned in response to a GET request. States not listed are not returned.

	"VALid"	The object exists.	
--	---------	--------------------	--

SET: "{NEW | INValid}"

A SET operation updates configuration information for the selected $\texttt{T_DM_EXPORT}$ object. The following states indicate the meaning of a $\texttt{TA_STATE}$ set in a SET request. States not listed may not be set.

"NEW"	A new object is created.
unset	Modify an existing object. This combination is not allowed in the "INValid" state. A successful return leaves the object state unchanged.
"INValid"	The object is deleted.

TA_DMACLNAME: string[1..15]

The name of a T_DM_ACL object to use for security for this local resource. This attribute is not permitted if TA_DMRESOURCETYPE="ONAME".

TA_DMCONV: "{Y | N}"

Specifies whether this local resource is conversational.

TA_DMREMOTENAME: string[1..127]

Specifies the name of this local resource exported through the remote domain access points. If this attribute is not specified, the name of the local resource defaults to the name specified in TA_DMRESOURCENAME.

Attributes available from remote domain access points of TA DMTYPE=SNAXIOSITPIOSITPX

TA_DMINBUFTYPE: string[0..513]

type[:subtype]—Specifies the input buffer type, optionally followed by the subtype, for this local resource. If this attribute is present, it defines the buffer type [and subtype] accepted. This attribute should be defined for entries of

TA_DMRESOURCETYPE="SERVICE" when using SNAX, or when access is permitted from remote domain access points using OSITP or OSITPX with the UDT application context.

TA_DMOUTBUFTYPE: string[0..513]

type[:subtype]—Specifies the output buffer type, optionally followed by subtype, for this local resource. If this attribute is present, it defines the buffer type [and subtype] output by the service. This attribute should be defined for entries of

TA_DMRESOURCETYPE="SERVICE" when using SNAX, or when access is permitted from remote domain access points using OSITP or OSITPX with the UDT application context.

Attributes available from remote domain access points of TA_DMTYPE=OSITPX

TA_DMCOUPLING: string"{TIGHT | LOOSE}"

Specifies whether the transaction coupling is to be tight or loose when requests for this local service come through the same remote domain access point. The default is "LOOSE". Setting TA_DMCOUPLING="LOOSE" means that database updates made by the first request to this local service cannot be seen by the second request to the local service even though both requests are involved in the same global transaction. Setting

TA_DMCOUPLING="TIGHT" means that multiple calls to the same local service through the same remote domain access point are tightly coupled: database updates made by the first request can be seen by the second request.

TA_DMCOUPLING="TIGHT" applies only when duplicate service requests come through the same remote domain access point. When the service requests are through different remote domain access points, the requests are always loosely coupled.

TA_DMINRECTYPE: string[1..78]

type[:subtype]—Specifies the type, optionally followed by subtype, and in some case the format of the reply buffer that a particular client requires for this local service. This attribute can be omitted if the local service sends a buffer that is identical in type and

structure to the buffer that the remote client expects. If you do not specify TA_DMINRECTYPE, the type of buffer is unchanged.

TA_DMOUTRECTYPE: string[1..78]

type[:subtype]—Specifies the type, optionally followed by subtype, of the buffer sent by the remote client for this local service. This attribute is used to enforce stronger type checking.

Limitations

On SET operations that add or update an instance of this class, and where a specific local domain access point is specified in the TA_DMLACCESSPOINT attribute, the access point must exist in the T_DM_LOCAL class. If it does not, a "not defined" error is returned for the TA_DMLACCESSPOINT attribute, and the operation fails.

T_DM_IMPORT Class Definition

Overview

The T_DM_IMPORT class represents remote resources that are imported through one or more remote domain access points and made available to the local domain through one or more local domain access points.

Attribute Table

Table 16 DM MIB(5): T DM IMPORT Class Definition Attribute Table

Attribute	Туре	Permissions	Values	Default
TA_DMRESOURCENAME(r)(k)(*)	string	rw-rr	string[1127]	
TA_DMRACCESSPOINTLIST(k)(*)	string	rw-rr	string[192]	* (meaning all)
TA_DMLACCESSPOINT(k)(*)	string	rw-rr	string[130]	* (meaning all)
TA_STATE(r)	string	rwxr-xr	GET: "VAL" SET: "{NEW INV}"	N/A N/A
TA_DMBLOCKTIME	long	rwyrr	$0 \le num \le 32,767$	0
TA_DMCONV	string	rw-rr	"{Y N}"	"N"

Table 16 DM MIB(5): T DM IMPORT Class Definition Attribute Table (Continued)

Attribute	Type	Permissions	Values	Default	
TA_DMLOAD	short	rw-rr	1 <= num <= 32,767	50	
TA_DMREMOTENAME	string	rw-rr	string[1127]	N/A	
TA_DMRESOURCETYPE	string	rw-rr	"{SERVICE QSPACE QNAME}"	"SERVICE"	
TA_DMROUTINGNAME	string	rw-rr	string[115]	N/A	
Attributes available from remote d	omain acc	cess points of TA_	_DMTYPE=SNAX OSITP OS	ITPX:	
TA_DMINBUFTYPE	string	rw-rr	string[0256]	N/A	
TA_DMOUTBUFTYPE	string	rw-rr	string[0256]	N/A	
Attributes available from remote d	omain acc	cess points of TA	_DMTYPE=OSITPX:		
TA_DMAUTOPREPARE(r)	string	rw-rr	"{Y N} "	"N"	
TA_DMINRECTYPE(r)	string	rw-rr	string[078]	w //	
TA_DMOUTRECTYPE(r)	string	rw-rr	string[078]	w #	
TA_DMTPSUTTYPE(r)	string	rw-rr	"{INTEGER PRINTABLESTRING}"	W //	
TA_DMREMTPSUT(r)	string	rw-rr	string[064]	W //	

⁽r)—required when a new object is created

Attribute Semantics

TA_DMRESOURCENAME: string[1..127]

The remote resource name used for entries of resource type SERVICE (the service name), QSPACE (the queue space name), and QNAME (the queue name). This resource is imported from remote domains with the same name or with the alias defined in the TA DMREMOTENAME OF TA DMTE* attributes.

115

⁽k)—a key field for object retrieval

^{(*)—}a required key field for all SET operations on the class

TA_DMRACCESSPOINTLIST: string[1..92]

Identifies the remote domain access point through which this remote resource should be imported. TA_DMRACCESSPOINTLIST is a comma-separated failover domain list; it can contain up to ten remote domain access points of up to 30 characters each. If this attribute is set to "*", the resource can be imported from all remote domain access points.

TA_DMLACCESSPOINT: string[1..30]

The name of the local domain access point through which this remote resource should be made available. If this attribute is set to "*", the resource is made available through all local domain access points.

TA_STATE:

GET: "{VALid}"

A GET operation retrieves configuration information for the T_DM_IMPORT object. The following states indicate the meaning of a TA_STATE attribute value returned in response to a GET request. States not listed are not returned.

"VALid"	The object exists.

SET: "{NEW | INValid}"

A SET operation updates the configuration information for the selected $\texttt{T_DM_IMPORT}$ object. The following states indicate the meaning of $\texttt{TA_STATE}$ in a SET request. States not listed may not be set.

"NEW"	A new object is created. A state change is allowed in the state "INValid" and results in the state "ACTive".
unset	Modify an existing object. This combination is not allowed in the "INValid" state. A successful return leaves the object state unchanged.
"INValid"	The object is deleted. A state change is allowed in the state "ACTive" and results in the state "INValid".

TA_DMBLOCKTIME: $0 \le num \le 32,767$

Blocktime limit, in seconds, indicating the minimum amount of time a blocking API call will delay before timing out for a particular service. This attribute lets the client know that

(after a specified time in seconds), no reply has been received by the server while the service request is still processing.

If not specified, the default is 0 which indicates that the system-wide BLOCKTIME value specified in the UBBCONFIG RESOURCES section is used for the service.

TA_DMCONV: "{Y | N}"

A boolean value ("Y" or "N") specifying whether this remote resource is conversational.

TA_DMLOAD: 1 <= num <= 32,767

The service load for this remote resource. Interface loads are used for load balancing purposes, that is, queues with higher enqueued workloads are less likely to be chosen for a new request.

TA_DMREMOTENAME: string[1..127]

Specifies the name of this remote resource imported through the remote domain access points. If this attribute is not specified, the name of the remote resource defaults to the name specified in TA_DMRESOURCENAME.

TA_DMROUTINGNAME: string[1..15]

The name of a T_DM_ROUTING object to use for routing criteria for this remote resource ("SERVICE" or "OSPACE").

Attributes available from remote domain access points of TA_DMTYPE=SNAXIOSITPIOSITPX

TA_DMINBUFTYPE: string[0..256]

type[:subtype]—Specifies the input buffer type, optionally followed by subtype, for this remote resource. If this attribute is present, it defines the buffer type [and subtype] accepted. This attribute should be defined for entries of DMRESOURCETYPE="SERVICE" when using SNAX, or when access is permitted to remote domain access points using OSITP or OSITPX with the UDT application context.

TA_DMOUTBUFTYPE: string[0..256]

type[:subtype]—Specifies the output buffer type, optionally followed by subtype, for this remote resource. If this attribute is present, it defines the buffer type [and subtype] output by the service. This attribute should be defined for entries of DMTYPE="SERVICE" when using SNAX, or when access is permitted to remote domain access points using OSITP or OSITPX with the UDT application context.

Attributes available from remote domain access points of TA_DMTYPE=OSITPX

TA_DMAUTOPREPARE: string"{Y | N}"

Allows a single tpcall() involved in a global transaction to this remote service to automatically prepare the call. This optimization reduces the two-phase commit process to a single step. The remote OSITP domain must support this feature. The default is "N".

TA_DMINRECTYPE: string[1..78]

type[:subtype]—Specifies the type, optionally followed by subtype, and in some case the format of the request buffer that this remote service requires. This attribute can be omitted if the local client sends a buffer that is identical in type and structure to the buffer that this remote service expects. If you do not specify TA_DMINRECTYPE, the type of buffer is unchanged.

TA_DMOUTRECTYPE: string[1..78]

type[:subtype]—Specifies the type, optionally followed by subtype, of the buffer sent by this remote service. This attribute is used to enforce stronger type checking.

TA_DMTPSUTTYPE: string"{INTEGER | PRINTABLESTRING}"

Specifies the type of encoding to be performed on the TA_DMREMTPSUT value for this remote service. "INTEGER" and "PRINTABLESTRING" are ASN.1 types. The default is "PRINTABLESTRING".

TA_DMREMTPSUT: string[1..64]

Identifies the TP service user title for the remote system providing this remote service. Some users of OSI TP implementations require this attribute. It is not required for OS 2200 OLTP-TM2200, OpenTI, A Series Open/OLTP, or Oracle eLink OSI TP. If the TA_DMTPSUTTYPE value is "PRINTABLESTRING", the maximum length is 60 characters, which must comply with the ASN.1 type of PRINTABLESTRING. If the TA_DMTPSUTTYPE value is "INTEGER", the maximum length must fit into a LONG. The value must be defined prior to defining the remote TPSUT.

Limitations

None.

T_DM_LOCAL Class Definition

Overview

The T_DM_LOCAL class defines a local domain access point. A local domain access point is used to control access to local services exported to remote domains and to control access to remote services imported from remote domains.

Attribute Table

Table 17 DM_MIB(5): T_DM_LOCAL Class Definition Attribute Table

Attribute	Туре	Permissions	Values	Default
TA_DMACCESSPOINT(r)(k)(*)	string	rw-rr	string[130]	N/A
TA_DMACCESSPOINTID(r)	string	rw-rr	string[130]	N/A
TA_DMSRVGROUP(r)	string	rw-rr	string[130]	N/A
TA_DMTYPE	string	rw-rr	"{TDOMAIN SNAX OSITP OSITPX}"	"TDOMAIN"
TA_STATE(r)	string	rw-rr	GET: "VAL"	N/A
			SET: "{NEW INV}"	N/A
TA_DMAUDITLOG	string	rw-rr	string[1256] Note 3	N/A
TA_DMBLOCKTIME	short	rw-rr	$0 \le num \le 32,767$	TA_BLOCKTIME in T_DOMAIN Note 1
TA_DMTLOGDEV	string	rw-rr	string[1256] Note 3	N/A
TA_DMTLOGNAME	string	rw-rr	string[130]	"DMTLOG"
TA_DMTLOGSIZE	long	rw-rr	1 <= num <= 2048	100
TA_DMMAXRAPTRAN	short	rw-rr	0 <= num <= 32,767	16
TA_DMMAXTRAN	short	rw-rr	0 <= num <= 32,767	TA_MAXGTT in T_DOMAIN Note 2
TA_DMSECURITY	string	rw-rr	"{NONE APP_PW DM_PW DM_USER_PW CLEAR SAFE PRIVATE}"	"NONE"

Table 17 DM_MIB(5): T_DM_LOCAL Class Definition Attribute Table (Continued)

Attribute	Туре	Permissions	Values	Default			
Attributes available when TA_DMTYPE=TDOMAIN:							
TA_DMCONNECTION_POLICY	string	rwxrr	"{ON_DEMAND ON_STARTUP INCOMING_ONLY PERSISTENT_DISCONN ECT}"	"ON_DEMAND"			
TA_DMMAXRETRY	long	rwxrr	$0 <= \mathit{num} <= \mathtt{MAXLONG}$	0			
TA_DMRETRY_INTERVAL	long	rwxrr	0 <= num <= MAXLONG	60			
Attributes available when TA_DMTYPE=TDOMAIN:							
TA_DMCONNPRINCIPALNAME	string	rwxrr	string[0511]	w //			
TA_DMMACHINETYPE	string	rw-rr	string[015]	ν.//			
Attributes available when TA_DMTYPE=SNAX:							
TA_DMBLOB_SHM_SIZE	long	rw-rr	1 <= num <= MAXLONG	1000000			
(r) required when a new object	is created						

⁽r)—required when a new object is created

Attribute Semantics

TA_DMACCESSPOINT: string[1..30]

The name of this <code>T_DM_LOCAL</code> entry—a user-specified local domain access point identifier (logical name) unique within the scope of the <code>T_DM_LOCAL</code> and <code>T_DM_REMOTE</code> access point names in this Domains configuration.

TA_DMACCESSPOINTID: string[1..30]

The identifier of the domain gateway group associated with this local domain access point for purposes of security when setting up connections to remote domains. This identifier is unique across all local and remote domain access points.

⁽k)—a key field for object retrieval

^{(*)—}a required key field for all SET operations on the class

Note 1 Current value of TA_BLOCKTIME in the T_DOMAIN class.

Note 2 Current value of TA_MAXGTT in the T_DOMAIN class.

Note 3 Maximum string length for this attribute is 78 bytes for Oracle Tuxedo 8.0 or earlier.

TA_DMSRVGROUP: string[1..30]

The group name of the domain gateway group (the name provided in the GROUPS section of the TUXCONFIG file) representing this local domain access point. There is a one-to-one relationship between a local domain access point and a gateway server group.

TA_DMTYPE: "{TDOMAIN | SNAX | OSITP | OSITPX}"

The type of domain for this local domain access point: "TDOMAIN" for an Oracle Tuxedo domain, "SNAX" for an SNA domain, "OSITP" for an OSI TP 1.3 domain, or "OSITPX" for an OSI TP 4.0 or later domain. The presence or absence of other attributes depends on the value of this attribute.

Setting TA_DMTYPE="OSITPX" is supported only by Oracle Tuxedo 8.0 or later software.

TA_STATE:

GET: "{VALid}"

A GET operation retrieves configuration information for the T_DM_LOCAL object. The following state indicates the meaning of a TA_STATE attribute value returned in response to a GET request. States not listed are not returned.

"VALid"	The object exists.	

SET: "{NEW | INValid}"

A SET operation updates configuration information for the selected T_DM_LOCAL object. The following states indicate the meaning of a TA_STATE set in a SET request. States not listed may not be set.

"NEW"	A new object is created. This state change is allowed in the state "INValid" and results in the state "VALid".
unset	Modify an existing object. This combination is not allowed in the "INValid" state. A successful return leaves the object state unchanged.
"INValid"	The object is deleted. This state change is allowed in the state "VALid" and results in the state "INValid".

TA_DMAUDITLOG:string[1..256] (up to 78 bytes for Oracle Tuxedo 8.0 or earlier)

The name of the audit log file for this local domain access point.

TA_DMBLOCKTIME: $0 \le num \le 32,767$

Specifies the maximum wait time allowed for a blocking call for this local domain access point. The value is a multiplier of the SCANUNIT parameters specified in the T_DOMAIN object. The value SCANUNIT * TA_BLOCKTIME must be greater than or equal to SCANUNIT and less than 32,768 seconds. If this attribute is not specified, the default is set to the value of the TA_BLOCKTIME attribute specified for the T_DOMAIN object. A blocking timeout condition implies that the affected service request has failed.

Be aware that *interdomain* transactions generate blocking timeout conditions when transaction duration exceeds the value of the TA_DMBLOCKTIME attribute. That is, for an interdomain transaction, if the value of the TA_DMBLOCKTIME attribute is less than (a) the value of the TA_TRANTIME attribute specified for the T_SERVICE object or (b) the timeout value passed in the tpbegin() call to start the transaction, the timeout for the transaction is reduced to the TA_DMBLOCKTIME value. In contrast, for *intradomain* transactions (that is, transactions handled within a single Oracle Tuxedo domain), the value of the TA_BLOCKTIME attribute specified for the T_DOMAIN object has *no* effect on the timeout value of an intradomain transaction.

TA_DMTLOGDEV: string[1..256] (up to 78 bytes for Oracle Tuxedo 8.0 or earlier)

The device (raw slice) or file containing the Domains transaction log (TLOG) for this local domain access point. The TLOG is stored as an Oracle Tuxedo System VTOC table on the device. For reliability, the use of a device (raw slice) is recommended.

If this attribute is not specified, the domain gateway group associated with this local domain access point is not allowed to process requests in transaction mode. Multiple local domain access points for the same machine can share the same Oracle Tuxedo filesystem, but each local domain access point must have its own log (a table in the TA_DMTLOGDEV) named as specified by the TA_DMTLOGNAME keyword.

TA_DMTLOGNAME: string[1..30]

The TLOG name for this local domain access point. If more than one TLOG exists on the same device, each TLOG must have a unique name.

TA_DMTLOGSIZE: 1 <= num <= 2048

The size in pages of the TLOG for this local domain access point. This size is constrained by the amount of space available on the device identified in TA_DMTLOGDEV.

TA_DMMAXRAPTRAN: $0 \le num \le 32,767$

The maximum number of remote domain access points that can be involved in a single transaction for this local domain access point.

```
TA_DMMAXTRAN: 0 \le num \le 32,767
```

The maximum number of simultaneous transactions allowed for this local domain access point. This number must be greater than or equal to the T_DOMAIN:TA_MAXGTT attribute value.

```
TA_DMSECURITY: "{NONE | APP_PW | DM_PW | DM_USER_PW }"
```

The type of security enabled for the domain gateway associated with this local domain access point. This attribute must be set to one of the following values:

"NONE"

No security is enabled.

"APP PW"

Valid only when TA_DMTYPE= "TDOMAIN". Application password-based security is enabled.

"DM_PW"

Valid only when TA_DMTYPE="TDOMAIN" or "OSITPX". Domain password-based security is enabled.

```
"DM_USER_PW"
```

Valid only when TA_DMTYPE="SNAX". Translation of principal names is enabled.

Attributes available when TA_DMTYPE=TDOMAIN

```
TA_DMCONNECTION_POLICY: "{ON_DEMAND | ON_STARTUP | INCOMING_ONLY | PERSISTENT_DISCONNECT}"
```

Specifies the conditions under which the domain gateway associated with this local domain access points tries to establish connections to remote domains. Supported values are "ON_DEMAND", "ON_STARTUP", "INCOMING_ONLY", or

```
"PERSISTENT_DISCONNECT".
```

```
"ON DEMAND"
```

Means that a connection is attempted only when requested by either a client request to a remote service or a dmadmin(1) connect command. The default setting for TA_DMCONNECTION_POLICY attribute is "ON_DEMAND". The "ON_DEMAND" policy provides the equivalent behavior to previous releases, in which the TA_DMCONNECTION_POLICY attribute was not explicitly available. Connection retry processing is not allowed with this policy.

```
"ON_STARTUP"
```

Means that a domain gateway attempts to establish a connection with its remote domains at gateway server initialization time. Remote services for a particular remote domain (that is, services advertised by the domain gateway) are advertised only if a connection is successfully established to the remote domain. Therefore, if

there is no active connection to a remote domain, the remote services are suspended. By default, this connection policy retries failed connections every 60 seconds; however, you can specify a different value for this interval using the TA_DMRETRY_INTERVAL attribute. Also, see the TA_DMMAXRETRY attribute.

"INCOMING ONLY"

Means that a domain gateway does not attempt an initial connection to remote domains upon startup and that remote services are initially suspended. The domain gateway is available for incoming connections from remote domains, and remote services are advertised when the domain gateway receives an incoming connection or an administrative connection (using the dmadmin(1) connect command) is made. Connection retry processing is not allowed when the connection policy is "INCOMING_ONLY".

"PERSISTENT DISCONNECT"

Means that the incoming connections from a remote domain are rejected and the local domain will not attempt to connect to the remote domain. Related remote service is suspended accordingly. Remote services are available until manually changed to another connection policy and an administrative connection (using dmadmin(1) connect command) is made.

TA DMMAXRETRY: $0 \le num \le MAXLONG$

The number of times that the domain gateway associated with this local domain access point tries to establish connections to remote domains. The minimum value is 0 and the maximum is MAXLONG (2147483647). MAXLONG indicates that retry processing is repeated indefinitely, or until a connection is established. For a connection policy of "ON_STARTUP", the default setting for TA_DMMAXRETRY is MAXLONG. Setting this attribute to 0 turns off the automatic retry mechanism. For other connection policies, automatic retries are disabled.

The TA_DMMAXRETRY attribute is valid only when the connection policy is "ON STARTUP".

TA DMRETRY INTERVAL: 0 <= num <= MAXLONG

The number of seconds that the domain gateway associated with this local domain access point waits between automatic attempts to establish a connection to remote domains. The minimum value is 0 and the maximum value is MAXLONG (2147483647). The default is 60. If TA_DMMAXRETRY is set to 0, setting TA_DMRETRY_INTERVAL is not allowed.

This attribute is valid only when the TA_DMCONNECTION_POLICY attribute is set to "ON_STARTUP". For other connection policies, automatic retries are disabled.

Attributes available when TA_DMTYPE=TDOMAIN

TA_DMCONNPRINCIPALNAME: string[0..511]

The connection principal name identifier, which is the principal name used for verifying the identity of the domain gateway associated with this local domain access point when establishing a connection to a remote domain. This attribute applies only to domain gateways of type TDOMAIN running Oracle Tuxedo 7.1 or later software.

The TA_DMCONNPRINCIPALNAME attribute may contain a maximum of 511 characters (excluding the terminating NULL character). If this attribute is not specified, the connection principal name defaults to the TA_DMACCESSPOINTID string for this local domain access point.

For default authentication plug-ins, if a value is assigned to the TA_DMCONNPRINCIPALNAME attribute for this local domain access point, it must be the same as the value assigned to the TA_DMACCESSPOINTID attribute for this local domain access point. If these values do not match, the local domain gateway process will *not* boot, and the system will generate the following userlog(3c) message: ERROR: Unable to

TA_DMMACHINETYPE: string[0..15]

acquire credentials.

Used for grouping domains so that encoding/decoding of messages can be bypassed between the machine associated with this local domain access point and the machines associated with the remote domain access points. This attribute applies only to domain gateways of type TDOMAIN.

If TA_DMMACHINETYPE is not specified, the default is to turn encoding/decoding on. If the value set for the TA_DMMACHINETYPE attribute is the same in both the T_DM_LOCAL and T_DM_REMOTE classes for a connection, data encoding/decoding is bypassed. The value set for TA_DMMACHINETYPE can be any string value up to 15 characters in length. It is used only for comparison.

Attributes available when TA_DMTYPE=SNAX

TA_DMBLOB_SHM_SIZE: 1 <= num <= MAXLONG

Specifies the shared memory allocated to storing binary large object log information specific to this SNAX local domain access point. This attribute applies only to local domain access points and domain gateways of type SNAX.

Limitations

When the Domain gateway administration (GWADM) server supporting the local domain access point specified in the TA_DMLACCESSPOINT attribute is active, you cannot SET the TA_STATE to

INValid or update the following attributes: TA_DMACCESSPOINTID, TA_DMSRVGROUP, TA_DMTYPE, TA_DMTLOGDEV, TA_DMTLOGNAME, TA_DMTLOGSIZE, TA_DMMAXRAPTRAN, TA_DMMAXTRAN, or TA_DMMACHINETYPE.

T_DM_OSITP Class Definition

Overview

The T_DM_OSITP class defines the OSI TP 1.3 protocol related configuration information for a specific local or remote domain access point.

Attribute Table

Table 18 DM MIB(5): T DM OSITP Class Definition Attribute Table

Attribute	Туре	Permissions	Values	Default
TA_DMACCESSPOINT(r)(k)(*)	string	rw-rr	string[130]	N/A
TA_STATE(r)	string	rw-rr	GET: "VAL"	N/A
			SET: "{NEW INV}"	N/A
TA_DMAPT(r)	string	rw-rr	string[178]	N/A
TA_DMAEQ(r)	string	rw-rr	string[178]	N/A
TA_DMNWDEVICE	string	rw-rr	string[178]	N/A
TA_DMACN	string	rw-rr	"{XATMI UDT}"	"XATMI"
TA_DMAPID	short	rw-rr	$0 \le num \le 32767$	N/A
TA_DMAEID	short	rw-rr	$0 \le num \le 32767$	N/A
TA_DMURCH	string	rw-rr	string[030]	N/A
TA_DMMAXLISTENINGEP	short	rw-rr	1 <= num <= 32767	3
TA_DMXATMIENCODING	string	rw-rr	"{CAE PRELIMINARY OLTP_TM2200}"	"CAE"

⁽r) - required when a new object is created

⁽k) - a key field for object retrieval

^{(*) -} a required key field for all SET operations on the class

Attribute Semantics

TA_DMACCESSPOINT: string[1..30]

The local or remote domain access point name for which this entry provides the protocol-specific configuration information. This field matches the domain access point name given in the T_DM_LOCAL or T_DM_REMOTE entry that defines the protocol independent configuration of the domain access point.

TA_STATE:

GET: "{VALid}"

A GET operation retrieves configuration information for the T_DM_OSITP object. The following state indicates the meaning of a TA_STATE attribute value returned in response to a GET request. States not listed are not returned.

"VALid"	The object exists.

SET: "{NEW | INValid}"

A SET operation updates configuration information for the selected $\texttt{T_DM_OSITP}$ object. The following states indicate the meaning of $\texttt{TA_STATE}$ in a SET request. States not listed may not be set.

"NEW"	A new object is created. This state change is allowed in the state "INValid" and results in the state "VALid".
unset	Modify an existing object. This combination is not allowed in the "INValid" state. A successful return leaves the object state unchanged.
"INValid"	The object is deleted. This state change is allowed in the state "VALid" and results in the state "INValid".

TA_DMAPT: string[1..78]

The application process title of this local or remote domain access point in object identifier form.

TA_DMAEQ: string[1..78]

The application entity qualifier of this local or remote domain access point in integer form.

TA_DMNWDEVICE: string[1..78]

Specifies the network device to be used for this local domain access point. This attribute is relevant only when defining a local domain access point; it is ignored for a remote domain access point.

TA_DMACN: "{XATMI | UDT}"

The application context name to use with this local or remote domain access point. When establishing a dialogue to a remote domain access point, the application context name from the remote domain access point is used, if it is present. If it is absent, the application context name from the local domain access point is used. The value "XATMI" selects the use of the X/Open defined XATMI Application Service Element (ASE) and encoding. The value "UDT" selects the use of the ISO/IEC 10026-5 User Data Transfer encoding.

TA DMAPID: 0 <= num <= 32767

This optional attribute defines the application process invocation identifier to be used on this local or remote domain access point.

TA_DMAEID: 0 <= num <= 32767

This optional attribute defines the application entity invocation identifier to be used on this local or remote domain access point.

TA_DMURCH: string[0..30]

Specifies the user portion of the OSI TP recovery context handle for this local domain access point. It may be required by an OSI TP provider in order to perform recovery of distributed transactions after a communications line or system failure.

This attribute is relevant only when defining a local domain access point; it is ignored for a remote domain access point.

TA_DMMAXLISTENINGEP: 0 <= num <= 32767

Specifies the number of endpoints awaiting incoming OSI TP dialogues for this local domain access point. This attribute is relevant only when defining a local domain access point; it is ignored for a remote domain access point.

TA_DMXATMIENCODING: "{CAE | PRELIMINARY | OLTP_TM2200}"

Specifies the version of the XATMI protocol used to communicate with a remote system. This attribute is valid only when describing a remote domain access point. Valid values are:

```
"CAE" (default)
```

"PRELIMINARY" (used with Unisys MCP OLTP systems)

"OLTP_TM2200" (used with Unisys TM 2200 systems)

Limitations

Deleting or updating an instance of this class is not permitted in the following scenarios:

- The instance of the class corresponds to a local domain access point and the domain gateway group associated with the local domain access point is active.
- The instance of the class corresponds to a remote domain access point and the domain gateway group associated with the remote domain access point is active.

On SET operations that add or update an instance of this class, the specific local or remote domain access point specified in the TA_DMACCESSPOINT attribute must exist in the T_DM_LOCAL class or the T_DM_REMOTE class. If the domain access point does not exist, a "not defined" error is returned for the TA_DMACCESSPOINT attribute, and the operation fails.

T_DM_OSITPX Class Definition

Overview

The T_DM_OSITPX class defines the OSI TP 4.0 or later protocol related configuration information for a specific local or remote domain access point. The T_DM_OSITPX class is supported only by Oracle Tuxedo 8.0 or later software.

Attribute Table

Table 19 DM MIB(5): T DM OSITPX Class Definition Attribute Table

Attribute	Туре	Permissions	Values	Default
TA_DMACCESSPOINT(r)(k)(*)	string	rw-rr	string[130]	N/A
TA_STATE(r)	string	rw-rr	GET: "VAL" SET: "{NEW INV}"	N/A N/A
TA_DMAET(r)	string	rw-rr	string[178]	N/A
TA_DMNWADDR(r)	string	rw-rr	string[1631]	N/A

Table 19 DM MIB(5): T DM OSITPX Class Definition Attribute Table (Continued)

Attribute	Туре	Permissions	Values	Default
TA_DMTSEL	string	rw-rr	string[166]	N/A
TA_DMDNSRESOLUTION	string	rw-rr	"{STARTUP RUNTIME}"	"STARTUP"
TA_DMPSEL	short	rw-rr	string[110]	w //
TA_DMSSEL	short	rw-rr	string[134]	w //
TA_DMTAILORPATH	short	rw-rr	string[178]	w #
TA_DMXATMIENCODING	string	rw-rr	"{CAE PRELIMINARY OLTP_TM2200 NATIVE_A_SERIES}"	"CAE"
TA_DMEXTENSIONS	short	rw-rr	string[178]	w #
TA_DMOPTIONS	short	rw-rr	"{SECURITY_SUPPORTED}"	W //

⁽r)—required when a new object is created

Attribute Semantics

TA_DMACCESSPOINT: string[1..30]

The local or remote domain access point name for which this entry provides the protocol-specific configuration information. This field matches the domain access point name given in the T_DM_LOCAL or T_DM_REMOTE entry that defines the protocol-independent configuration of the domain access point.

TA_STATE:

GET: "{VALid}"

A GET operation retrieves configuration information for the T_DM_OSITPX object. The following state indicates the meaning of a TA_STATE attribute value returned in response to a GET request. States not listed are not returned.

|--|

⁽k)—a key field for object retrieval

^{(*)—}a required key field for all SET operations on the class

SET: "{NEW | INValid}"

A SET operation updates configuration information for the selected $\texttt{T_DM_OSITPX}$ object. The following states indicate the meaning of $\texttt{TA_STATE}$ in a SET request. States not listed may not be set.

"NEW"	A new T_DM_OSITPX object is created. This state change is allowed in the state "INValid" and results in the state "VALid".
unset	Modify an existing T_DM_OSITPX object. This combination is not allowed in the "INValid" state. A successful return leaves the object state unchanged.
"INValid"	The T_DM_OSITPX object is deleted. This state change is allowed in the state "VALid" and results in the state "INValid".

TA_DMAET: string[1..78]

The application entity title of this local or remote domain access point. This address must be unique among all hosts communicating in the OSI TP network; it matches the local AE Title on the remote (OLTP) node.

The value of this attribute consists of the application process title as an object identifier form followed by the application entity qualifier as an integer, using the following form: "{object identifier}, {integer qualifier}". The braces are part of the syntax and must be included within the quotes.

TA_DMNWADDR: string[1..631]

The semicolon-separated list of network addresses to use for this local or remote domain access point. A network address may be either an IP address, if using TCP/IP networks, or a DNS name. The network address takes one of the following forms:

```
"#.#.#.#:port_number" IP Address
"//hostname:port_number" DNS Name
"//hostname:port_number;//hostname:port_number; ..."
```

If the port_number component is absent, the default port 102 is used.

For a local domain access point, the value of this attribute contains a semicolon-separated list of up to eight addresses on which to listen for connection requests. For a remote domain access point, the value of this attribute contains the preferred address for the

destination domain followed by up to seven alternative addresses (in preference order) to be tried if the first is unavailable.

TA_DMTSEL: string[1..66]

The Transport Service Access Point address to be used for this local or remote domain access point. The value may be one to 32 ASCII non-control characters (those represented by the hexadecimal numbers 20 to 7E), one to 32 hexadecimal octets preceded by 0x, or "NONE"—the NULL string.

TA_DMDNRESOLUTION: "{STARTUP | RUNTIME}"

Specifies when the DNS name for the network address defined by the TA_DMNWADDR attribute should be resolved for the domain gateway (GWOSITP) associated with this local domain access point. If this attribute is set (or defaulted) to "STARTUP", the resolution of hostname to an actual IP address takes place at gateway startup. If this attribute is set to "RUNTIME", the resolution of hostname to an actual IP address takes place at gateway run time.

This attribute is relevant only when defining a local domain access point; it is ignored for a remote domain access point. On GET calls for remote domain access point instances, this attribute is set to the NULL string.

TA_DMPSEL: string[1..10]

The Presentation Service Access Point address to be used for this local or remote domain access point. Values may be one to four ASCII non-control characters (those represented by the hexadecimal numbers 20 to 7E), one to four hexadecimal octets preceded by 0x, or "NONE" (default).

TA_DMSSEL: string[1..34]

The Session Service Access Point address to be used for this local or remote domain access point. Values may be one to 16 ASCII non-control characters (those represented by the hexadecimal numbers 20 to 7E), one to 16 hexadecimal octets preceded by 0x, or "NONE" (default).

TA_DMTAILORPATH: string[1..78]

Indicates the full pathname of the optional OSI TP tailor file used for tuning the OSI TP stack for this local domain access point. Double quotes are required. If no value is supplied or the value is set to the NULL string, the OSI TP stack will run using defaults for tuning parameters.

This attribute is relevant only when defining a local domain access point; it is ignored for a remote domain access point.

Ta_DMXATMIENCODING: "{CAE | PRELIMINARY | OLTP_TM2200 | NATIVE_A_SERIES}"

Specifies the version of the XATMI protocol used to communicate with a remote system. This attribute is valid only when describing a remote domain access point. Valid values are:

```
"CAE" (default)
```

"PRELIMINARY" (used with Unisys MCP OLTP systems)

"OLTP_TM2200" (used with Unisys TM 2200 systems)

"NATIVE_A_SERIES" (used with Unisys MCP OLTP systems that support this encoding type)

TA_DMEXTENSIONS: string[1..78]

Controls operations for the remote domain associated with this remote domain access point. Valid values are separated by a semicolon (;) and include "ONLINE=N/Y" (Y is the default) and "RdomAssocRetry=nn", where nn is the number of seconds to retry connecting to the online remote domain. This attribute defaults to the RdomAssocRetry tailor parameter if present, or 60 seconds if RdomAssocRetry is not present and nn is not specified.

TA_DMOPTIONS: "{SECURITY_SUPPORTED}"

Indicates optional parameters for this remote domain access point. The "SECURITY_SUPPORTED" value indicates that the remote domain associated with this remote domain access point supports the OSITP security extension. This attribute provides backward compatibility; it is valid only when describing a remote domain access point.

Limitations

Deleting or updating an instance of this class is not permitted in the following scenarios:

- The instance of the class corresponds to a local domain access point and the domain gateway group associated with the local domain access point is active.
- The instance of the class corresponds to a remote domain access point and the domain gateway group associated with the remote domain access point is active.

On SET operations that add or update an instance of this class, the specific local or remote domain access point specified in the TA_DMACCESSPOINT attribute must exist in the T_DM_LOCAL class or the T_DM_REMOTE class. If the domain access point does not exist, a "not defined" error is returned for the TA_DMACCESSPOINT attribute, and the operation fails.

T_DM_PASSWORD Class Definition

Overview

The T_DM_PASSWORD class represents configuration information for interdomain authentication through access points of type TDOMAIN.

Attribute Table

Table 20 DM_MIB(5): T_DM_PASSWORD Class Definition Attribute Table

Attribute	Туре	Permissions	Values	Default
TA_DMLACCESSPOINT(r)(k)(*)	string	rw-rr	string[130]	N/A
TA_DMRACCESSPOINT(r)(k)(*)	string	rw-rr	string[130]	N/A
TA_DMLPWD(r)	string	-w	string[130]	N/A
TA_DMRPWD(r)	string	-w	string[130]	N/A
TA_STATE(r)	string	rw-rr	GET: "VAL"	N/A
			SET: "{NEW INV REC}"	N/A

⁽r)—required when a new object is created

Attribute Semantics

TA_DMLACCESSPOINT: string[1..30]

The name of the local domain access point to which the password applies.

TA_DMRACCESSPOINT: string[1..30]

The name of the remote domain access point to which the password applies.

TA_DMLPWD: string[1..30]

The local password to be used to authenticate connections between the local domain access point identified by TA_DMLACCESSPOINT and the remote domain access point identified by TA_DMRACCESSPOINT.

⁽k)—a key field for object retrieval

^{(*)—}a required key field for all SET operations on the class

TA_DMRPWD: string[1..30]

The remote password to be used to authenticate connections between the local domain access point identified by TA_DMLACCESSPOINT and the remote domain access point identified by TA_DMRACCESSPOINT.

TA STATE:

GET: "{VALid}"

A GET operation retrieves configuration information for the selected T_DM_PASSWORD object. The following state indicates the meaning of a TA_STATE attribute value returned in response to a GET request. States not listed are not returned.

"VALid"	The object exists.	

SET: "{NEW | INValid | RECrypt}"

A SET operation updates configuration information for the selected T_DM_PASSWORD object. The following states indicate the meaning of TA_STATE in a SET request. States not listed may not be set.

"NEW"	A new object is created. A state change is allowed in the state "INValid" and results in the state "VALid".
unset	Modify an existing object. This combination is not allowed in the state "INValid".
"INValid"	The object is deleted. A state change is allowed in the state "VALid" and results in the state "INValid".
"RECrypt"	Re-encrypt all passwords using a new encryption key. Applies to all password instances in the T_DM_PASSWORD classes.

Limitations

Passwords cannot be re-encrypted (SET TA_STATE to "RECrypt") when any domain gateway administration server (GWADM) is running.

T_DM_PRINCIPAL_MAP Class Definition

Overview

The T_DM_PRINCIPAL_MAP class represents configuration information for mapping principal names to and from external principal names across access points of type SNAX.

Attribute Table

Table 21 DM_MIB(5): T_DM_PRINCIPAL_MAP Class Definition Attribute Table

Attribute	Туре	Permissions	Values	Default
TA_DMLACCESSPOINT(r)(k)(*)	string	rw-rr	string[130]	N/A
TA_DMRACCESSPOINT(r)(k)(*)	string	rw-rr	string[130]	N/A
TA_DMPRINNAME(r)(k)(*)	string	rw	string[130]	N/A
TA_DMRPRINNAME(r)(k)(*)	string	rw	string[130]	N/A
TA_DMDIRECTION(k)	string	rw-r	"{IN OUT BOTH}"	"BOTH"
TA_STATE(r)	string	rw-rr	GET:"VAL"	N/A
			SET:"{NEW INV}"	N/A

⁽r)-required when a new object is created

Attribute Semantics

TA_DMLACCESSPOINT: string[1..30]

The local domain access point to which the principal mapping applies.

TA_DMRACCESSPOINT: string[1..30]

The remote domain access point to which the principal mapping applies.

TA_DMPRINNAME: string[1..30]

The local principal name in the principal mapping.

TA_DMRPRINNAME: string[1..30]

The remote principal name in the principal mapping.

⁽k)—a key field for object retrieval

^{(*)—}a required key field for all SET operations on the class

TA_DMDIRECTION: "{IN | OUT | BOTH}"

The direction to which the principal mapping applies.

"IN"

Is INcoming to this Oracle Tuxedo domain through the given remote domain access point and local domain access point.

"OUT"

Is OUTgoing from this Oracle Tuxedo domain through the given local domain access point and remote domain access point.

"BOTH"

Applies to both INcoming and OUTgoing.

TA_STATE:

GET: "{VALid}"

A GET operation retrieves configuration information for the selected T_DM_PRINCIPAL entry. The following state indicates the meaning of a TA_STATE attribute value returned in response to a GET request. States not listed are not returned.

"VALid"	The object exists.

SET: "{NEW | INValid}"

A SET operation updates configuration information for the selected $\texttt{T_DM_PRINCIPAL}$ entry. The following states indicate the meaning of $\texttt{TA_STATE}$ in a SET request. States not listed may not be set.

"NEW"	A new object is created. A state change is allowed in the state "INValid" and results in the state "VALid".
unset	Modify an existing object. This combination is not allowed in the state "INValid".
"INValid"	The object is deleted. A state change is allowed in the state "VALid" and results in the state "INValid".

Limitations

In Oracle Tuxedo release 7.1 or later, the T_DM_PRINCIPAL_MAP class applies only to the SNAX domain gateway type.

T_DM_REMOTE Class Definition

Overview

The T_DM_REMOTE class represents remote domain access point configuration information. Local resources that may be exported through one or more local domain access points are made accessible to a remote domain through a remote domain access point. Similarly, remote resources are imported from a remote domain through a remote domain access point.

Attribute Table

Table 22 DM_MIB(5): T_DM_REMOTE Class Definition Attribute Table

Attribute	Туре	Permissions	Values	Default
TA_DMACCESSPOINT(r)(k)(*)	string	rw-rr	string[130]	N/A
TA_DMACCESSPOINTID(r)	string	rw-rr	string[130]	N/A
TA_DMTYPE(k)	string	rw-rr	"{TDOMAIN SNAX OSITP OSITPX}"	"TDOMAIN"
TA_STATE(r)	string	rw-rr	GET: "VAL"	N/A
			SET: "{NEW INV}"	N/A
TA_DMPRIORITY_TYPE	string	rw-rr	"{LOCAL_RELATIVE LOCAL_ABSOLUTE GLOBAL}"	"LOCAL_ RELATIVE"
TA_DMINPRIORITY	string	rw-rr	-99 <= num <= 100	0 or 50
Attributes available when TA_DM	TYPE=TD	OMAIN OSITPX:		
TA_DMACLPOLICY	string	rwxrr	"{LOCAL GLOBAL}"	"LOCAL"
TA_DMLOCALPRINCIPALNAME	string	rwxrr	string[0511]	W //
Attributes available when TA_DM	TYPE=TD	OMAIN:		
TA_DMCONNPRINCIPALNAME	string	rwxrr	string[0511]	W //

Table 22 DM_MIB(5): T_DM_REMOTE Class Definition Attribute Table (Continued)

Attribute	Туре	Permissions	Values	Default
TA_DMCREDENTIALPOLICY	string	rwxrr	"{LOCAL GLOBAL}"	"LOCAL"
TA_DMMACHINETYPE	string	rw-rr	string[015]	w <i>II</i>
Attributes available when TA_DM	ITYPE=SN	AX OSITPX:		
TA_DMCODEPAGE	string	rw-rr	string[120]	N/A

- (r)-required when a new object is created
- (k)—a key field for object retrieval
- (*)—a required key field for all SET operations on the class

Attribute Semantics

TA_DMACCESSPOINT: string[1..30]

The name of this T_DM_REMOTE entry—a user-specified remote domain access point identifier (logical name) unique within the scope of the T_DM_LOCAL and T_DM_REMOTE access point names in this Domains configuration.

TA_DMACCESSPOINTID: string[1..30]

The identifier for the remote domain associated with this remote domain access point for purposes of security when setting up a connection to the remote domain. This identifier is unique across all local and remote domain access points.

TA_DMTYPE: "{TDOMAIN | SNAX | OSITP | OSITPX}"

The type of domain for this remote domain access point: "TDOMAIN" for an Oracle Tuxedo domain, "SNAX" for an SNA domain, "OSITP" for an OSI TP 1.3 domain, or "OSITPX" for an OSI TP 4.0 or later domain. The presence or absence of other attributes depends on the value of this attribute.

Setting TA_DMTYPE="OSITPX" is supported only by Oracle Tuxedo 8.0 or later software.

TA_STATE:

GET: "{VALid}"

A GET operation retrieves configuration information for the T_DM_REMOTE object. The following state indicates the meaning of a TA_STATE attribute value returned in response to a GET request. States not listed are not returned.

"VALid" The object exists.

SET: "{NEW | INValid}"

A SET operation updates configuration information for the selected $\texttt{T_DM_REMOTE}$ object. The following states indicate the meaning of $\texttt{TA_STATE}$ in a SET request. States not listed may not be set.

"NEW"	A new object is created.
unset	Modify an existing object. This combination is not allowed in the "INValid" state. A successful return leaves the object state unchanged.
"INValid"	The object is deleted.

TA_DMPRIORITY_TYPE = "{LOCAL_RELATIVE | LOCAL_ABSOLUTE | GLOBAL}"

TA_DMINPRIORITY = $-99 \le num \le 100$

Together, the TA_DMPRIORITY_TYPE and TA_DMINPRIORITY attributes specify the message priority handling for this remote domain access point. These attributes are supported by Oracle Tuxedo 8.0 or later software.

For the TA_DMPRIORITY_TYPE attribute, the "LOCAL_RELATIVE" and "LOCAL_ABSOLUTE" values are valid for all remote domain types; the "GLOBAL" value is valid only for remote domains of type TDOMAIN. If not set, the TA_DMPRIORITY_TYPE attribute defaults to "LOCAL_RELATIVE".

TA_DMPRIORITY_TYPE= "LOCAL_RELATIVE" means that the priority associated with a request from this remote domain access point (for example, via the tpsprio call) is not used by the local domain. Instead, the priority of incoming requests from this remote domain access point is set relative to the TA_DMINPRIORITY value; this value may be greater than or equal to -99 (lowest priority) and less than or equal to 99 (highest priority), with 0 being the default. The setting of TA_DMINPRIORITY increments or decrements a service's default priority as follows: up to a maximum of 100 or down to a minimum of 1, depending on its sign, where 100 is the highest priority. For requests to the remote domain access point, the priority associated with a request will accompany the request to the remote domain access point.

TA_DMPRIORITY_TYPE="LOCAL_ABSOLUTE" means that the priority associated with a request from this remote domain access point is not used by the local domain. Instead, the priority of incoming requests from this remote domain access point is set relative to the TA_DMINPRIORITY value; this value may be greater than or equal to 1 (lowest priority) and less than or equal to 100 (highest priority), with 50 being the default. The setting of TA_DMINPRIORITY increments or decrements a service's default priority as follows: up to a maximum of 100 or down to a minimum of 1, depending on its sign, where 100 is the highest priority. For requests to the remote domain access point, the priority associated with a request will accompany the request to the remote domain access point.

TA_DMPRIORITY_TYPE="GLOBAL" means that the priority associated with a request from this remote domain access point is adjusted by the local domain. The priority of incoming requests from this remote domain access point is adjusted relative to the TA_DMINPRIORITY value; this value may be greater than or equal to -99 (lowest priority) and less than or equal to 99 (highest priority), with 0 being the default. If TA_DMINPRIORITY is set, the priority accompanying the incoming request is added to the TA_DMINPRIORITY value to create an absolute priority setting for the incoming request. If TA_DMINPRIORITY is not set or is set to 0, the priority accompanying the incoming request is used *as is* by the local domain. For requests to the remote domain access point, the priority associated with a request will accompany the request to the remote domain access point.

Attributes available when TA_DMTYPE=TDOMAINIOSITPX

TA_DMACLPOLICY: {LOCAL | GLOBAL}

The access control list (ACL) policy for this remote domain access point. This attribute applies only to domain gateways of type TDOMAIN running Oracle Tuxedo 7.1 or later software and domain gateways of type OSITPX running Oracle Tuxedo 8.0 or later software.

LOCAL means that the local domain *replaces* the credential (identity) of any service request received from the remote domain *with* the principal name specified in the TA_DMLOCALPRINCIPALNAME attribute for this remote domain access point. GLOBAL means that the local domain does not replace the credential received with a remote service request; if no credential is received with a remote service request, the local domain forwards the service request to the local service *as is* (which usually fails). If this attribute is not specified, the default is LOCAL.

Note that the TA_DMACLPOLICY attribute controls whether or not the local domain replaces the credential of a service request received from a remote domain with the principal name specified in the TA_DMLOCALPRINCIPALNAME attribute. The TA_DMCREDENTIALPOLICY

attribute is related to this attribute and controls whether or not the local domain removes the credential from a local service request before sending the request to a remote domain.

TA_DMLOCALPRINCIPALNAME: string[0..511]

The local principal name identifier (credential) assigned by the local domain to service requests received from the remote domain when the TA_DMACLPOLICY attribute for this remote domain access point is set (or defaulted) to LOCAL. This attribute applies only to domain gateways of type TDOMAIN running Oracle Tuxedo 7.1 or later software and domain gateways of type OSITPX running Oracle Tuxedo 8.0 or later software.

The TA_DMLOCALPRINCIPALNAME attribute may contain a maximum of 511 characters (excluding the terminating NULL character). If this attribute is not specified, the local principal name defaults to the TA_DMACCESSPOINTID string for this remote domain access point.

Attributes available when TA DMTYPE=TDOMAIN

TA_DMCONNPRINCIPALNAME: string[0..511]

The connection principal name identifier, which is the principal name used for verifying the identity of this remote domain access point when establishing a connection to the local domain access point. This attribute applies only to domain gateways of type TDOMAIN running Oracle Tuxedo 7.1 or later software.

The TA_DMCONNPRINCIPALNAME attribute may contain a maximum of 511 characters (excluding the terminating NULL character). If this attribute is not specified, the connection principal name defaults to the TA_DMACCESSPOINTID string for this remote domain access point.

For default authentication plug-ins, if a value is assigned to the

TA_DMCONNPRINCIPALNAME attribute for this remote domain access point, it must be the same as the value assigned to the TA_DMACCESSPOINTID attribute for this remote domain access point. If these values do not match, any attempt to set up a connection between the local domain gateway and the remote domain gateway will fail, and the system will generate the following userlog(3c) message: ERROR: Unable to initialize administration key for domain domain_name.

TA_DMCREDENTIALPOLICY: {LOCAL | GLOBAL}

The credential policy for this remote domain access point. This attribute applies only to domain gateways of type TDOMAIN running Oracle Tuxedo 8.0 or later software.

LOCAL means that the local domain removes the credential (identity) from a local service request destined for this remote domain access point. GLOBAL means that the local domain

does not remove the credential from a local service request destined for this remote domain access point. If this attribute is not specified, the default is LOCAL.

Note that the TA_DMCREDENTIALPOLICY attribute controls whether or not the local domain removes the credential from a local service request before sending the request to a remote domain. The TA_DMACLPOLICY attribute controls whether or not the local domain replaces the credential of a service request received from a remote domain with the principal name specified in the TA_DMLOCALPRINCIPALNAME attribute.

TA_DMMACHINETYPE: string[0..15]

Used for grouping domains so that encoding/decoding of messages can be bypassed between the machine associated with this remote domain access point and the machine associated with the local domain access point. If TA_DMMACHINETYPE is not specified, the default is to turn encoding/decoding on. If the value set for the TA_DMMACHINETYPE attribute is the same in both the T_DM_LOCAL and T_DM_REMOTE classes for a connection, data encoding/decoding is bypassed. The value set for TA_DMMACHINETYPE can be any string value up to 15 characters in length. It is used only for comparison.

Attributes available when TA DMTYPE=SNAXIOSITPX

TA_DMCODEPAGE: string[1..20]

The name of the default translation tables to use in translating requests and replies sent through this remote domain access point.

Limitations

When any gateway administrative server (GWADM) supporting a local domain access point of the same domain type as this request is active, you cannot SET the TA_STATE to INValid or update the following attributes: TA_DMACCESSPOINTID, TA_DMTYPE, TA_DMMACHINETYPE, or TA_DMCODEPAGE.

You cannot delete an instance of the T_DM_REMOTE class if it is referenced by any instances of the following classes: T_DM_ACL, T_DM_IMPORT, T_DM_OSITP, T_DM_OSITPX, T_DM_ROUTING, or T_DM_TDOMAIN.

T_DM_RESOURCES Class Definition

Overview

The T_DM_RESOURCES class represents Domains-specific configuration information.

Attribute Table

Table 23 DM_MIB(5): T_DM_RESOURCES Class Definition Attribute Table

Attribute	Туре	Permissions	Values	Default
TA_DMVERSION(r)	string	rw-rr	string[130]	N/A

- (r)—required when a new object is created
- (k)—a key field for object retrieval
- (*)—a required key field for all SET operations on the class

Attribute Semantics

TA_DMVERSION: string[1..30]

A user-supplied identifier for the Domains configuration.

Limitations

None.

T_DM_ROUTING Class Definition

Overview

The T_DM_ROUTING class represents routing criteria information for routing requests to a domain through a remote domain access point.

Attribute Table

Table 24 DM_MIB(5): T_DM_ROUTING Class Definition Attribute Table

Attribute	Туре	Permissions	Values	Default
TA_DMROUTINGNAME(r)(k)(*)	string	rw-rr	string[115]	N/A
TA_DMBUFTYPE(r)(k)(*)	string	rw-rr	string[1256]	N/A
TA_DMFIELD(r)	string	rw-rr	string[130]	N/A
TA_DMFIELDTYPE	string	rw-rr	"{CHAR SHORT LONG FLOAT DOUBLE STRING}"	N/A

TADIG 24 DIN INID(J): I DIN NOOTING GIASS DETIIIILIUH ALLITUULG TADI	Table 24	DM	MIB(5): T	DM	ROUTING Class Definition Attribute T	able
--	----------	----	-----------	----	--------------------------------------	------

Attribute	Туре	Permissions	Values	Default
TA_DMRANGES(r)	string	rw-rr	string[14096]	N/A
TA_STATE(r)	string	rw-rr	GET: "VAL"	N/A
			SET: "{NEW INV}"	N/A

- (r)—required when a new object is created
- (k)—a key field for object retrieval
- (*)—a required key field for all SET operations on the class

Attribute Semantics

TA_DMROUTINGNAME: string[1..15]

The name of the routing criteria table entry—an identifier unique within the scope of T_DM_ROUTING entries in the Domains configuration.

TA_DMBUFTYPE: string[1..256]

"type1[:subtype1[,subtype2...]][;type2[:subtype3[,subtype4...]]...]"
List of types and subtypes of data buffers for which this routing entry is valid. A maximum of 32 type/subtype combinations is allowed. The types are restricted to the following: FML, FML32, XML, VIEW, VIEW32, X_C_TYPE, or X_COMMON. No subtype can be specified for type FML, FML32, or XML; subtypes are required for types VIEW, VIEW32, X_C_TYPE, and X_COMMON ("*" is not allowed). Note that subtype names should not contain semicolon, colon, comma, or asterisk characters. Duplicate type/subtype pairs cannot be specified for the same routing criterion name; more than one routing entry can have the same criterion name as long as the type/subtype pairs are unique. If multiple buffer types are specified for a single routing entry, the data types of the routing field for each buffer type must be the same.

TA_DMFIELD: string[1..254]

The name of the field to which routing is applied.

For FML (and FML32) buffer types, TA_DMFIELD contains an FML field name that must be defined in an FML field table. When routing is performed, the field name is retrieved using the FLDTBLDIR and FIELDTBLS (FLDTBLDIR32 and FIELDTBLS32 for FML32) environment variables.

For VIEW (and VIEW32) buffer types, TA_DMFIELD contains a VIEW field name that must be defined in an FML VIEW table. When routing is performed, the field name is retrieved

using the VIEWDIR and VIEWFILES (VIEWDIR32 and VIEWFILES32 for VIEW32) environment variables.

When routing a buffer to its correct remote domain access point, the appropriate table is used to get the data-dependent routing field value within a buffer.

For an XML buffer type, TA_DMFIELD contains either a routing element type (or name) or a routing element attribute name.

The syntax of the TA_DMFIELD attribute for an XML buffer type is as follows:

```
"root_element[/child_element][/child_element]
[/...][/@attribute_name]"
```

The element is assumed to be an XML document or datagram element type. Indexing is not supported. Therefore, the Oracle Tuxedo system recognizes only the first occurrence of a given element type when processing an XML buffer for data-dependent routing. This information is used to get the associated element content for data-dependent routing while sending a message. The content must be a string encoded in UTF-8.

The attribute is assumed to be an XML document or datagram attribute of the defined element. This information is used to get the associated attribute value for data-dependent routing while sending a message. The value must be a string encoded in UTF-8.

The combination of element name and attribute name may contain up to 30 characters.

The type of the routing field can be specified by the TA_DMFIELDTYPE attribute.

```
TA_DMFIELDTYPE: "{CHAR | SHORT | LONG | FLOAT | DOUBLE | STRING}"
```

The type of the routing field specified in the TA_DMFIELD attribute. The type can be CHAR, SHORT, LONG, FLOAT, DOUBLE, or STRING; only one type is allowed. This attribute is required if TA_DMBUFTYPE is XML; it must be absent if TA_DMBUFTYPE is FML, VIEW, X_C_TYPE, or X_COMMON.

```
TA_DMRANGES: string[1..4096]
```

The ranges and associated remote domain access points for the TA_DMFIELD routing field. The format of the string is a comma-separated, ordered list of range/group name pairs. A range/group name pair has the following format:

```
"lower[-upper]:raccesspoint"
```

lower and upper are signed numeric values or character strings in single quotes. lower must be less than or equal to upper. To embed a single quote in a character string value, it must be preceded by two backslashes (for example, 'O\\'Brien'). The value MIN can be used to indicate the minimum value for the data type of the associated field on the

machine. The value MAX can be used to indicate the maximum value for the data type of the associated field on the machine. Thus, "MIN--5" is all numbers less than or equal to -5, and "6-MAX" is all numbers greater than or equal to 6.

The meta-character "*" (wildcard) in the position of a range indicates any values not covered by the other ranges previously seen in the entry. Only one wildcard range is allowed per entry and it should be last (ranges following it are ignored).

A numeric routing field must have numeric range values, and a string routing field must have string range values.

String range values for string, carray, and character field types must be placed inside a pair of single quotes and cannot be preceded by a sign. Short and long integer values are a string of digits, optionally preceded by a plus or minus sign. Floating point numbers are of the form accepted by the C compiler or atof (3): an optional sign, then a string of digits optionally containing a decimal point, then an optional e or E followed by an optional sign or space, followed by an integer.

The raccesspoint parameter indicates the remote domain access point to which the request is routed if the field matches the range. A raccesspoint of "*" indicates that the request can go to any remote domain access point that imports the desired service.

TA STATE:

GET: "{VALid}"

A GET operation retrieves configuration information for the T_DM_ROUTING object. The following state indicates the meaning of a TA_STATE attribute value returned in response to a GET request. States not listed are not returned.

"VALid" The object exists.

SET: "{NEW | INValid}"

A SET operation updates configuration information for the selected T_DM_ROUTING object. The following states indicate the meaning of TA_STATE in a SET request. States not listed may not be set.

"NEW" A new object is created.

unset	Modify an existing object. This combination is not allowed in the "INValid" state. Successful return leaves the object state unchanged.
"INValid"	The object is deleted.

Limitations

You cannot delete an instance of the $\texttt{T}_DM_ROUTING$ class if it is referenced by an instance of the \texttt{T}_DM_IMPORT class.

T_DM_RPRINCIPAL Class Definition

Overview

The T_DM_RPRINCIPAL class represents password configuration information for remote principal names.

Attribute Table

Table 25 DM_MIB(5): T_DM_RPRINCIPAL Class Definition Attribute Table

Attribute	Туре	Permissions	Values	Default
TA_DMRACCESSPOINT(r)(k)(*)	string	rw-rr	string[130]	N/A
TA_DMRPRINNAME(r)(k)(*)	string	rw	string[130]	N/A
TA_DMRPRINPASSWD(r)(*)	string	-W	string[08]	N/A
TA_STATE(r)	string	rw-rr	GET: "VAL"	N/A
			SET: "{NEW INV}"	N/A

⁽r)—required when a new object is created

Attribute Semantics

TA_DMRACCESSPOINT: string[1..30]

The remote domain access point to which the principal is applicable.

⁽k)—a key field for object retrieval

^{(*)—}a required key field for all SET operations on the class

Note: The combination of TA_DMRACCESSPOINT and TA_DMRPRINNAME must be unique within the scope of TA_DM_RPRINCIPAL entries in the Domains configuration.

TA_DMRPRINNAME: string[1..30]

The remote principal name.

Note: The combination of TA_DMRACCESSPOINT and TA_DMRPRINNAME must be unique within the scope of TA_DM_RPRINCIPAL entries in the Domains configuration.

TA_DMRPRINPASSWD: string[0..8]

The remote password to be used for the principal name when communicating through the remote domain access point identified in TA_DMRACCESSPOINT.

TA_STATE:

GET: "{VALid}"

A GET operation retrieves configuration information for the T_DM_RPRINCIPAL object. The following state indicates the meaning of a TA_STATE attribute value returned in response to a GET request. States not listed are not returned.

"VALid" The object exists.

SET: "{NEW | INValid}"

A SET operation updates configuration information for the selected T_DM_RPRINCIPAL object. The following states indicate the meaning of TA_STATE in a SET request. States not listed may not be set.

"NEW"	A new object is created. A state change is allowed in the state "INValid" and results in the state "VALid".
unset	Modify an existing object. This combination is not allowed in state "INValid".
"INValid"	The object is deleted. A state change is allowed in the state "VALid" and results in the state "INValid".

Limitations

In Oracle Tuxedo release 7.1 or later, the T_DM_RPRINCIPAL class applies only to the SNAX domain gateway type.

T_DM_SNACRM Class Definition

Overview

The T_DM_SNACRM class defines the SNA-CRM-specific configuration for the named local domain access point.

Attribute Table

Table 26 DM_MIB(5): T_DM_SNACRM Class Definition Attribute Table

Attribute	Туре	Permissions	Values	Default
TA_DMSNACRM(k)(r)(*)	string	rw-rr	string[130]	N/A
TA_DMLACCESSPOINT(k)(r)	string	rw-rr	string[130]	N/A
TA_STATE(r)	string	rw-rr	GET: "VAL"	N/A
			SET: "{NEW INV}"	N/A
TA_DMNWADDR(r)	string	rw-rr	string[178]	N/A
TA_DMNWDEVICE(r)	string	rw-rr	string[178]	N/A

⁽r)—required when a new object is created

Attribute Semantics

TA_DMSNACRM: string[1..30]

The name of this T_DM_SNACRM entry. TA_DMSNACRM is an identifier unique within the scope of the SNA CRM entries within the Domains configuration used to identify this SNA CRM entry.

TA_DMLACCESSPOINT: string[1..30]

The name of the local domain access point entry with which this SNA CRM is used.

TA_STATE:

```
GET: "{VALid}"
```

A GET operation retrieves configuration information for the T_DM_SNACRM object. The following state indicates the meaning of a TA_STATE attribute value returned in response to a GET request. States not listed are not returned.

⁽k)—a key field for object retrieval

^{(*)—}a required key field for all SET operations on the class

"VALid"	The object exists.	

SET: "{NEW | INValid}"

A SET operation updates configuration information for the selected $\texttt{T_DM_SNACRM}$ object. The following states indicate the meaning of a $\texttt{TA_STATE}$ set in a SET request. States not listed may not be set.

"NEW"	A new object is created. This state change is allowed in the state "INValid" and results in the state "VALid".
unset	Modify an existing entry. This combination is not allowed in the state "INValid".
"INValid"	The object is deleted. This state change is allowed in the state "VALid" and results in the state "INValid".

TA_DMNWADDR: string[1..78]

Specifies the network address for communication between the domain gateway for the local domain access point and the SNA CRM.

TA_DMNWDEVICE: string[1..78]

Specifies the network device to be used for communication between the domain gateway for the local domain access point and the SNA CRM.

Limitations

Deleting or updating an instance of the T_DM_SNACRM class is not permitted if the Domain gateway administration (GWADM) server for the referenced local access point is active.

On SET operations that add or update an instance of this class, the local domain access point specified in the TA_DMLACCESSPOINT must exist in the T_DM_LOCAL class. If the access point does not exist, a "not defined" error is returned for the TA_DMLACCESSPOINT attribute, and the operation fails.

T_DM_SNALINK Class Definition

Overview

The ${\tt T_DM_SNALINK}$ class represents SNAX-specific configuration information for a remote domain access point.

Attribute Table

Table 27 DM_MIB(5): T_DM_SNALINK Class Definition Attribute Table

Attribute	Type	Permissions	Values	Default
TA_DMSNALINK(r)(k)(*)	string	rw-rr	string[130]	N/A
TA_DMSNASTACK(r)(k)	string	rw-rr	string[130]	N/A
TA_DMRACCESSPOINT(r)(k)	string	rw-rr	string[130]	N/A
TA_DMLSYSID(r)	string	rw-rr	string[14]	N/A
TA_DMRSYSID(r)	string	rw-rr	string[14]	N/A
TA_DMLUNAME(r)	string	rw-rr	string[18]	N/A
TA_DMMINWIN(r)	short	rw-rr	0 <= num <= 32767	N/A
TA_DMMODENAME(r)	string	rw-rr	string[18]	N/A
TA_STATE(r)	string	rw-rr	GET: "VAL"	N/A
			SET: "{NEW INV}"	N/A
TA_DMSECTYPE	string	rw-rr	"{LOCAL IDENTIFY VERIFY PERSISTENT MIXIDPE}"	"LOCAL"
TA_DMSTARTTYPE	string	rw-rr	"{AUTO COLD}"	"AUTO"
TA_DMMAXSNASESS	short	rw-rr	$0 \le num \le 32767$	64
TA_DMMAXSYNCLVL	short	rrr	0 <= num <= 2	0

⁽r)—required when a new object is created

⁽k)—a key field for object retrieval

^{(*)—}a required key field for all SET operations on the class

Attribute Semantics

TA_DMSNALINK: string[1..30]

The name of the T_DM_SNALINK entry. An identifier, unique within the scope of the SNA LINK entries within the Domains configuration, used to identify this TA_DMSNALINK entry.

TA_DMSNASTACK: string[1..30]

The name of the SNAX stack entry to be used to reach this remote domain access point.

TA_DMRACCESSPOINT: string[1..30]

Identifies the remote domain access point name for which this entry provides the SNAX configuration data.

TA_DMLSYSID: string[1..4]

The local SYSID to be used when establishing an SNA link to the remote logical unit (LU).

TA_DMRSYSID: string[1..4]

The remote SYSID to be used when establishing an SNA link to the remote LU.

TA_DMLUNAME: string[1..8]

Specifies the LU name associated with the remote domain access point.

TA DMMINWIN: 0 <= num <= 32767

The minimum number of winner sessions to the remote LU.

TA_DMMODENAME: string[1..8]

Specifies the name associated with the session characteristics for sessions to the remote LU.

TA STATE:

GET: "{VALid}"

A GET operation retrieves configuration information for the T_DM_SNALINK object. The following state indicates the meaning of a TA_STATE attribute value returned in response to a GET request. States not listed are not returned.

"VALid" The object exists.

SET: "{NEW | INValid}"

A SET operation updates configuration information for the selected <code>T_DM_SNALINK</code> object. The following states indicate the meaning of a <code>TA_STATE</code> set in a SET request. States not listed may not be set.

"NEW"	A new object is created.			
unset	Modify an existing object. This combination is not allowed in state "INValid".			
"INValid"	The object is deleted.			

TA_DMSECTYPE: "{LOCAL | IDENTIFY | VERIFY | PERSISTENT | MIXIDPE}"

Specifies the type of SNA security to be used on sessions to the remote LU. Valid values for this attribute are "LOCAL", "IDENTIFY", "VERIFY", "PERSISTENT", and "MIXIDPE".

TA_DMSTARTTYPE: "{AUTO | COLD}"

Specifies the type of session start-up for the destination LU. Setting this attribute to "COLD" forces a COLDSTART with the LU. If set to "AUTO", the SNACRM in conjunction with the domain gateway choose whether to COLDSTART or WARMSTART the LU.

TA_DMMAXSNASESS: 0 <= num <= 32767

Specifies maximum number of sessions to establish with the remote LU.

TA DMMAXSYNCLVL: $0 \le num \le 2$

The maximum SYNC LEVEL that can be supported to this remote LU.

Limitations

Deleting or updating an instance of the T_DM_SNALINK class that refers to a T_DM_SNASTACK class instance is not permitted under the following condition: the T_DM_SNASTACK class instance refers to a T_DM_SNACRM class instance that references a local domain access point for which the Domain gateway administration (GWADM) server is active.

On SET operations that add or update an instance of this class:

• The remote domain access point specified in the TA_DMRACCESSPOINT attribute must exist in the T_DM_REMOTE class. If the access point does not exist, a "not defined" error is returned for the TA_DMRACCESSPOINT attribute, and the operation fails.

• The SNA stack reference name specified in the TA_DMSNASTACK attribute must exist in the T_DM_SNASTACK class. If the reference name does not exist, a "not defined" error is returned for the TA_DMSNASTACK attribute, and the operation fails.

T DM SNASTACK Class Definition

Overview 0

The T_DM_SNASTACK class defines an SNA stack to be used by a specific SNA CRM.

Attribute Table

Table 28 DM_MIB(5): T_DM_SNASTACK Class Definition Attribute Table

Attribute	Туре	Permissions	Values	Default
TA_DMSNASTACK $(r)(k)(*)$	string	rw-rr	string[130]	N/A
TA_DMSNACRM(r)(k)	string	rw-rr	string[130]	N/A
TA_DMSTACKTYPE(r)	string	rw-rr	string[130]	N/A
TA_DMLUNAME(r)	string	rw-rr	string[18]	N/A
TA_DMTPNAME(r)	string	rw-rr	string[18]	N/A
TA_DMSTACKPARMS(r)	string	rw-rr	string[1128]	N/A
TA_STATE(r)	string	rw-rr	GET: "VAL"	N/A
			SET: "{NEW INV}"	N/A

⁽r)-required when a new object is created

Attribute Semantics

TA_DMSNASTACK: string[1..30]

The name of this T_DM_SNASTACK entry. TA_DMSNASTACK is an identifier unique within the scope of T_DM_SNASTACK entry names in the Domains configuration.

TA_DMSNACRM: string[1..30]

Identifies the T_DM_SNACRM entry of the SNA CRM in which this SNA protocol stack definition is used.

⁽k)—a key field for object retrieval

^{(*)—}a required key field for all SET operations on the class

TA_DMSTACKTYPE: string[1..30]

Identifies the protocol stack to be used.

TA_DMLUNAME: string[1..8]

Specifies the LU name to be used on sessions established using this stack definition.

TA_DMTPNAME: string[1..8]

Specifies the TP name associated with the SNA stack. A value of "*" means accept any TP name.

TA_DMSTACKPARMS: string[1..128]

Provides protocol stack specific parameters.

TA_STATE:

GET: "{VALid}"

A GET operation retrieves configuration information for the T_DM_SNASTACK object. The following state indicates the meaning of a TA_STATE attribute value returned in response to a GET request. States not listed are not returned.

"VALid"	The object exists.	
---------	--------------------	--

SET: "{NEW | INValid}"

A SET operation updates configuration information for the selected $\texttt{T_DM_SNASTACK}$ object. The following states indicate the meaning of $\texttt{TA_STATE}$ in a SET request. States not listed may not be set.

"NEW"	A new object is created. This state change is allowed in the state "INValid" and results in the state "VALid".
unset	Modify an existing object. This combination is not allowed in the state "INValid".
"INValid"	The object is deleted. This state change is allowed in the state "VALid" and results in the state "INValid".

Limitations

Deleting or updating an instance of this class is not permitted if the instance of the class references a T_DM_SNACRM object which references a local domain access point for which the Domain gateway administration (GWADM) server is active.

On SET operations that add or update an instance of this class, the SNA CRM name specified in the TA_DMSNACRM attribute must exist in the T_DM_SNACRM class. If the name does not exist, a "not defined" error is returned for the TA_DMSNACRM attribute, and the operation fails.

T_DM_TDOMAIN Class Definition

Overview

The T_DM_TDOMAIN class defines the TDomain specific configuration for a local or remote domain access point.

Attribute Table

Table 29 DM MIB(5): T DM TDOMAIN Class Definition Attribute Table

Attribute	Туре	Permissions	Values	Default
TA_DMACCESSPOINT(r)(k)(*)	string	rw-rr	string[130]	N/A
TA_DMNWADDR(r)(k)(*)	string	rw-rr	string[1256] Note 1	N/A
TA_STATE(r)	string	rw-rr	GET: "VAL"	N/A
			SET: "{NEW INV}"	N/A
TA_DMNWDEVICE	string	rw-rr	string[178]	N/A
TA_DMCMPLIMIT	long	rw-rw-r	$0 <= \mathit{num} <= \mathtt{MAXLONG}$	MAXLONG
TA_DMMINENCRYPTBITS	string	rw	" {0 40 56 128 256}" Note 2	" 0 <i>"</i>
TA_DMMAXENCRYPTBITS	string	rw	" {0 40 56 128 256}" Note 2	"128"
TA_DMCONNECTION_POLICY	string	rwxrr	"{LOCAL ON_DEMAND	"LOCAL" Note 3
			ON_STARTUP INCOMING_ONLY	(Also see Note 5)
			PERSISTENT_DISCONNE CT}"	
TA_DMMAXRETRY	long	rwxrr	0 <= num <= MAXLONG	0
TA_DMRETRY_INTERVAL	long	rwxrr	$0 <= num <= {\tt MAXLONG}$	60
TA_DMNW_PROTOCOL	string	rw-rr	"{SSL LLE}"	"LLE"

Table 29 DM MIB(5): T DM TDOMAIN Class Definition Attribute Table (Continued)

Attribute	Туре	Permissions	Values	Default
TA_DMSSL_RENEGOTIATION	long	rwxrr	$0 \le num \le 2147483647$	0
TA_DMTCPKEEPALIVE	string	rwxrr	"{LOCAL NO YES}"	"LOCAL" Note 3 "NO" Note 4
TA_DMKEEPALIVE	long	rwxrr	-1 <= num <= 2147483647	-1 Note 3 0 Note 4
TA_DMKEEPALIVEWAIT	long	rwxrr	0 <= num <= 2147483647	0
TA_DMLACCESSPOINT(r)(k)(*)	string	rw-rr	string[130]	w * "
TA_DMFAILOVERSEQ	short	rw-rr	-1 <= num <= 32767	-1

⁽r)—required when a new object is created

Attribute Semantics

TA_DMACCESSPOINT: string[1..30]

The local or remote domain access point name for which this entry provides the TDomain-specific configuration data.

When Domains link-level failover is in use, more than one T_DM_TDOMAIN class entry can be defined with the same TA DMACCESSPOINT attribute value.

TA_DMNWADDR: string[1..256] (up to 78 bytes for Oracle Tuxedo 8.0 or earlier)

Specifies the network address associated with the access point. For a local domain access point, this attribute supplies the address to be used for listening for incoming connections. For a remote domain access point, this attribute supplies the destination address to be used when connecting to a remote domain access point. The value of this field must be unique across all T_DM_TDOMAIN entries. Table 30 lists the TCP/IP address formats.

⁽k)—a key field for object retrieval

^{(*)—}a required key field for all SET operations on the class

Note 1 Maximum string length for this attribute is 78 bytes for Oracle Tuxedo 8.0 or earlier.

Note 2 Link-level encryption value of 40 bits is provided for backward compatibility.

Note 3 Default for remote domain access points.

Note 4 Default for local domain access points.

Note 5 Default TA_DMCONNECTION_POLICY value for a local domain access point is the TA_DMCONNECTION_POLICY value specified in the T_DM_LOCAL class.

Table 30 Ipv4 and IPv6 Address Formats

IPv4	IPv6
//IP:port	//[IPv6 address]:port
//hostname:port_number	//hostname:port_number
//#.#.#.#:port_number	Hex format is not supported

TA_STATE:

GET: "{VALid}"

A GET operation retrieves configuration information for the T_DM_TDOMAIN object. The following state indicates the meaning of a TA_STATE attribute value returned in response to a GET request. States not listed are not returned.

"VALid" The object exists.

SET: "{NEW | INValid}"

A SET operation updates configuration information for the selected T_DM_TDOMAIN object. The following states indicate the meaning of a TA_STATE set in a SET request. States not listed may not be set.

"NEW"	A new object is created. This state change is allowed in the state "INValid" and results in the state "VALid".
unset	Modify an existing object. This combination is not allowed in state "INValid".
"INValid"	The object is deleted. This state change is allowed in the state "VALid" and results in the state "INValid".

Note: For "INValid" requests to remove a DM_TDOMAIN entry:

• If the entry pertains to a local domain and the GWADM for the local domain is already booted, this request fails.

• If the entry pertains to a remote domain, and connection between the remote domain and the local domain (if specified) is dropped.

After this MIB request, a high priority "dco" request is immediately sent to GWTDOMAIN of the related local domain. The connection is dropped immediately after GWTDOMAIN schedules the "dco" request. All ongoing service requests fail.

```
TA_DMNWDEVICE: string[1..78]
```

Specifies the network device to be used. For a local domain access point, this attribute specifies the device to be used for listening. For a remote domain access point, this attribute specifies the device to be used when connecting to the remote domain access point.

```
TA DMCMPLIMIT: 0 <= num <= MAXLONG
```

Relevant to remote domain access points only. Threshold message at which compression occurs for traffic to this access point.

```
TA_DMMINENCRYPTBITS: "{0 | 40 | 56 | 128 | 256}"
```

Relevant to remote domain access points only. When establishing a connection to this access point, this attribute specifies the minimum level of encryption required. "0" means no encryption, while "40", "56", "128" and "256" specify the encryption length (in bits). If this minimum level of encryption is not met, link establishment fails. The default is "0".

The value of 40 bits is provided for backward compatibility. 256-bit encryption is currently possible only when using SSL.

Note: Modifications to this attribute do not affect established connections.

```
TA_DMMAXENCRYPTBITS: "{0 | 40 | 56 | 128 | 256}"
```

Relevant to remote domain access points only. When establishing a network link to this access point, this attribute specifies the maximum level of encryption allowed. "0" means no encryption, while "40", "56", "128" and "256" specify the encryption length (in bits). The default is "128".

The value of 40 bits is provided for backward compatibility. 256-bit encryption is currently possible only when using SSL.

Note: Modifications to this attribute do not affect established connections.

```
TA_DMCONNECTION_POLICY = "{LOCAL | ON_DEMAND | ON_STARTUP | INCOMING_ONLY | PERSISTENT_DISCONNECT}"
```

Specifies the conditions under which the TDomain gateway associated with this local or remote domain access point tries to establish connections. Supported values are "LOCAL",

"ON_DEMAND", "ON_STARTUP", "INCOMING_ONLY", or "PERSISTENT_DISCONNECT". "LOCAL" is relevant only to remote domain access points.

The TA_DMCONNECTION_POLICY attribute is available in the T_DM_TDOMAIN class when running Oracle Tuxedo 8.1 or later software. Its value in the T_DM_TDOMAIN class for a particular local or remote domain access point takes precedence over its global value in the T_DM_LOCAL class. The ability to override the global connection policy enables you to configure connection policy on a per remote domain basis.

Specifying no connection policy for a *local domain access point* defaults to the global connection policy specified in the T_DM_LOCAL class. If you choose to specify a global connection policy in the T_DM_TDOMAIN class, do not specify a global connection policy in the T_DM_LOCAL class.

"LOCAL"

A connection policy of "LOCAL" means that a remote domain access point accepts the global connection policy specified in the T_DM_LOCAL class. "LOCAL" is the default connection policy for remote domain access points. Excluding "LOCAL", the connection policy value for a remote domain access point takes precedence over the connection policy value for a local domain access point.

"ON_DEMAND"

A connection policy of "ON_DEMAND" means that the TDomain gateway attempts a connection only when requested by either a client request to a remote service or a dmadmin(1) connect command. Connection retry processing is not allowed when the connection policy is "ON_DEMAND".

"ON_STARTUP"

A connection policy of "ON_STARTUP" means that the TDomain gateway attempts to establish a connection at gateway server initialization time. For "ON_STARTUP", the remote services for a particular remote domain (that is, services advertised by the TDomain gateway) are advertised only if a connection is successfully established to the remote domain. Thus, if there is no active connection to the remote domain, the remote services are suspended. By default, this connection policy retries failed connections every 60 seconds, but you can specify a different value for this interval using the TA_DMRETRY_INTERVAL attribute in the T_DM_TDOMAIN class. Also, see the TA_DMMAXRETRY attribute in this class.

"INCOMING_ONLY"

A connection policy of "INCOMING_ONLY" means that the TDomain gateway does not attempt an initial connection upon startup and that remote services are initially suspended. The TDomain gateway is available for incoming connections from a remote domain, and remote services are advertised when the gateway receives an incoming connection or an administrative connection (using the dmadmin(1))

connect command) is made. Connection retry processing is not allowed when the connection policy is "INCOMING_ONLY".

"PERSISTENT DISCONNECT"

A connection policy of "PERSISTENT_DISCONNECT" means that the incoming connections from the remote domain is rejected and the local domain will not attempt to connect to the remote domain. Related remote service is suspended accordingly. The local domain is isolated until it is manually changed to another connection policy. Remote services are available until manually changed to another connection policy and administrative connection (using the dmadmin(1) connect command) is made.

Note: This policy can only used for remote access point MIB setting.

TA DMFAILOVERSEO = $-1 \le num \le 32767$

Specifies or requests failover sequences and primary records for a TDomain session record in the BDMCONFIG file. If a DM_MIB SET request does not specify a TA_DMFAILOVERSEQ value or a DM_MIB SET TA_DMFAILOVERSEQ request is from Tuxedo releases prior to 9.0, the output TDomain session record in the BDMCOMFIG file uses the default FAILOVERSEO = -1.

The record with the lowest FAILOVERSEQ value is the primary record for that TDomain session. There is only one primary record for a TDomain session, all remaining records for the same TDomain session are called secondary/backup records. With the exceptions of NWADDR, NWDEVICE, and FAILOVERSEQ, the primary record is the source for all TDomain session configuration parameters and attributes. All other parameters and attributes listed in secondary/backup records are ignored.

Based on the CONNECTION_POLICY attribute you select, the local domain will try to connect to a TDomain session's primary record. If the primary record has a failover, it will then try to connect to the next sequential secondary/backup record. If all secondary record connections fail, it will retry the primary record information at a later time as determined by RETRY_INTERVAL until MAXRETRY is exhausted.

TA_DMLACCESSPOINT: string[1..30]

Specifies or requests a local domain access point found in the DM_LOCAL section for a TDomain session record in the BDMCONFIG file. The TA_DMLACCESSPOINT parameter is used exclusively to define TDomain session gateways and can contain only one local domain accesspoint as its value.

If a DM_MIB SET request does not specify a TA_DMLACCESSPOINT value or a DM_MIB SET TA_DMLACCESSPOINT request is from Tuxedo releases prior to 9.0, the output TDomain session record in the BDMCOMFIG file uses the default LACCESPOINT = " * ".

Note: DM MIB *does not* allow regular expression use with TA_DMLACCESSPOINT.

TA DMMAXRETRY: 0 <= num <= MAXLONG

The number of times that the TDomain gateway associated with this local or remote domain access point tries to establish a connection. This attribute is available in the <code>T_DM_TDOMAIN</code> class when running Oracle Tuxedo 8.1 or later software, and is valid when the <code>TA_DMCONNECTION_POLICY</code> attribute for this access point is set to "ON_STARTUP". For other connection policies, automatic retries are disabled.

The minimum value for TA_DMMAXRETRY is 0, and the maximum value is MAXLONG (2147483647). MAXLONG, the default, indicates that retry processing will be repeated indefinitely, or until a connection is established.

TA_DMRETRY_INTERVAL: $0 \le num \le MAXLONG$

The number of seconds that the TDomain gateway associated with this local or remote domain access point waits between automatic attempts to establish a connection. This attribute is available in the T_DM_TDOMAIN class when running Oracle Tuxedo 8.1 or later software, and is valid when the TA_DMCONNECTION_POLICY attribute for this access point is set to "ON_STARTUP". For other connection policies, automatic retries are disabled.

The minimum value for TA_DMRETRY_INTERVAL is 0, and the maximum value is MAXLONG (2147483647). The default is 60. If TA_DMMAXRETRY is set to 0, setting TA_DMRETRY_INTERVAL is not allowed.

TA_DMNW_PROTOCOL = "{LLE | SSL | SSL_ONE_WAY}"

Specifies SSL, LLE, or one-way SSL encryption. The default value is "LLE." The SSL option requires the domains at both end of the connection to authenticate each other; the SSL_ONE_WAY option does not.

If SSL_ONE_WAY is set, the domain that *accepts* an SSL connection needs to authenticate itself to the domain that *initiates* the connection using an SSL certificate. The initiating domain *does not* need to authenticate itself to the other domain. This value is mainly intended for use with a CONNECTION_POLICY to INCOMING_ONLY, and should only be set when the domain that accepts incoming connections *does not* need to authenticate connecting domains.

Note: If TA_DMNW_PROTOCOL is not set or set to LLE and TA_DMSSL_RENEGOTIATION is set to a non-zero value, the MIB call prints a warning message; however, the requested values are still set. The MIB operation then returns TAUPDATED or TAOK (unless some other error occurs).

TA_DMSSL_RENEGOTIATION = $0 \le num \le 2147483647$

Specifies the renegotiaton interval (in seconds) for SSL information. It must be greater than or equal to 0 and less than or equal to 2,147,483,647. The default value is 0 (which indicates that no renegotiation takes place).

Changes made to this parameter for a running GWTDOMAIN will take effect during the next renegotiation interval.

Note: If TA_DMNW_PROTOCOL is not set or set to LLE and TA_DMSSL_RENEGOTIATION is set to a non-zero value, the MIB call prints a warning message; however, the requested values are still set. The MIB operation then returns TAUPDATED or TAOK (unless some other error occurs).

TA_DMTCPKEEPALIVE = "{LOCAL | NO | YES}"

Enables TCP-level keepalive for this local or remote domain access point. Supported values are "LOCAL", "NO", or "YES". "LOCAL" is relevant only to remote domain access points.

The TA_DMTCPKEEPALIVE attribute applies only to domain gateways of type TDOMAIN running Oracle Tuxedo 8.1 or later software. Its value for a remote domain access point takes precedence over its value for a local domain access point. The ability to override the local domain access point value enables you to configure TCP-level keepalive on a per remote domain basis.

A value of "LOCAL" means that a remote domain access point accepts the TCP-level keepalive value defined for the local domain access point. "LOCAL" is the default TCP-level keepalive value for remote domain access points.

A value of "NO" means that TCP-level keepalive is disabled for this access point. "NO" is the default TCP-level keepalive value for local domain access points.

A value of "YES" means that TCP-level keepalive is enabled for this access point. When TCP-level keepalive is enabled for a connection, the keepalive interval used for the connection is the system-wide value configured for the operating system's TCP keepalive timer. This interval is the maximum time that the TDomain gateway will wait without receiving any traffic on the connection. If the maximum time is exceeded, the gateway sends a TCP-level keepalive request message. If the connection is still open and the remote TDomain gateway is still alive, the remote gateway responds by sending an acknowledgement. If the local TDomain gateway does not receive an acknowledgement within a fixed period of time of sending the request message, it assumes that the connection is broken and releases any resources associated with the connection.

Not only does TCP-level keepalive keep Oracle Tuxedo interdomain connections open during periods of inactivity, but it also enable TDomain gateways to quickly detect connection failures.

Note: The TA_DMTCPKEEPALIVE and TA_DMKEEPALIVE attributes are *not* mutually exclusive, meaning that you can configure an interdomain connection using both attributes.

TA_DMKEEPALIVE = -1 <= num <= 2147483647

Controls application-level keepalive for this local or remote domain access point. This value must be greater than or equal to -1 and less than or equal to 2147483647. The value -1 is relevant only to remote domain access points.

The TA_DMKEEPALIVE attribute applies only to domain gateways of type TDOMAIN running Oracle Tuxedo 8.1 or later software. Its value for a remote domain access point takes precedence over its value for a local domain access point. The ability to override the local domain access point value enables you to configure application-level keepalive on a per remote domain basis.

A value of -1 means that a remote domain access point accepts the application-level keepalive value defined for the local domain access point. -1 is the default application-level keepalive value for remote domain access points.

A value of 0 means that application-level keepalive is disabled for this access point. 0 is the default application-level keepalive value for local domain access points.

A value greater than or equal to 1 and less than or equal to 2147483647, in milliseconds, currently rounded up to the nearest second by the Domains software, means that application-level keepalive is enabled for this access point. The time that you specify is the maximum time that the TDomain gateway will wait without receiving any traffic on the connection. If the maximum time is exceeded, the gateway sends an application-level keepalive request message. If the connection is still open and the remote TDomain gateway is still alive, the remote gateway responds by sending an acknowledgement. If the local TDomain gateway does not receive an acknowledgement within a configurable period of time (see the TA_DMKEEPALIVEWAIT attribute) of sending the request message, it assumes that the connection is broken and releases any resources associated with the connection.

Not only does application-level keepalive keep Oracle Tuxedo interdomain connections open during periods of inactivity, but it also enable TDomain gateways to quickly detect connection failures.

Note: The TA_DMKEEPALIVE and TA_DMTCPKEEPALIVE attributes are *not* mutually exclusive, meaning that you can configure an interdomain connection using both attributes.

TA DMKEEPALIVEWAIT = $0 \le num \le 2147483647$

Specifies the maximum time for this local or remote domain access point that the TDomain gateway will wait without receiving an acknowledgement to a sent keepalive message. This value must be greater than or equal to 0 and less than or equal to 2147483647, in milliseconds, currently rounded up to the nearest second by the Domains software. The default is 0. This attribute applies only to domain gateways of type TDOMAIN running Oracle Tuxedo 8.1 or later software.

If TA_DMKEEPALIVE is 0 (keepalive disabled) for this access point, setting TA_DMKEEPALIVEWAIT has no effect.

If TA_DMKEEPALIVE is enabled for this access point and TA_DMKEEPALIVEWAIT is set to a value greater than TA_DMKEEPALIVE, the local TDomain gateway will send more than one application-level keepalive message before the TA_DMKEEPALIVEWAIT timer expires. This combination of settings is allowed.

If TA_DMKEEPALIVE is enabled for this access point and TA_DMKEEPALIVEWAIT is set to 0, receiving an acknowledgement to a sent keepalive message is unimportant: any such acknowledgement is ignored by the TDomain gateway. The gateway continues to send keepalive messages every time the TA_DMKEEPALIVE timer times out. *Use this combination of settings to keep an idle connection open through a firewall.*

Limitations

Deleting an instance of this class or updating the TA_DMNWDEVICE attribute of an instance of this class is not permitted in the following scenarios:

- If the instance of the class corresponds to a local domain access point and the Domain gateway administration (GWADM) server for the local access point is active.
- The instance of the class corresponds to a remote domain access point and any TDomain Domain gateway administration (GWADM) server is active.

T_DM_TRANSACTION Class Definition

Overview

The T_DM_TRANSACTION class represents run-time information about transactions that span domains. This object can be used to find out what remote domain access points are involved in the transaction, the parent domain access point, the transaction state, and other information.

For GET operations, the attributes TA_DMTPTRANID, TA_DMTXACCESSPOINT and TA_DMTXNETTRANID may be supplied to select a particular transaction.

Attribute Table

Table 31 DM_MIB(5): T_DM_TRANSACTION Class Definition Attribute Table

Attribute	Type	Permissions	Values	Default
TA_DMLACCESSPOINT(k)(*)	string	rw-rr	string[130]	N/A
TA_DMTPTRANID(k)	string	rw-rr	string[178]	N/A
TA_STATE(r)(k)	string	rwxr-xr	GET: "{ABD ABY ACT COM DEC DON HAB HCO HEU REA UNK}"	N/A
			SET: "INV"	N/A
TA_DMTXACCESSPOINT(k)	string	rrr	string[130]	N/A
TA_DMTXNETTRANID(k)	string	rrr	string[178]	N/A
TA_DMBRANCHCOUNT	long	rrr	0 <= num	N/A
TA_DMBRANCHINDEX	long	rrr	0 <= num	N/A
Per branch attributes:				
TA_DMBRANCHNO	long	rrr	$0 \le num$	N/A
TA_DMRACCESSPOINT	string	rrr	string[130]	N/A
TA_DMNETTRANID	string	rrr	string[178]	N/A

Table 31 DM MIB(5): T DM TRANSACTION Class Definition Attribute Table (Continued)

Attribute	Туре	Permissions	Values	Default
TA_DMBRANCHSTATE	string	rrr	GET: "{ABD ABY ACT COM DEC DON HAB HCO HHZ HMI REA UNK}"	N/A

- (r)—required when a new object is created
- (k)—a key field for object retrieval
- (*)—a required key field for all SET operations on the class

Attribute Semantics

TA_DMLACCESSPOINT: string[1..30]

Name of the local domain access point with which the transaction is associated. This is a required field for GET operations. For SET operations, TA_DMLACCESSPOINT must be specified.

TA_DMTPTRANID: string[1..78]

Transaction identifier returned from tpsuspend(3c) mapped to a string representation. The data in this field should not be interpreted directly by the user except for equality comparison.

TA_STATE:

```
GET: "{ABorteD | ABortonlY | ACTive | COMcalled | DECided | DONe | HABort | HCOmmit | HEUristic | REAdy | UNKnown}"
```

A GET operation retrieves run-time information for the T_DM_TRANSACTION object. The following states indicate the meaning of a TA_STATE attribute value returned in response to a GET request. States not listed are not returned.

"ABorteD"	The transaction is being rolled back.
"ABortonly"	The transaction has been identified for rollback.
"ACTive"	The transaction is active.
"COMcalled"	The transaction has initiated the first phase of commitment.
"DECided"	The transaction has initiated the second phase of commitment.

"DONe"	The transaction has completed the second phase of commitment.
"HABort"	The transaction has been heuristically rolled back.
"HCOmmit"	The transaction has been heuristically committed.
"HEUristic"	The transaction commitment or rollback has completed heuristically. The branch state may give further detail on which branch has completed heuristically.
"REAdy"	The transaction has completed the first phase of a two phase commit. All the participating groups and remote domains have completed the first phase of commitment and are ready to be committed.
"UNKnown"	It was not possible to determine the state of the transaction.

SET: "{INValid}"

A SET operation updates run-time information for the selected T_DM_TRANSACTION object or objects. The following state indicates the meaning of a TA_STATE set in a SET request. States not listed may not be set.

"INValid"	Forget the specified transaction object or objects. This state change is only valid in states "HCOmmit", "HABORT", and "HEURISTIC". If a TA_DMTPTRANID attribute value is not supplied, all heuristic transaction log records for the specified local domain access point are
	forgotten.

TA_DMTXACCESSPOINT: string[1..30]

If the transaction originated from a remote domain, TA_DMTXACCESSPOINT is the name of the remote domain access point through which it originated. If the transaction originated within this domain, TA_DMTXACCESSPOINT is the name of the local domain access point.

TA_DMTXNETTRANID: string[1..78]

If the transaction originated from a remote domain, TA_DMTXNETTRANID is the external transaction identifier received from the remote domain access point through which it originated. If the transaction originated within this domain, TA_DMTXNETTRANID contains the same value as the TA_DMTPTRANID attribute.

Note: This attribute is available only to gateways running Oracle Tuxedo release 7.1 or later, and is set to the NULL string "" for gateways running earlier releases of the Oracle Tuxedo system.

TA DMBRANCHCOUNT: 0 <= num

The number of branches to remote domain access points involved in the transaction. For a domain gateway that does not make branch information available, this value is zero.

TA DMBRANCHINDEX: 0 <= num

The index of the first branch-specific attribute values (TA_DMBRANCHNO, TA_DMRACCESSPOINT, TA_DMNETTRANID, and TA_DMBRANCHSTATE) corresponding to this object.

Per branch attributes

TA_DMBRANCHNO: 0 <= num

The branch number of the participating branch (numbered from zero).

TA_DMRACCESSPOINT: string[1..30]

The name of the remote domain access point for this branch.

TA_DMNETTRANID: string[1..78]

The external transaction identifier used with the remote domain access point for this branch. Some types of domain gateways do not return this information; in this scenario this attribute is set to the empty string. For example, TDomains uses the local transaction identifier in TA_DMTPTRANID for branches to remote domain access points and sets this value to the empty string.

TA DMBRANCHSTATE:

GET: "{ABD | ABY | ACT | COM | DEC | DON | HAB | HCO | HHZ | HMI | REA | UNK}"

A GET operation will retrieve run-time information for the transaction branch (when it is available for a particular domain gateway type).

"ABorteD"	The transaction branch is being rolled back.
"ABortonlY"	The transaction branch has been identified for rollback.
"ACTive"	The transaction branch is active.
"COMcalled"	The transaction branch has initiated the first phase of commitment.

"DECided"	The transaction branch has initiated the second phase of commitment.
"DONe"	The transaction branch has completed the second phase of commitment.
"HABort"	The transaction has been heuristically rolled back.
"HCOmmit"	The transaction has been heuristically committed.
"Heuristic HaZard"	Communications for the transaction branch failed, and it has not been determined if rollback completed successfully.
"Heuristic MIxed"	The commitment or rollback for the transaction branch has completed and the remote domain has reported that the state of some of the resources used for the commitment or rollback is not consistent with the outcome of the transaction.
"REAdy"	The transaction has completed the first phase of a two-phase commit. All the participating groups and remote domains have completed the first phase of commitment and are ready to be committed.
"UNKnown"	The state of the transaction could not be determined.

Note: This attribute is available only to gateways running Oracle Tuxedo release 7.1 or later, and is set to "UNKnown" for gateways running earlier releases of the Oracle Tuxedo system.

Limitations

This object is never explicitly created by the administrator; it comes into existence when the application starts a multi-domain transaction. The only action an administrator can perform on this object is to set its state to "INValid", which has the effect of causing the transaction to forget heuristic transaction log records. No other attributes are writable. When a transaction state is set to "INValid", the state in the returned buffer is that of the transaction before the heuristic transaction log records are forgotten, not after.

On GET and SET operations, a specific local domain access point must be specified for the TA DMLACCESSPOINT attribute.

On GET and SET operations, the Domain gateway administration (GWADM) server for the local access point identified in the TA_DMLACCESSPOINT attribute must be active. Otherwise, a "not defined" error is returned.

DM MIB(5) Additional Information

Files

```
${TUXDIR}/include/tpadm.h
${TUXDIR}/udataobj/tpadm
```

See Also

```
tpacall(3c), tpalloc(3c), tpcall(3c), tpdequeue(3c), tpenqueue(3c),
tpgetrply(3c), tprealloc(3c), Introduction to FML Functions, Fadd, Fadd32(3fml),
Fchg, Fchg32(3fml), Ffind, Ffind32(3fml), MIB(5), TM_MIB(5)
```

Administering an Oracle Tuxedo Application at Run Time

Setting Up an Oracle Tuxedo Application

Programming an Oracle Tuxedo ATMI Application Using C

Programming an Oracle Tuxedo ATMI Application Using FML

EVENTS(5)

Name

EVENTS—List of system-generated events

Description

The System Event Monitor feature detects and reports certain predefined events, primarily failures, that a system operator should be aware of. Each event report is an FML32 buffer containing generic fields that describe the event plus other fields that describe the object associated with the event.

The Oracle Tuxedo system periodically checks system capacities. If the system finds that a resource is exhausted or near capacity, it posts a system WARN or ERROR event. The system will continue to post these events until the condition subsides.

This reference page first defines the generic event reporting fields, and then lists all system events detected in the current Oracle Tuxedo release. System event names begin with a dot (.).

Limitations

Event reporting is currently limited to classes defined in TM_MIB(5) and the T_DM_CONNECTION class defined in DM_MIB(5). Event reporting uses the MIB information base. See MIB(5) and TM_MIB(5) for a definition and the availability of "local attributes," and be aware that the availability of a local attribute depends on the state of communication within the application's network.

It is possible that the system will not post an event related to a system capacity limit (for example, .SysMachineFullMaxgtt) if the condition only exists for a very short period of time.

Generic Event Reporting Fields

```
TA OPERATION: string
```

The literal string EVT, which identifies this buffer as an event report notification.

```
TA EVENT NAME: string
```

A string that uniquely identifies this event. All system-generated events begin with .Sys.

```
TA_EVENT_SEVERITY: string
```

The string ERROR, WARN, or INFO, to indicate the severity of this event.

```
TA_EVENT_LMID: string
```

A string identifying the machine where the event was detected.

TA_EVENT_TIME: long

A long integer containing the event detection time, in seconds, according to the clock on the machine where detection took place.

TA_EVENT_USEC: long

A long integer containing the event detection time, in microseconds, according to the clock on the machine where detection took place. While the units of this value will always be microseconds, the actual resolution depends on the underlying operating system and hardware.

TA_EVENT_DESCRIPTION: string

A one-line string summarizing the event.

TA_CLASS: string

The class of the object associated with the event. Depending on TA_CLASS, the event notification buffer will contain additional fields specific to an object of this class.

TA_ULOGCAT: string

Catalog name from which the message was derived, if any.

TA_ULOGMSGNUM: num

Catalog message number, if the message was derived from a catalog.

Event Lists

T_ACLPERM Event List

.SysAclPerm

INFO: .SysACLPerm: system ACL permission change

T_DOMAIN Event List

.SysResourceConfig

INFO: .SysResourceConfig: system configuration change

.SysLicenseInfo

INFO: .SysLicenseInfo: reached 100% of Tuxedo System Binary Licensed User Count, DBBL/BBL lockout canceled

.SysLicenseInfo: reached 90% of Tuxedo System Binary

Licensed User Count

.SysLicenseInfo: reached 90% of Tuxedo System Binary Licensed User Count, DBBL/BBL lockout canceled

.SysLicenseInfo: reached below 90% of Tuxedo System Binary Licensed User Count, DBBL/BBL lockout canceled

SysLicenseWarn

WARN: .SysLicenseWarn: reached 100% of Tuxedo System Binary Licensed User Count

SysLicenseError

ERROR: .SysLicenseError: exceeded 110% of Tuxedo System
Licensed User Count, DBBL/BBL lockout occurs,
no new clients can join the application

.SysLicenseError: exceeded 110% of Tuxedo System Binary Licensed User Count, %hour, %minutes, %seconds left before DBBL/BBL lockout occurs

T_DM_CONNECTION Event List

.SysConnectionSuccess

INFO: .SysConnectionSuccess: Connection successful between %TA_DMLACCESSPOINT and %TA_DMRACCESSPOINT

.SysConnectionConfig

INFO: .SysConnectionConfig: Configuration change for connection between %TA_DMLACCESSPOINT and %TA_DMRACCESSPOINT

.SysConnectionDropped

INFO: .SysConnectionDropped: Connection dropped between %TA_DMLACCESSPOINT and %TA_DMRACCESSPOINT

.SysConnectionFailed

INFO: .SysConnectionFailed: Connection failed between %TA_DMLACCESSPOINT and %TA_DMRACCESSPOINT

T GROUP Event List

.SysGroupState

INFO: .SysGroupState: system configuration change

T MACHINE Event List

.SysMachineBroadcast

WARN: .SysMachineBroadcast: %TA_LMID broadcast delivery failure

•SysMachineConfig

INFO: .SysMachineConfig: %TA_LMID configuration change

•SysMachineFullMaxaccessers

WARN: .SysMachineFullMaxaccessers: %TA_LMID capacity limit

•SysMachineFullMaxconv

WARN: .SysMachineFullMaxconv: %TA_LMID capacity limit

.SysMachineFullMaxgtt

WARN: .SysMachineFullMaxgtt: %TA_LMID capacity limit

.SysMachineFullMaxwsclients

WARN: .SysMachineFullMaxwsclients: %TA_LMID capacity limit

.SysMachineMsgq

WARN: .SysMachineMsgq: %TA_LMID message queue blocking

.SysMachinePartitioned

ERROR: .SysMachinePartitioned: %TA_LMID is partitioned

.SysMachineSlow

WARN: .SysMachineSlow: %TA_LMID slow responding to DBBL

.SysMachineState

INFO: .SysMachineState: %TA_LMID state change to %TA_STATE

•SysMachineUnpartitioned

ERROR: .SysMachinePartitioned: %TA_LMID is unpartitioned

T_BRIDGE Event List

.SysNetworkConfig

 $\label{eq:info:maps} \begin{tabular}{ll} INFO: .SysNetworkConfig: $TA_LMID[0]->$TA_LMID[1] & configuration change \\ \end{tabular}$

.SysNetworkDropped

ERROR: .SysNetworkDropped: %TA_LMID[0]->%TA_LMID[1] connection
dropped

.SysNetworkFailure

ERROR: .SysNetworkFailure: %TA_LMID[0]->%TA_LMID[1] connection
failure

•SysNetworkFlow

WARN: .SysNetworkFlow: %TA_LMID[0]->%TA_LMID[1] flow control

.SysNetworkState

INFO: .SysNetworkState: %TA_LMID[0]->%TA_LMID[1] state change to
%TA_STATE

T_SERVER Event List

.SysServerCleaning

 $\tt ERROR:$.SysServerCleaning: %TA_SERVERNAME, group %TA_SRVGRP, id %TA_SRVID server cleaning

SysServerConfig

INFO: .SysServerConfig: %TA_SERVERNAME, group %TA_SRVGRP, id %TA_SRVID
configuration change

•SvsServerDied

ERROR: .SysServerDied: %TA_SERVERNAME, group %TA_SRVGRP, id %TA_SRVID server died

.SysServerInit

ERROR: .SysServerInit: %TA_SERVERNAME, group %TA_SRVGRP, id %TA_SRVID server initialization failure

•SysServerMaxgen

ERROR: .SysServerMaxgen: %TA_SERVERNAME, group %TA_SRVGRP, id %TA_SRVID server exceeded MAXGEN restart limit

.SysServerRestarting

 $\tt ERROR:$.SysServerRestarting: %TA_SERVERNAME, group %TA_SRVGRP, id %TA_SRVID server restarting

.SysServerState

INFO: .SysServerState: %TA_SERVERNAME, group %TA_SRVGRP, id %TA_SRVID
state change to %TA_STATE

•SysServerTpexit

ERROR: .SysServerTpexit: %TA_SERVERNAME, group %TA_SRVGRP, id %TA_SRVID server requested TPEXIT

T SERVICE Event List

.SysServiceTimeout

ERROR: .SysServiceTimeout: %TA_SERVERNAME, group %TA_SRVGRP, id %TA_SRVID server killed due to a service timeout

T CLIENT Event List

.SysClientConfig

 ${\tt INFO: .SysClientConfig: User $TA_USRNAME on $TA_LMID configuration change}$

.SysClientDied

WARN: .SysClientDied: User %TA_USRNAME on %TA_LMID client died

•SysClientSecurity

WARN: .SysClientSecurity: User %TA_USRNAME on %TA_LMID authentication failure

.SysClientState

INFO: .SysClientState: User $TA_USRNAME on TA_LMID state change to <math display="inline">TA$ STATE

T_TRANSACTION Event List

.SysTransactionHeuristicAbort

.SysTransactionHeuristicCommit

T_EVENT Event List

•SysEventDelivery

 ${\tt ERROR:}$.SysEventDelivery: System Event Monitor delivery failure on ${\tt TA\ LMID}$

.SysEventFailure

 ${\tt ERROR:}$.SysEventFailure: System Event Monitor subsystem failure on ${\tt TA_LMID}$

Files

\${TUXDIR}/udataobj/evt_mib

See Also

MIB(5), TM_MIB(5), DM_MIB(5)

EVENT_MIB(5)

Name

EVENT_MIB—Management Information Base for EventBroker

Synopsis

```
#include <tpadm.h>
#include <fml32.h>
#include <evt_mib.h>
```

Description

The Oracle Tuxedo EventBroker MIB defines the set of classes through which the EventBroker can be managed.

EVENT_MIB(5) should be used in combination with the generic MIB reference page, MIB(5), to format administrative requests and interpret administrative replies. Requests formatted as described in MIB(5) and a component MIB reference page may be used to request an administrative service using any one of a number of existing ATMI interfaces in an active application. For additional information pertaining to all EVENT_MIB(5) class definitions, see EVENT_MIB(5) Additional Information on page 191.

EVENT_MIB consists of the following classes.

Table 32 EVENT_MIB Classes

Class Name	Attributes
T_EVENT_CLIENT	Subscriptions that trigger unsolicited notification
T_EVENT_COMMAND	Subscriptions that trigger system commands
T_EVENT_QUEUE	Subscriptions for queue-based notification
T_EVENT_SERVICE	Subscriptions for server-based notification
T_EVENT_USERLOG	Subscriptions for writing userlog messages
T	

Each object in these classes represents a single subscription request.

The pattern expression of TA_EVENT_EXPR in each class determines whether it is a SYSTEM EVENT request or an USER EVENT request. The determination on which one to query is made as follows:

- A basic GET request without TA_EVENT_EXPR or TA_EVENT_SERVER specified will always go to the SYSTEM EVENT request and will not return USER EVENT request.
- A GET request with TA_EVENT_EXPR specified but not TA_EVENT_SERVER will go to the SYSTEM EVENT request if the expressions starts with "\.". Otherwise, it will go to the USER EVENT request.
- A GET request with TA_EVENT_SERVER specified with a value of "SYSTEM" will go to the SYSTEM EVENT request. A value of "USER" will direct the request to the USER EVENT.

FML32 Field Tables

The field table for the attributes described in this reference page is found in the file udataobj/evt_mib (relative to the root directory of the Oracle Tuxedo system software). The directory \${TUXDIR}/udataobj should be included by the application in the colon-separated list specified by the FLDTBLDIR32 environment variable and the field table name evt_mib should be included in the comma-separated list specified by the FIELDTBLS32 environment variable.

T EVENT CLIENT Class Definition

Overview

The T_EVENT_CLIENT class represents a set of subscriptions registered with the EventBroker for client-based notification.

When an event is detected, it is compared to each T_EVENT_CLIENT object. If the event name matches the value in TA_EVENT_EXPR and the optional filter rule is TRUE, the event buffer is sent to the specified client's unsolicited message handling routine.

Attribute Table

Table 33 T_EVENT_CLIENT Class Definition Attribute Table

Attribute	Туре	Permissions	Values	Default
TA_EVENT_EXPR(r) (*)	string	RRR	string[1255]	N/A
$ exttt{TA_EVENT_FILTER}(k)$	string	RRR	string[1255]	none
${\tt TA_EVENT_FILTER_BINARY}(k)$	carray	RRR	carray[164000]	none
TA_STATE(r)	string	R-xR-xR-x	GET: ACT	N/A
			SET: {NEW INV}	N/A
TA_CLIENTID(r)(*)	string	RRR	string[178]	N/A

⁽k)—a key field for object retrieval

Check MIB (5) for an explanation of Permissions.

Attribute Semantics

```
TA_EVENT_EXPR: string[1..255]
```

Event pattern expression. This expression, in regular expression format, controls which event names match this subscription.

```
TA_EVENT_FILTER: string[1..255]
```

Event filter expression. This expression, if present, is evaluated with respect to the posted buffer's contents. It must evaluate to TRUE or this subscription is not matched.

```
TA_EVENT_FILTER_BINARY: carray[1..64000]
```

Event filter expression, in binary (carray) format. Same as TA_EVENT_FILTER, but may contain arbitrary binary data. Only one of TA_EVENT_FILTER or TA_EVENT_FILTER_BINARY may be specified.

TA_STATE:

GET: ACTive

A GET operation will retrieve configuration information for the matching T_EVENT_CLIENT object(s).

⁽r)—the field is required when a new object is created

^{(*)—}GET/SET key, one or more required for SET operations

SET: {NEW | INValid}

A SET operation will update configuration information for the T_EVENT_CLIENT object. The following states indicate the meaning of a TA_STATE set in a SET request. States not listed may not be set.

NEW	Create T_EVENT_CLIENT object. Successful return leaves the object in the ACTive state.
INValid	Delete T_EVENT_CLIENT object. Successful return leaves the object in the INValid state.

TA_CLIENTID: string[1..78]

Send an unsolicited notification message to this client when a matching event is detected.

T_EVENT_COMMAND Class Definition

Overview

The T_EVENT_COMMAND class represents a set of subscriptions registered with the EventBroker that trigger execution of system commands. When an event is detected, it is compared to each T_EVENT_COMMAND object. If the event name matches the value in TA_EVENT_EXPR and the optional filter rule is TRUE, the event buffer is formatted and passed to the system's command interpreter.

Attribute Table

Table 34 T_EVENT_COMMAND Class Definition Attribute Table

Attribute	Type	Permissions	Values	Default
TA_EVENT_EXPR(r) (*)	string	R	string[1255]	N/A
${ t TA}_{ t EVENT}_{ t FILTER}(k)$	string	R	string[1255]	none
${\tt TA_EVENT_FILTER_BINARY}(k)$	carray	R	carray[164000]	none
TA_STATE(r)	string	R-x	GET: ACT	N/A
			SET: {NEW INV}	N/A

Table 34 T_EVENT_COMMAND Class Definition Attribute Table

Attribute	Туре	Permissions	Values	Default
TA_COMMAND(r) (*)	string	R	string[1255]	N/A

- (k)—a key field for object retrieval
- (r)—the field is required when a new object is created
- (*)—GET/SET key, one or more required for SET operations

Check MIB (5) for an explanation of Permissions.

Attribute Semantics

TA_EVENT_EXPR: string[1..255]

Event pattern expression. This expression, in regular expression format, controls which event names match this subscription.

TA_EVENT_FILTER: string[1..255]

Event filter expression. This expression, if present, is evaluated with respect to the posted buffer's contents. It must evaluate to TRUE or this subscription is not matched.

TA_EVENT_FILTER_BINARY: carray[1..64000]

Event filter expression, in binary (carray) format. Same as TA_EVENT_FILTER, but may contain arbitrary binary data. Only one of TA_EVENT_FILTER or TA_EVENT_FILTER_BINARY may be specified.

TA_STATE:

GET: ACTive

A GET operation will retrieve configuration information for the matching T_EVENT_COMMAND object(s).

SET: {NEW | INValid}

A SET operation will update configuration information for the T_EVENT_COMMAND object. The following states indicate the meaning of a TA_STATE set in a SET request. States not listed may not be set.

NEW	Create T_EVENT_COMMAND object. Successful return leaves the object in the ACTive state.
INValid	Delete T_EVENT_COMMAND object. Successful return leaves the object in the INValid state.

TA_COMMAND: string[1..255]

Execute this system command when an event matching this object is detected. For UNIX system platforms, the command is executed in the background using system(3).

T_EVENT_QUEUE Class Definition

Overview 0

The <code>T_EVENT_QUEUE</code> class represents a set of subscriptions registered with the EventBroker for queue-based notification. When an event is detected, it is compared to each <code>T_EVENT_QUEUE</code> object. If the event name matches the value in <code>TA_EVENT_EXPR</code> and the optional filter rule is TRUE, the event buffer is stored in the specified reliable queue.

Attribute Table

Table 35 T EVENT QUEUE Class Definition Attribute Table

Attribute	Туре	Permissions	Values	Default
TA_EVENT_EXPR(r) (*)	string	R	string[1255]	N/A
TA_EVENT_FILTER(k)	string	R-x	string[1255]	none
${\tt TA_EVENT_FILTER_BINARY}(k)$	carray	R-x	carray[164000]	none
TA_STATE(r)	string	R-x	GET: ACT	N/A
			SET: {NEW INV}	N/A

Table 35 T EVENT QUEUE Class Definition Attribute Table

Attribute	Туре	Permissions	Values	Default
TA_QSPACE(r)(*)	string	R	string[115]	N/A
TA_QNAME (r) (*)	string	R	string[1127]	N/A
TA_QCTL_QTOP	short	R-x	short	0
TA_QCTL_BEFOREMSGID	short	R-x	short	0
TA_QCTL_QTIME_ABS	short	R-x	short	0
TA_QCTL_QTIME_REL	short	R-x	short	0
TA_QCTL_DEQ_TIME	short	R-x	short	0
TA_QCTL_PRIORITY	short	R-x	short	0
TA_QCTL_MSGID	string	R-x	string[131]	none
${\tt TA_QCTL_CORRID}(k)$	string	R-x	string[131]	none
TA_QCTL_REPLYQUEUE	string	R-x	string[1127]	none
TA_QCTL_FAILUREQUEUE	string	R-x	string[1127]	none
TA_EVENT_PERSIST	short	R-x	short	0
TA_EVENT_TRAN	short	R-x	short	0

⁽k)—a key field for object retrieval

Check MIB (5) for an explanation of Permissions.

Attribute Semantics

TA_EVENT_EXPR: string[1..255]

Event pattern expression. This expression, in regular expression format, controls which event names match this subscription.

TA_EVENT_FILTER: string[1..255]

Event filter expression. This expression, if present, is evaluated with respect to the posted buffer's contents. It must evaluate to TRUE or this subscription is not matched.

TA_EVENT_FILTER_BINARY: carray[1..64000]

Event filter expression, in binary (carray) format. Same as TA_EVENT_FILTER, but may contain arbitrary binary data. Only one of TA_EVENT_FILTER or TA_EVENT_FILTER_BINARY may be specified.

⁽r)—the field is required when a new object is created

^{(*)—}GET/SET key, one or more required for SET operations

TA_STATE:

GET: ACTive

A GET operation will retrieve configuration information for the matching T_EVENT_QUEUE object(s).

SET: {NEW | INValid}

A SET operation will update configuration information for the T_EVENT_QUEUE object. The following states indicate the meaning of a TA_STATE set in a SET request. States not listed may not be set.

NEW	Create T_EVENT_QUEUE object. Successful return leaves the object in the ACTive state.
INValid	Delete T_EVENT_QUEUE object. Successful return leaves the object in the INValid state.

TA_QSPACE: string[1..15]

Enqueue a notification message to a reliable queue in this queue space when a matching event is detected.

TA_QNAME: string[1..127]

Enqueue a notification message to this reliable queue when a matching event is detected.

TA_QCTL_QTOP: short

This value, if present, is passed in to tpenqueue()'s TPQCTL control structure to request notification via the /Q subsystem with the message to be placed at the top of the queue.

TA_QCTL_BEFOREMSGID: short

This value, if present, is passed in to tpenqueue()'s TPQCTL control structure to request notification via the /Q subsystem with the message to be placed on the queue ahead of the specified message.

TA_QCTL_QTIME_ABS: short

This value, if present, is passed in to tpenqueue()'s TPQCTL control structure to request notification via the /Q subsystem with the message to be processed at the specified time.

TA_QCTL_QTIME_REL: short

This value, if present, is passed in to tpenqueue()'s TPQCTL control structure to request notification via the /Q subsystem with the message to be processed relative to the dequeue time.

TA_QCTL_DEQ_TIME: short

This value, if present, is passed in to tpenqueue ()'s TPQCTL control structure.

TA OCTL PRIORITY: short

This value, if present, is passed in to tpenqueue ()'s TPQCTL control structure.

TA_OCTL_MSGID: string[1..31]

This value, if present, is passed in to tpenqueue()'s TPQCTL structure.

TA_QCTL_CORRID: string[1..31]

This value, if present, is passed in to tpenqueue()'s TPQCTL control structure.

TA_QCTL_REPLYQUEUE: string[1..127]

This value, if present, is passed in to tpenqueue()'s TPQCTL control structure.

TA_QCTL_FAILUREQUEUE: string[1..127]

This value, if present, is passed in to tpenqueue()'s TPQCTL control structure.

TA_EVENT_PERSIST: short

If non-zero, do not cancel this subscription if the designated queue is no longer available.

TA_EVENT_TRAN: short

If non-zero and the client's tppost() call is transactional, include the tpenqueue() call in the client's transaction.

T_EVENT_SERVICE Class Definition

Overview

The T_EVENT_SERVICE class represents a set of subscriptions registered with the EventBroker for service-based notification. When an event is detected, it is compared to each T_EVENT_SERVICE object. If the event name matches the value in TA_EVENT_EXPR and the optional filter rule is TRUE, the event buffer is sent to the specified Oracle Tuxedo service routine.

Attribute Table

Table 36 T EVENT SERVICE Class Definition Attribute Table

Attribute	Туре	Permissions	Values	Default
TA_EVENT_EXPR(r) (*)	string	RRR	string[1255]	N/A
TA_EVENT_FILTER(\mathbf{k})	string	RRR	string[1255]	none
${\tt TA_EVENT_FILTER_BINARY}(k)$	carray	RRR	carray[164000]	none
TA_STATE(r)	string	R-xR-xR-x	GET: ACT	N/A
			SET: {NEW INV}	N/A
TA_SERVICENAME(r)(*)	string	RRR	string[1127]	N/A
TA_EVENT_PERSIST	short	R-xR-xR-x	short	0
TA_EVENT_TRAN	short	R-xR-xR-x	short	0

⁽k)—a key field for object retrieval

Check MIB (5) for an explanation of permissions.

Attribute Semantics

TA_EVENT_EXPR: string[1..255]

Event pattern expression. This expression, in regular expression format, controls which event names match this subscription.

TA_EVENT_FILTER: string[1..255]

Event filter expression. This expression, if present, is evaluated with respect to the posted buffer's contents. It must evaluate to TRUE or this subscription is not matched.

TA_EVENT_FILTER_BINARY: carray[1..64000]

Event filter expression, in binary (carray) format. Same as TA_EVENT_FILTER, but may contain arbitrary binary data. Only one of TA_EVENT_FILTER or TA_EVENT_FILTER_BINARY may be specified.

⁽r)—the field is required when a new object is created

^{(*)—}GET/SET key, one or more required for SET operations

TA_STATE:

GET: ACTive

A GET operation will retrieve configuration information for the matching T_EVENT_SERVICE object(s).

SET: {NEW | INValid}

A SET operation will update configuration information for the T_EVENT_SERVICE object. The following states indicate the meaning of a TA_STATE set in a SET request. States not listed may not be set.

NEW	Create T_EVENT_SERVICE object. Successful return leaves the object in the ACTive state.
INValid	Delete T_EVENT_SERVICE object. Successful return leaves the object in the INValid state.

TA_SERVICENAME: string[1..127]

Call this Oracle Tuxedo service when a matching event is detected.

TA_EVENT_PERSIST: short

If non-zero, do not cancel this subscription if the TA_SERVICENAME service is no longer available.

TA_EVENT_TRAN: short

If non-zero and the client's tppost() call is transactional, include the TA_SERVICENAME service call in the client's transaction.

T EVENT USERLOG Class Definition

Overview

The T_EVENT_USERLOG class represents a set of subscriptions registered with the EventBroker for writing system userlog(3c) messages. When an event is detected, it is compared to each T_EVENT_USERLOG object. If the event name matches the value in TA_EVENT_EXPR and the optional filter rule is TRUE, the event buffer is formatted and passed to the Oracle Tuxedo userlog(3c) function.

Attribute Table

Table 37 T EVENT USERLOG Class Definition Attribute Table

Attribute	Туре	Permissions	Values	Default
TA_EVENT_EXPR(r)	string	RR	string[1255]	N/A
${ t TA}_{ t EVENT}_{ t FILTER}(k)$	string	RR	string[1255]	none
${\tt TA_EVENT_FILTER_BINARY}(k)$	carray	RR	carray[164000]	none
TA_STATE(r)	string	R-xR-x	GET: ACT	N/A
			SET: {NEW INV}	N/A
TA_USERLOG(r)	string	RR	string[1255]	N/A

⁽k)—a key field for object retrieval

Check MIB (5) for an explanation of Permissions.

Attribute Semantics

TA_EVENT_EXPR: string[1..255]

Event pattern expression. This expression, in regular expression format, controls which event names match this subscription.

TA_EVENT_FILTER: string[1..255]

Event filter expression. This expression, if present, is evaluated with respect to the posted buffer's contents. It must evaluate to TRUE or this subscription is not matched.

TA_EVENT_FILTER_BINARY: carray[1..64000]

Event filter expression, in binary (carray) format. Same as TA_EVENT_FILTER, but may contain arbitrary binary data. Only one of TA_EVENT_FILTER or TA_EVENT_FILTER_BINARY may be specified.

TA_STATE:

GET: ACTive

A GET operation will retrieve configuration information for the matching T_EVENT_USERLOG object(s).

⁽r)—the field is required when a new object is created

SET: {NEW | INValid}

A SET operation will update configuration information for the T_EVENT_USERLOG object. The following states indicate the meaning of a TA_STATE set in a SET request. States not listed may not be set.

NEW	Create T_EVENT_USERLOG object. Successful return leaves the object in the ACTive state.
INValid	Delete T_EVENT_USERLOG object. Successful return leaves the object in the INValid state.

TA_USERLOG: string[1..255]

Write a userlog (3c) message when a matching event is detected.

EVENT_MIB(5) Additional Information

Files

\${TUXDIR}/udataobj/evt_mib \${TUXDIR}/include/evt_mib.h

See Also

EVENTS(5), TM_MIB(5)

factory_finder.ini(5)

Name

factory_finder.ini—FactoryFinder Domains configuration file

Description

factory_finder.ini is the FactoryFinder configuration file for Domains. This text (ASCII) file is parsed by the TMFFNAME service when it is started as a Master NameManager. The file contains information used by NameManagers to control the import and the export of object references for factory objects with other domains. To use the information in the factory_finder.ini file, you must specify the factory_finder.ini file in the -f option of the TMFFNAME server process.

The FactoryFinder Domains configuration file may have any name as long as the content of the file conforms to the format described on this reference page.

Definitions

An Oracle Tuxedo domain is defined as the environment described in a single TUXCONFIG file. An Oracle Tuxedo domain can communicate with another Oracle Tuxedo domain or with another TP application—an application running on another TP system—via a domain gateway group. In Oracle Tuxedo terminology, a *domain* is the same as an *application*—a business application.

A Remote Factory is a factory object that exists in a remote domain that is made available to the application through an Oracle Tuxedo FactoryFinder.

A Local Factory is a factory object that exists in the local domain that is made available to remote domains through an Oracle Tuxedo FactoryFinder.

File Format

The file is made up of two specification sections. Allowable section names are: DM_REMOTE_FACTORIES and DM_LOCAL_FACTORIES.

• Formatting Guidelines

Parameters are generally specified by: KEYWORD = value, which sets KEYWORD to value. Valid keywords are described within each section. KEYWORDs are reserved; they cannot be used as values, unless they are quoted.

If a value is an identifier, standard C rules are used. An identifier must start with an alphabetic character or underscore and must contain only alphanumeric characters or underscores. An identifier cannot be the same as any KEYWORD.

A value that is not an identifier must be enclosed in double quotes.

Input fields are separated by at least one space or tab character.

The # character introduces a comment. A newline ends a comment.

Blank lines and comments are ignored.

Lines are continued by placing at least one tab after the newline. Comments can not be continued.

• DM LOCAL FACTORIES section

This section provides information about the factories exported by each local domain. This section is optional; if it is not specified, all local factory objects can be exported to remote domains. If this section is specified, it should be used to restrict the set of local factory objects that can be retrieved from a remote domain. The reserved <code>factory_id.factory_kind</code> identifier of NONE can be used to restrict any local factory from being retrieved from a remote domain.

Lines within this section have the form:

```
factory_id.factory_kind
```

where factory_id.factory_kind is the local name (identifier) of the factory. This name must correspond to the identifier of a factory object registered by one or more Oracle Tuxedo server applications with the Oracle Tuxedo FactoryFinder.

The factory_kind must be specified for TMFFNAME to locate the appropriate factory. An entry that does not contain a factory_kind value does not default to a value of FactoryInterface.

• DM_REMOTE_FACTORIES section

This section provides information about factory objects imported and available on remote domains. Lines within this section have the form:

```
factory_id.factory_kind required_parameters
```

where factory_id. factory_kind is the name (identifier) of the factory object used by the local Oracle Tuxedo domain for a particular remote factory object. Remote factory objects are associated with a particular remote domain.

Note: If you use the TobjFactoryFinder interface, the *factory_kind* must be FactoryInterface.

The required parameter is:

```
DOMAINID = domain_id
```

This parameter specifies the identity of the remote domain in which the factory object is to be retrieved. The <code>domain_id</code> must not be greater than 32 octets in length. If the value is a string, it must be 32 characters or fewer (counting the trailing <code>NULL</code>). The value of <code>domain_id</code> can be a sequence of characters or a sequence of hexadecimal digits preceded by <code>0x</code>.

The optional parameter is:

```
RNAME = string
```

This parameter specifies the name exported by remote domains. This value will be used by a remote domain to request this factory object. If this parameter is not specified, the remote factory object name is the same as the named specified in factory_id.factory_kind.

Multiple entries with the same name can be specified as long as the values associated with either the DOMAINID or RNAME parameter results in the identification of a unique factory object.

Examples

• Example 1

The following FactoryFinder Domains configuration file defines two entries for a factory object that will be known in the local domain by the identifier Teller.FactoryIdentity that is imported from two different remote domains:

```
# BEA Tuxedo FactoryFinder Domains
# Configuration File
#
*DM_REMOTE_FACTORIES
  Teller.FactoryIdentity
    DOMAINID="Northwest"
    RNAME=Teller.FactoryType
  Teller.FactoryIdentity
    DOMAINID="Southwest"
```

In the first entry, a factory object is to be imported from the remote domain with an identity of Northwest that has been registered with a factory identity of Teller.FactoryType.

In the second entry, a factory object is to be imported from the remote domain with an identity of Southwest that has been registered with a factory identity of Teller.FactoryIdentity. Note that because no RNAME parameter was specified, the name of the factory object in the remote domain is assumed to be the same as the factory's name in the local domain.

Example 2

The following FactoryFinder Domains configuration file defines that only factory objects registered with the identity of Teller.FactoryInterface in the local domain are allowed to be exported to any remote domain. Requests for any other factory should be denied.

```
# BEA Tuxedo FactoryFinder Domains
# Configuration File
#
*DM_LOCAL_FACTORIES
   Teller.FactoryInterface
```

• Example 3

The following FactoryFinder Domains configuration file defines that none of the factory objects registered with the Oracle Tuxedo FactoryFinder are to be exported to a remote domain.

```
# BEA Tuxedo FactoryFinder Domains
# Configuration File
#
*DM_LOCAL_FACTORIES
    NONE
```

See Also

UBBCONFIG(5), DMCONFIG(5), TMFFNAME(5), TMIFRSVR(5)

Ferror, Ferror32(5)

Name

```
Ferror, Ferror32—FML error codes
```

Synopsis

```
#include "fml.h"
#include "fml32.h"
```

Description

The numerical value represented by the symbolic name of an error condition is assigned to Ferror for errors that occur when executing many FML library routines.

The name Ferror expands to a modifiable <code>lvalue</code> that has type <code>int</code>, the value of which is set to a positive error number by several FML library routines. Ferror need not be the identifier of an object; it might expand to a modifiable <code>lvalue</code> resulting from a function call. It is unspecified whether Ferror is a macro or an identifier declared with external linkage. If a <code>tperrno()</code> macro definition is suppressed to access an actual object, or if a program defines an identifier with the name Ferror, the behavior is undefined.

The reference pages for FML routines list possible error conditions for each routine and the meaning of the error in that context. The order in which possible errors are listed is not significant and does not imply precedence. The value of Ferror should be checked only after an error has been indicated; that is, when the return value of the component indicates an error and the component definition specifies that tperror() be set. An application that checks the value of Ferror must include the fml. h header file.

Ferror32 provides a similar capability for users of FML32 routines. An application that checks the value of Ferror32 must include the fml32.h header file.

The following list shows error codes that may be returned by FML and FML32 routines.

```
#define FBADNAME 8 /* unknown field name */
#define FMALLOC 9
                   /* malloc failed */
#define FSYNTAX 10
                  /* bad syntax in boolean expression */
#define FFTOPEN 11  /* cannot find or open field table */
#define FFTSYNTAX 12 /* syntax error in field table */
                   /* invalid argument to function */
#define FEINVAL 13
#define FBADTBL 14
                    /* destructive concurrent access to field table */
#define FBADVIEW 15 /* cannot find or get view */
#define FVFSYNTAX 16 /* bad viewfile */
#define FVFOPEN 17 /* cannot find or open viewfile */
#define FBADACM 18 /* ACM contains negative value */
#define FNOCNAME 19 /* cname not found */
```

Usage

Some routines do not have an error return value. Because no routine sets Ferror to zero, an application can set Ferror to zero, call a routine and then check Ferror again to see if an error has occurred.

In DOS and OS/2 environments, this variable is known as FMLerror.

See Also

See the ERRORS section of the individual FML library routines for a more detailed description of the meaning of the error codes returned by each routine.

```
Introduction to the C Language Application-to-Transaction Monitor Interface, tperrordetail(3c), tpstrerror(3c), tpstrerrordetail(3c), Introduction to FML Functions, F_error, F_error32(3fml)
```

field_tables(5)

Name

field_tables—FML mapping files for field names

Description

The Field Manipulation Language functions implement and manage fielded buffers. Each field in a fielded buffer is tagged with an identifying integer. Fields that can variable in length (for example, a string) have an additional length modifier. The buffer then consists of a series of numeric-identifier/data pairs and numeric-identifier/length/data triples.

The numeric-identifier of a field is called its field identifier and is typedef'd by FLDID. A field is named by relating an alphanumeric string (the name) to a FLDID in a field table.

The original FML interface supports 16-bit field identifiers, field lengths, and buffer sizes. A newer 32-bit interface, FML32, supports larger identifiers, field lengths, and buffer sizes. All types, function names, etc. are suffixed with "32" (for example, the field identifier type definition is FLDID32).

Field Identifiers

FML functions allow field values to be typed. Currently the following types are supported: char, string, short, long, float, double, carray (character array), ptr (pointer to a buffer), FML32 (embedded FML32 buffer), and VIEW32 (embedded VIEW32 buffer). The ptr, FML32, and VIEW32 types are supported only for the FML32 interface. Constants for field types are defined in fml.h (fml32.h for FML32). So that fielded buffers can be truly self-describing, the type of a field is carried along with the field by encoding the field type in the FLDID. Thus, a FLDID is composed of two elements: a field type, and a field number. In 32-bit FML, field numbers must be between 10,001 and 30,000,000. The numbers 1-10,000 and 30,000,001-33,554,431 are reserved for system use. In 16-bit FML, field numbers must be between 101 and 8,191. The numbers 1-100 are reserved for system use.

Field Mapping

For efficiency, it is desirable that the field name to field identifier mapping be available at compile time. For utility, it is also desirable that these mappings be available at run time. To accommodate both these goals, FML represents field tables in text files, and provides commands to generate corresponding C header files. Thus, compile time mapping is done by the C preprocessor, cpp, by the usual #define macro. Run-time mapping is done by the function

Fldid() (or Fldid32() for FML32), which maps its argument, a field name, to a field identifier by consulting the source field table files.

Field Table Files

Files containing field tables have the following format:

- Blank lines and lines beginning with # are ignored.
- Lines beginning with \$ are ignored by the mapping functions but are passed through (without the \$) to header files generated by mkfldhdr() (the command name is mkfldhdr32() for FML32; see mkfldhdr, mkfldhdr32(1)). For example, this would allow the application to pass C comments, what strings, etc. to the generated header file.
- Lines beginning with the string *base contain a base for offsetting subsequent field numbers. This optional feature provides an easy way to group and renumber sets of related fields.
- Lines that don't begin with either * nor # should have the form:

```
name rel-numb type where:
```

- name is the identifier for the field. It should not exceed the C preprocessor identifier restrictions (that is, it should contain only alphanumeric characters and the underscore character). Internally, the name is truncated to 30 characters, so names must be unique within the first 30 characters.
- rel-numb is the relative numeric value of the field. It is added to the current base to obtain the field number of the field.
- type is the type of the field, and is specified as one of the following: char, string, short, long, float, double, carray, ptr, FML32, or VIEW32.

Entries are white-space separated (any combination of tabs and spaces).

Conversion of Field Tables to Header Files

The command mkfldhdr (or mkfldhdr32) converts a field table, as described above, into a file suitable for processing by the C compiler. Each line of the generated header file is of the form:

```
#define name fldid
```

where name is the name of the field, and fldid is its field identifier. The field identifier includes the field type and field number, as previously discussed. The field number is an absolute number, that is, base + rel-number. The resulting file is suitable for inclusion in a C program.

Environment Variables

Functions such as Fldid(), which access field tables, and commands such as mkfldhdr() and vuform(), which use them, both need the shell variables FLDTBLDIR and FIELDTBLS (FLDTBLDIR32 and FIELDTBLS32 for FML32) to specify the source directories and files, respectively, from which the in-memory version of field tables should be created. FIELDTBLS specifies a comma-separated list of field table filenames. If FIELDTBLS has no value, fld.tbl is used as the name of the field table file. The FLDTBLDIR environment variable is a colon-separated list of directories in which to look for each field table whose name is not an absolute pathname. (The search for field tables is very similar to the search for executable commands using the PATH variable.) If FLDTBLDIR is not defined, it is taken to be the current directory. Thus, if FIELDTBLS and FLDTBLDIR are not set, the default is to take fld.tbl from the current directory.

The use of multiple field tables is a convenient way to separate groups of fields, such as groups of fields that exist in a database from those which are used only by the application. However, in general field names should be unique across all field tables, since such tables are capable of being converted to C header files (by the mkfldhdr command), and identical field names would produce a compiler name conflict warning. In addition, the function Fldid, which maps a name to a FLDID, does so by searching the multiple tables, and stops upon finding the first successful match.

Example

The following is a sample field table in which the base shifts from 500 to 700:

```
# employee ID fields are based at 500
*base 500

#name rel-numb type comment
#----
EMPNAM 1 string emp's name
EMPID 2 long emp's id
EMPJOB 3 char job type: D,M,F or T
SRVCDAY 4 carray service date

# address fields are based at 700

*base 700

EMPADDR 1 string street address
EMPCITY 2 string city
```

```
EMPSTATE 3 string state
EMPZIP 4 long zip code
```

The associated header file would be:

```
#define EMPADDR ((FLDID)41661) /* number: 701 type: string */
#define EMPCITY ((FLDID)41662) /* number: 702 type: string */
#define EMPID ((FLDID)8694) /* number: 502 type: long */
#define EMPJOB ((FLDID)16887) /* number: 503 type: char */
#define EMPNAM ((FLDID)41461) /* number: 501 type: string */
#define EMPSTATE ((FLDID)41663) /* number: 703 type: string */
#define EMPZIP ((FLDID)8896) /* number: 704 type: long */
#define SRVCDAY ((FLDID)49656) /* number: 504 type: carray */
```

See Also

```
mkfldhdr, mkfldhdr32(1)
```

Programming an Oracle Tuxedo ATMI Application Using FML

GAUTHSVR(5)

Name

GAUTHSVR—General LDAP-based authentication server

Synopsis

```
GAUTHSVR SRVGRP="identifier" SRVID=number other_parms CLOPT="-A -- -f filename"
```

Description

GAUTHSVR is a System/T provided server that offers the authentication service. This server may be used in a secure application to provide per-user authentication when clients join the application. This server accepts service requests containing TPINIT typed buffer as a user password and validates it against the configured password that is stored in LDAP Server. If the request passes validation, then an application key is returned with a successful return as the ticket for the client to use.

By default, the file \$TUXDIR/udataobj/tpgauth is used for obtaining LDAP configuration information. The file can be overridden by specifying the file name, using a "-f filename" option in the server command line option. For example, CLOPT="-A --

```
-f/usr/tuxedo/myapp/myldap".
```

There is no automatic propagation of this configuration file from the master machine to other machines in the Tuxedo UBBCONFIG file. To use multiple GAUTHSVRs, you must provide separate configurations on the various machines.

For additional information pertaining to GAUTHSVR, see GAUTHSVR Additional Information on page 203.

SECURITY USER_AUTH

If SECURITY is set to USER_AUTH or higher, per-user authentication is enforced. The name of the authentication service can be configured for the application. If not specified, it defaults to AUTHSVC which is the default service advertised for GAUTHSVR.

An authentication request is authenticated against only the first matching user name in the LDAP database. It does not support authentication against multiple entries.

SECURITY ACL or MANDATORY_ACL

If SECURITY is set to ACL or MANDATORY_ACL, per-user authentication is enforced and access control lists are supported for access to services, application queues, and events. The name of the authentication service must be AUTHSVC which is the default service advertised by GAUTHSVR for these security levels.

The application key that is returned by the GAUTHSVR is the user identifier in the low-order 17 bits. The group identifier is the next 14 bits (the high-order bit is reserved for the administrative keys).

See Also

• Setting up GAUTHSVR as the Authentication Server in *Implementing Single Point Security Administration*.

GAUTHSVR Additional Information

Portability

GAUTHSVR is supported as a Tuxedo System/T-supplied server on non-Workstation platforms.

Examples

```
# Using GAUTHSVR
*RESOURCES
AUTHSVC "..AUTHSVC"
SECURITY ACL

*SERVERS
GAUTHSVR SRVGRP="AUTH" SRVID=100
CLOPT="-A -- -f /usr/tuxedo/udataobj/tpgauth"
```

GWADM(5)

Name

GWADM—Domains gateway administrative server

Synopsis

```
GWADM SRVGRP = "identifier" SRVID = "number" REPLYQ = "N" 
 CLOPT = "-A -- [-a {on | off}] [-t {on | off}]"
```

Description

The gateway administrative server (GWADM) is an Oracle Tuxedo system-supplied server that provides administrative functions for a Domains gateway group.

GWADM should be defined in the SERVERS section of the UBBCONFIG file as a server running within a particular gateway group, that is, SRVGRP must be set to the corresponding GRPNAME tag specified in the GROUPS section. The SVRID parameter is also required and its value must consider the maximum number of gateways allowed within the gateway group.

There should be only one instance of a GWADM per Domains gateway group, and it should *not* be part of the MSSQ defined for the gateways associated with the group. Also, GWADM should have the REPLYQ attribute set to N.

Parameters

The CLOPT option is a string of command-line options that is passed to the GWADM when it is booted. This string has the following format:

```
CLOPT="-A -- gateway group runtime_parameters"
```

The following run-time parameters are recognized for a gateway group:

```
-a {on | off}
```

This option turns off or on the audit log feature for this local domain access point. The default is off. The dmadmin program can be used to change this setting while the gateway group is running (see dmadmin(1)).

```
-t {on | off}
```

This option turns off or on the statistics gathering feature for the local domain access point. The default is off. The dmadmin program can be used to change this setting while the gateway group is running (see dmadmin (1)).

The GWADM server must be booted before the corresponding gateways.

Portability

GWADM is supported as an Oracle Tuxedo system-supplied server on all supported server platforms.

Interoperability

GWADM must be installed on Oracle Tuxedo release 4.2.1 or later; other machines in the same domain with a release 4.2.2 gateway can be release 4.1 or later.

Examples

The following example illustrates the definition of the administrative server in the UBBCONFIG file. This example uses the GWTDOMAIN gateway process to provide connectivity with another Oracle Tuxedo domain.

See Also

```
dmadmin(1), tmboot(1), DMADM(5), DMCONFIG(5), servopts(5), UBBCONFIG(5)
```

Administering an Oracle Tuxedo Application at Run Time

Setting Up an Oracle Tuxedo Application

Using the Oracle Tuxedo Domains Component

GWTDOMAIN(5)

Name

GWTDOMAIN—TDomain gateway process

Synopsis

```
GWTDOMAIN SRVGRP = "identifier" SRVID = "number" RQADDR = "queue_name"
REPLYQ = value RESTART = Y [MAXGEN = value] [GRACE = value]
CLOPT = "-A -- [-s][-U inbound-message-size-limit-in-bytes ]-x
limit[:{[duration]:[period]}]"
```

Description

GWTDOMAIN is the domain gateway process that provides interdomain communication.

GWTDOMAIN processes communicate with other GWTDOMAIN processes in remote domains.

Note: From Tuxedo release 9.0 and later, the GWTDOMAIN default is *multithread mode*. This default mode is only useful for machines with multiple CPUs.

Domain gateways are described in the SERVERS section of the UBBCONFIG file and the BDMCONFIG file. Domain gateways must be always associated with a particular gateway group, that is, SRVGRP must be set to the corresponding GRPNAME tag specified in the GROUPS section.

The SVRID parameter is also required and its value must consider the maximum number of gateways allowed within the domain group. The RESTART parameter should be set to Y. The REPLYQ parameter may be set to Y or N.

Parameters

The CLOPT option is a string of command-line options that is passed to GWTDOMAIN when it is booted. The following run-time parameters are recognized for a gateway process:

-S

This optional parameter turns off the default multithread mode. On a single CPU machine, turning off multithread mode helps to avoid possible negative performance impact.

```
-U inbound-message-size-limit-in-bytes
```

This option specifies the upper-size limit of incoming network message for GWTDOMAIN. The message size includes internal data items for Tuxedo (should be less then 1024 bytes) and user data. The limit also takes effect when message is compressed, i.e., it also checks the original message size.

-x

The -x parameter reduces DoS attack vulnerability by limiting the number of GWTDOMAIN connections. It supports for following parameters:

1imit

The maximum number of connections. The minimum limit value is 0, and the maximum value is 2,147,483,647.

When the limit is reached (or exceeded) and there is an incoming request, GWTDOMAIN is suspended for the given duration. At the same time, the current incoming request which triggers the suspending is not accepted. Polling is resumed after duration has elapsed.

Setting the limit to 0 prohibits the domain gateway from accepting any incoming connection requests. In other words, this is an "OUTGOING_ONLY" connection policy.

duration

This optional parameter sets the duration in seconds to suspend polling for incoming connection when limit is reached. The default value is (SCANUNIT * SANITYSCAN) seconds. The minimum duration value is 5, and the maximum value is 65,535.

period

This optional parameter sets the time interval (in seconds) proceeding GWTDOMAIN check point to count the closed connections in the past. When not specified, the default value is the same as duration. The minimum period value is 0, and the maximum value is 65,535.

If period is specified as 0, the number of closed connections in a prior period will always be 0, limit only counts active connections.

The GWTDOMAIN process must be in the same group as the GWADM (5) process, with the GWADM listed first. Multiple GWTDOMAIN processes can be configured for a domain; each must be configured in a different Oracle Tuxedo group.

Examples

The following example shows the definition of a Domains gateway group in the UBBCONFIG file.

```
*GROUPS
DMADMGRP LMID=mach1 GRPNO=1
gwgrp LMID=mach1 GRPNO=2
*SERVERS
DMADM SRVGRP="DMADMGRP" SRVID=1001 REPLYQ=N RESTART=Y MAXGEN=5 GRACE=3600
GWADM SRVGRP="gwgrp" SRVID=1002 REPLYO=N RESTART=Y MAXGEN=5 GRACE=3600
```

```
GWTDOMAIN SRVGRP="gwgrp" SRVID=1003 RQADDR="gwgrp" REPLYQ=N RESTART=Y MAXGEN=5 GRACE=3600 CLOPT="-A -r -- -U 65536"
```

Additional examples are available in the "EXAMPLES" sections of UBBCONFIG (5) and DMCONFIG (5).

See Also

```
tmadmin(1), tmboot(1), DMADM(5), DMCONFIG(5), GWADM(5), servopts(5),
UBBCONFIG(5)
```

Using the Oracle Tuxedo Domains Component

Setting Up an Oracle Tuxedo Application

Administering an Oracle Tuxedo Application at Run Time

Denial-of-Service (DoS) Defense

ISL(5)

Name

Enables access to Oracle Tuxedo objects by remote Oracle Tuxedo clients using IIOP.

Synopsis

```
[-u out-mpx-users]
#options for SSL
[-a]
[-R renegotiation-interval]
[-S secure port]
[-v {detect|warn|none} ]
[-z [0|40|56|128|256]]
[-Z [0|40|56|128|256]]"
```

Description

The IIOP Server Listener (ISL) is an Oracle Tuxedo-supplied server command that enables access to Oracle Tuxedo objects by remote Oracle Tuxedo clients using IIOP. The application administrator enables access to the application objects by specifying the IIOP Server Listener as an application server in the SERVERS section. The associated command-line options are used to specify the parameters of the IIOP Server Listener and IIOP Server Handlers.

The location, server group, server ID, and other generic server-related parameters are associated with the ISL using the standard configuration file mechanisms for servers. ISL command-line options allow for customization.

Each ISL booted as part of an application facilitates application access for a large number of remote Oracle Tuxedo clients by providing access via a single, well-known network address. The IIOP Server Handlers are started and stopped dynamically by the ISL, as necessary, to meet the incoming load.

For joint client/servers, if the remote joint client/server ORB supports bidirectional IIOP connections, the ISL can use the same inbound connection for outbound invokes to the remote joint client/server. The ISL also allows outbound invokes (outbound IIOP) to objects located in a joint client/server that is not connected to an ISH. This capability is enabled when the -o option is specified. The associated command-line options allow configuration of outbound IIOP support:

Parameters

-A

Indicates that the ISL is to be booted to offer all its services. This is a default, but it is shown to emphasize the distinction between system-supplied servers and application servers. The latter can be booted to offer only a subset of their available services. The double-dash (--) marks the beginning of parameters that are passed to the ISL after it has been booted.

You specify the following options in the CLOPT string after the double-dash (--) in the CLOPT parameters:

-n netaddr

Specifies the network address to be used by a server listener to accept connections from remote CORBA clients. The remote client must set the environment variable (TOBJADDR) to this value, or specify the value in the Bootstrap object constructor. See the C++ *Programming Reference* for details. This is the only required parameter.

TCP/IP addresses must be specified in one of the following two formats as shown in Table 38.

Table 38 Ipv4 and IPv6 Address Formats

IPv4	IPv6
//IP:port	//[IPv6 address]:port
//hostname:port_number	//hostname:port_number
//#.#.#.#:port_number	Hex format is not supported

The domain finds an address for hostname using the local name facilities (usually DNS). The host must be the local machine, and the local name resolution facilities must unambiguously resolve hostname to the address of the local machine.

Note: The hostname must begin with a letter character.

In the second format, the "#.#.#" is the dotted decimal format. In dotted decimal format, each # must be a number from 0 to 255. This dotted decimal number represents the IP address of the local machine.

In both of the above formats, port_number is the TCP port number at which the domain process listens for incoming requests. port_number can be a number between 0 and 65535 or a name. If port_number is a name, it must be found in the network services database on your local machine.

Note: The Java Tobj_Bootstrap object uses a short type to store the port_number. Therefore, you must use a port_number in the range of 0 to 32767 if you plan to support connections from Java clients.

Note: The network address that is specified by programmers in the Bootstrap constructor or in TOBJADDR must exactly match the network address in the application's UBBCONFIG file. The format of the address as well as the capitalization must match. If the

addresses do not match, the call to the Bootstrap constructor will fail with a seemingly unrelated error message:

```
ERROR: Unofficial connection from client at
<tcp/ip address>/<port-number>:
```

For example, if the network address is specified as //TRIXIE:3500 in the ISL command line option string, specifying either //192.12.4.6:3500 or //trixie:3500 in the Bootstrap constructor or in TOBJADDR will cause the connection attempt to fail.

On UNIX systems, use the uname -n command on the host system to determine the capitalization used. On Windows NT systems, see the host system's Network control panel to determine the capitalization used.

Note: Unlike the Oracle Tuxedo system Workstation Listener (WSL), the format of the network addresses is limited to //host:port. The reason for this limitation is that the host name and port number are used by Oracle Tuxedo servers; the host name does not appear as such in the hexadecimal format, and it could only be passed to the servers using the dotted IP address format.

[-a]

Specifies that certificate-based authentication should be enabled when accepting an SSL connection from a remote application.

```
[-C detect|warn|none]
```

Determines how the IIOP Listener/Handler will behave when unofficial connections are made to it. The default value is detect.

The official way for the CORBA client to connect to the IIOP Listener/Handler is via a Bootstrap object. The unofficial connection is established directly from an IOR. For example, a client could connect to one IIOP Listener/Handler via a Bootstrap object and then, perhaps inadvertently, connect to a second IIOP Listener/Handler by using an IOR that contains the host and port of the second IIOP Listener/Handler. Typically, this is not the case. Usually, the client uses IORs that contain the host and port of the IIOP Listener/Handler that the client connected to via a Bootstrap object. Use of such IORs does not cause an additional connection to be made.

Caution: The use of unofficial connections can cause problems for remote client applications that use transactions. The application may have the notion that invocations on both the official and unofficial connections within the same transaction have succeeded; however, in reality, only invocations on the official connection are ACID (Atomicity, Consistency, Isolation, and Durability).

A value of detect causes the ISL/ISH to raise a NO_PERMISSION exception when an unofficial connection is detected. A value of warn causes the ISL/ISH to log a message to the user log exception when an unofficial connection is detected; no exception will be raised. A value of none causes the ISL/ISH to ignore unofficial connections.

[-d device]

Specifies the device filename used for network access by the server listener and its server handlers. This parameter is optional because some transport providers (for example, sockets) do not require a device name. However, other providers (for example, TLI) do require a device name. In the case of TLI, this option is mandatory. There is no default for this parameter. (This does not apply to Windows 2003 systems.)

[-E principal_ name]

An optional parameter that indicates the identity of the principal that is required in order to establish a trusted connection pool. A trusted connection pool can only be established if a CORBA application is configured to require users to be authenticated.

If a remote client application attempts to propagate per-request security information over a connection that is not part of a trusted connection pool, the accompanying propagated security information will be ignored.

[-K {client|handler|both|none}]

Directs the client, or the ISH process, or both, to activate the network provider's KEEPALIVE option. This option improves the speed and reliability of network failure detection by actively testing an idle connection's state at the protocol stack level. The availability and timeout thresholds for this feature are determined by operating system tunable parameters.

A value of client configures this option for the client; a value of handler configures this option for the ISL; and a value of both will configure both sides of the connection. The default value is none, in which case neither side has the KEEPALIVE option configured.

Note: The KEEPALIVE interval is an operating system parameter, so changing the value affects any other applications that enable KEEPALIVE. Many platforms have a two-hour default value that may be longer than desired.

This option is not available on all platforms. A userlog warning message is generated if the KEEPALIVE option is specified but is not available on the ISH's machine. If KEEPALIVE is requested but is not available on the client's machine, the setting is ignored.

[-m minh]

Specifies the minimum number of handlers that should be available in conjunction with this ISL at any given time. The default is 0. The ISL will start this many ISHs immediately

upon being booted and will not deplete the supply of ISHs below this number until the administrator issues a shutdown to the ISL. The default value for this parameter is 0. The legal range is between 0 and 255.

[-M maxh]

Specifies the maximum number of handlers that should be available in conjunction with this ISL at any given time. The Handlers are started as necessary to meet the demand of remote Oracle Tuxedo clients attempting to access the system. The default value for this parameter is equal to the setting for MAXWSCLIENTS on the logical machine, divided by the multiplexing factor for this ISL (see -x option below), rounded up by one. The legal range for this parameter is between 1 and 4096. The value must be equal to or greater than minh.

[-T Client-timeout]

Specifies the inactive client timeout option. The inactive client timeout is the time (in minutes) allowed for a client to stay idle. If a client does not make any requests within this time period, the IIOP Listener/Handler disconnects the client. If this argument is not given or is set to 0, the timeout is infinite.

[-x mpx-factor]

This is an optional parameter used to control the degree of multiplexing desired within each ISH. The value for this parameter indicates the number of remote Oracle Tuxedo clients that can be supported simultaneously by each ISH. The ISH ensures that new handlers are started as necessary to handle new remote Oracle Tuxedo clients. This value must be greater than or equal to 1 and less than or equal to 4096. The default value for this parameter is 10.

[-H external netadder]

Specifies the external network address to be set as the host and port in interoperable object references returned to clients of the ISL. It has the same format as the ISL CLOPT -n netaddr option. This feature is useful when an IIOP, or remote, client needs to connect to an ISL through a firewall.

Note: Tuxedo IPv6 addressing does not support hexidicmal addresses.

[-0]

This option (uppercase letter O) enables outbound IIOP to objects that are not located in a client that is connected to an ISH. Since the -0 option requires a small amount of extra resources, the default is to not allow outbound IIOP.

[-o outbound-max-connections]

This option (lowercase letter o) specifies the maximum number of outbound connections that each ISH may have. In effect, it limits the number of simultaneous Outbound IIOP sockets that any single ISH under the control of this ISL will have active at one time.

This option requires that the -0 (uppercase letter O) option is also specified. The value of this option must be greater than 0, but not more than 4096. An additional requirement is that the value of this option, (outbound-max-connections) times the maximum number of handlers, must be less than 32767. The default for this option is 20.

[-R renegotiation-interval]

Specifies the renegotiation interval in minutes. If a connection does not have a renegotiation in the specified interval, the IIOP Listener/Handler will request that the client renegotiate the session for inbound connections or actually perform the renegotiation in the case of outbound connections. The default is 0 minutes which results in no periodic session renegotiations.

[-S secure-port]

Specifies the port number that the IIOP Listener/Handler should use to listen for secure connections using the SSL protocol. You can configure the IIOP Listener/Handler to allow only secure connections by setting the port numbers specified by the -s and -n options to the same value.

[-s Server-timeout]

Server-timeout is the time, in minutes, allowed for a remote server to remain idle. If a remote server does not receive any requests within this time period, the ISL disconnects the outbound IIOP connection to the server. The ISH reconnects to the remote server on subsequent requests. This option can be used for server platforms that are unstable. Note that this is a best-attempt value in that the ISL does not disconnect the connection before this time is up, but does not guarantee to disconnect the connection once the exact time has elapsed. This option requires that the -0 (uppercase letter O) option is also specified. The value must be greater than or equal to 1. If this option is not specified, the default is 60 (one hour).

[-u out-mpx-users]

An optional parameter used to control the degree of outbound multiplexing desired within each ISH. The value for this option indicates the number of outbound IIOP users (native clients or servers) that can be supported simultaneously by each outbound IIOP connection in the ISH. The ISL ensures that new ISHs are started, as necessary, to handle new users up to the value of this option (out-mpx-users). This option requires that the -O (uppercase letter O) option is also specified. This option must be greater than 0 (zero), but not more than 1024; the default value is 10.

[-v {detect|warn|none}]

Determines how the IIOP Listener/Handler will behave when a digital certificate for a peer of an outbound connection initiated by the Oracle object request broker (ORB) is received as part of the Secure Sockets Layer (SSL) protocol handshake. The validation is only performed by the initiator of a secure connection and confirms that the peer server is

actually located at the same network address as specified by the domain name in the server's digital certificate. This validation is not technically part of the SSL protocol but is similar to the check done in web browsers.

A value of detect causes the Oracle ORB to verify that the host specified in the object reference used to make the connection matches the domain name specified in the peer server's digital certificate. If the comparison fails, the Oracle ORB refuses the authenticate the peer and drops the connection. The detect value is the default value.

A value of warn causes the Oracle ORB to verify that the host specified in the object reference used to make the connection matches the domain name specified in the peer's digital certificate. If the comparison fails, the Oracle ORB logs a message to the user log but continues to process the connection.

A value of none causes the Oracle ORB to not perform the peer validation and to continue to process the connection.

The -v parameter is only available if licenses for SSL and LLE (link level encryption) are installed.

[-z [|0|40|56|128|256]]

Specifies the minimum level of encryption when establishing a network connection between a client and the IIOP Listener/Handler. 0 means no encryption while 40, 56, 128, and 256 specify the length (in bits) of the encryption key. If this minimum level of encryption cannot be met, a connection will not be established. This option is only available if licenses for SSL and LLE (link level encryption) are installed.

[-Z [|0|40|56|128|256]]

Specifies the maximum level of encryption when establishing a network connection between a client and the IIOP Listener/Handler. 0 means no encryption while 40, 56, 128, and 256 specify the length (in bits) of the encryption key. The default is whatever capability is specified by the license. This option is only available if licenses for SSL and LLE (link level encryption) are installed.

Portability

The IIOP Server Listener is supported as an Oracle Tuxedo-supplied server on UNIX and Microsoft Windows NT operating systems.

Interoperability

The ISL works with any IIOP compliant ORB.

Depending on the type of remote object and the desired outbound IIOP configuration, you may have to perform additional programming tasks. Table 39 lists the requirements for each type of object and outbound IIOP configuration.

Table 39 Programming Requirements for Using Outbound IIOP

Types of Objects	Asymmetric Requirements	Paired-connection Requirements	Bidirectional Requirements
Remote joint client/servers	Set ISL CLOPT -0 option.	Use the Tobj_Bootstrap::register _callback_port method to register the callback port.	Use the CORBA::ORB::create_policy method to set BiDirPolicy on the POA.
Foreign (non-CORBA) ORBs	Set ISL CLOPT -0 option.	Not applicable.	If the foreign ORB supports the POA and BiDirPolicy, use the CORBA::ORB::create_policy method to set BiDirPolicy on the POA.
Remote clients	Remote clients are	e not servers, so outbound IIOP is not	possible.
Native joint client/servers	Outbound IIOP is not used.		
Native clients	Outbound IIOP is not used.		

Network Addresses

Suppose the local machine on which the ISL is being run is using TCP/IP addressing and is named backus.company.com, with address 155.2.193.18. Further suppose that the port number at which the ISL should accept requests is 2334. The address specified by the -1 option could be:

```
//155.2.193.18:2334
//backus.company.com:2334
```

Examples

```
*SERVERS
```

```
ISL SRVGRP="ISLGRP" SRVID=1002 RESTART=Y GRACE=0

CLOPT="-A -- -n //piglet:1900 -d /dev/tcp"
```

KAUTHSVR(5)

Name

KAUTHSVR—Tuxedo Kerberos-based network authentication server

Synopsis

```
KAUTHSVR SRVGRP=SECGRP SRVID=100 GRACE=0 MAXGEN=2 CLOPT="-A -- -k
/etc/krbauth.kt -p krbauth@host.yourcomany.com"
```

Description

KAUTHSVR is a Kerberos-based Tuxedo authentication server. Its purpose is two fold:

- it authenticates a user with the kerberos system, and
- it uses the accompanying user information to create a user APPKEY to handle Tuxedo Access Control.

KAUTHSVR must be manually configured in the UBBCONFIG file in order to complete Tuxedo user authentication if you want to use Kerberos the default authentication mechanism. There is a slight difference in how KAUTHSVR is configured for UNIX and Windows platforms. For more information, see "Using the Kerberos Authentication Plug-in."

Principal Name and UNIX Key Table Configuration

Kerberos allows you to store principal names and service keys in a local file based database called a Key Table. This key table allows services running on a host to authenticate themselves to the Key Distribution Center. KAUTHSVR does not replace Kerberos Key Distribution Center authentication; however, it does replace AUTHSVR (5) and LAUTHSVR (5) when you want to use Kerberos-based authentication.

Principal Name Configuration

KAUTHSVR must have its own principal name associated with it. To specify which principal name KAUTHSVR uses, you must configure it in the UBBCONFIG file. The CLOPT option uses the -p parameter to establish its principal name. For example, -p <principal name>. The principal name and its password must be configured in the Kerberos database and the local key table.

Note: The principal name can also be configured by using the KAUTHSVRPRINC parameter or the same name environment variable. For more information, see "Using the Kerberos Authentication Plug-in."

217

UNIX Key Table Configuration

Before a server can be setup to use Kerberos, you must setup a key table on a host running the server. KAUTHSVR must access the server Key Table (KTAB) when it is booted. There are two ways to specify the server key table:

- you can use the CLOPT option to tell KAUTHSVR where its KTAB is. The KAUTHSVR CLOPT option uses the -k parameter to specify where KTAB is located. For example,"-k <key table full path name>".
- you can also specify the KTAB location as an environmental variable. For example, "KRB5_KTNAME=<key table full path name>".

Note: Any updates made to the key table do not affect the Kerberos database. If you change the keys in the key table, you must also make the corresponding changes to the Kerberos database.

Account Password on Windows Platform

When KAUTHSVR is configured on a Windows platform a key table is not needed. However, it must have an account password. There are two ways to setup a KAUTHSVR password:

• Configure in the UBBCONFIG file SERVERS section related with KAUTHSVR. For example:

Listing 4 KAUTHSVR Example in UBBCONFIG

```
*SERVERS
... ...

KAUTHSVR

SRVGRP=AUTHGRP SRVID=10

SEC_PRINCIPAL_NAME="kauthsvc " SEC_PRINCIPAL_PASSVAR=passvar

CLOPT="-A -- -p kauthsvc/bjwin2k3.bea.com@KRB.BEA.COM"
... ...
```

When TUXCONFIG is created, you must input the password at the command prompt.

Note: The name kauthsvc in SEC_PRINCIPAL_NAME is used as an example only.

• Specify in the KAUTHSVR environment variable KAUTHSVRPASS

See Also

AUTHSVR(5)
LAUTHSVR(5)

"Using the Kerberos Authentication Plug-in," in the Using Security in ATMI Applications

Kerberos Introduction from MIT (http://web.mit.edu/kerberos/www/)

langinfo(5)

Name

langinfo—Language information constants

Synopsis

```
#include <langinfo.h>
```

Description

This header file contains the constants used to identify items of langinfo data. The mode of *items* is given in nl_types(5).

```
DAY_1
       Locale's equivalent of "sunday"
DAY_2
      Locale's equivalent of "monday"
DAY_3
      Locale's equivalent of "tuesday"
DAY_4
      Locale's equivalent of "wednesday"
DAY_5
      Locale's equivalent of "thursday"
DAY_6
      Locale's equivalent of "friday"
DAY 7
      Locale's equivalent of "saturday"
ABDAY_1
       Locale's equivalent of "sun"
ABDAY_2
       Locale's equivalent of "mon"
ABDAY 3
      Locale's equivalent of "tue"
```

```
ABDAY_4
       Locale's equivalent of "wed"
ABDAY_5
       Locale's equivalent of "thur"
ABDAY_6
       Locale's equivalent of "fri"
ABDAY_7
       Locale's equivalent of "sat"
MON 1
       Locale's equivalent of "january"
MON_2
       Locale's equivalent of "february"
MON_3
       Locale's equivalent of "march"
MON_4
       Locale's equivalent of "april"
MON_5
       Locale's equivalent of "may"
MON_6
       Locale's equivalent of "june"
MON_7
       Locale's equivalent of "july"
MON_8
       Locale's equivalent of "august"
MON_9
       Locale's equivalent of "september"
MON_10
       Locale's equivalent of "october"
MON_11
       Locale's equivalent of "november"
```

MON_12 Locale's equivalent of "december" ABMON_1 Locale's equivalent of "jan" ABMON_2 Locale's equivalent of "feb" ABMON_3 Locale's equivalent of "mar" ABMON 4 Locale's equivalent of "apr" ABMON_5 Locale's equivalent of "may" ABMON_6 Locale's equivalent of "jun" ABMON 7 Locale's equivalent of "jul" ABMON_8 Locale's equivalent of "aug" ABMON_9 Locale's equivalent of "sep" ABMON_10 Locale's equivalent of "oct" ABMON_11 Locale's equivalent of "nov" ABMON_12 Locale's equivalent of "dec" RADIXCHAR Locale's equivalent of "." THOUSEP

Locale's equivalent of ","

```
YESSTR
            Locale's equivalent of "yes"
     NOSTR
            Locale's equivalent of "no"
     CRNCYSTR
            Locale's currency symbol
     D_T_FMT
            Locale's default format for date and time
     D FMT
            Locale's default format for the date
     T_FMT
            Locale's default format for the time
     AM_STR
            Locale's equivalent of "AM"
     PM STR
            Locale's equivalent of "PM"
     This information is retrieved by nl_langinfo(3c).
     The items are retrieved from a special message catalog named LANGINFO, which should be
     generated for each locale supported and installed in the appropriate directory (see
     mklanginfo(1).
See Also
     mklanginfo(1), nl_langinfo(3c), strftime(3c), nl_types(5)
```

LAUTHSVR(5)

Name

LAUTHSVR—WebLogic Server embedded LDAP-based authentication server

Synopsis

LAUTHSVR SRVGRP="identifier" SRVID=number other_parms CLOPT="-A -- -f filename"

Description

LAUTHSVR is a System/T provided server that offers the authentication service while the user security information is located in WebLogic Server. This server may be used in a secure application to provide per-user authentication when clients join the application. This server accepts service requests containing TPINIT typed buffer as a user password and validates it against the configured password that is stored in WebLogic Server. If the request passes validation, then an application key is returned with a successful return as the ticket for the client to use.

- If a user belongs to the "Administrators" group in WebLogic Server, then LAUTHSVR will return TPSYSADM as its application key.
- If a user belongs to the "Operators" group in WebLogic Server, then LAUTHSVR will return TPSYSOP as its application key.

Note: The application keys that correspond to tpsysadm and tpsysop must be 0x80000000 and 0xC0000000, respectively.

By default, the file \$TUXDIR/udataobj/tpldap is used for obtaining LDAP configuration information. The file can be overridden by specifying the file name, using a "-f filename" option in the server command line option. For example, CLOPT="-A --

-f/usr/tuxedo/myapp/myldap". There is no automatic propagation of this configuration file from the master machine to other machines in the Tuxedo UBBCONFIG file. To use multiple LAUTHSVRs, you must provide separate configurations on the various machines.

Note: Lauthsvr supports IPv6.

For additional information pertaining to LAUTHSVR, see LAUTHSVR Additional Information on page 225.

SECURITY USER_AUTH

If SECURITY is set to USER_AUTH or higher, per-user authentication is enforced. The name of the authentication service can be configured for the application. If not specified, it defaults to AUTHSVC which is the default service advertised for LAUTHSVR.

An authentication request is authenticated against only the first matching user name in the LDAP database. It does not support authentication against multiple entries.

SECURITY ACL or MANDATORY_ACL

If SECURITY is set to ACL or MANDATORY_ACL, per-user authentication is enforced and access control lists are supported for access to services, application queues, and events. The name of the authentication service must be AUTHSVC which is the default service advertised by LAUTHSVR for these security levels.

The application key that is returned by the LAUTHSVR is the user identifier in the low-order 17 bits. The group identifier is the next 14 bits (the high-order bit is reserved for the administrative keys).

LAUTHSVR Additional Information

Portability

 ${\tt LAUTHSVR}\ is\ supported\ as\ a\ Tuxedo\ System/T-supplied\ server\ on\ non-Work station\ platforms.$

Examples

```
# Using LAUTHSVR
*RESOURCES
AUTHSVC "..AUTHSVC"
SECURITY ACL

*SERVERS
LAUTHSVR SRVGRP="AUTH" SRVID=100
CLOPT="-A -- -f /usr/tuxedo/udataobj/tpldap"
```

METAREPOS(5)

Name

METAREPOS - Tuxedo service metadata repository buffer format

```
#include <fml32.h>
#include <fml1632.h> /* optional */
#inlcude <tpadm.h>
```

Description

This reference page describes the interfaces through which an administrator, operator or user interacts with the defined components of the Tuxedo metadata repository. The service metadata repository can be programmatically accessed and updated through the .TMMETAREPOS service offered by TMMETADATA(5) server or can be accessed and updated directly using tpgetrepos(3c) and tpsetrepos(3c).

Programmatic access to the Tuxedo service metadata repository is accomplished through the use of FML32 buffers very similar in format to those used by the Tuxedo MIB. In fact, the Tuxedo service metadata repository uses and supports the same kind of generic MIB(5) FML32 input and output buffer fields:

Note: The METAREPOS has the following generic MIB (5) field limitations:

- Only MIB_PREIMAGE (a TA_FLAGS field flag) is used in metadata repository operation. The other two flags, MIB_LOCAL and MIB_SELF, are omitted.
- TA_MIBTIMEOUT is ignored by .TMMETAREPOS service, tpsetrepos(3c) and tpgetrepos(3c).
- TA_CURSORHOLD does not work with tpgetrepos().
- TA_ERROR applies specific definitions to generic return codes when initiated with a metadata repository setting operation. The generic codes are defined as follows:

TAOK - No service updates were made to the metadata repository

TAUPDATED - All service updates were made to the metadata repository

TAPARTIAL - Partial service updates were made to the metadata repository

FML32 fields related to specific metadata repository attributes use the prefix TA_REPOS followed by the name of the repository keyword in upper case. For more information on Metadata Repository service and parameter key words, see tmloadrepos(1).

METAREPOS Attribute Fields

Service-Level Attribute Fields

METAREPOS service-level attribute fields are used to describe services. The TA_REPOSSERVICE attribute is a key field that is used to name services and uniquely identify them for retrieval or get operations. TA_REPOSSERVICE can accept regular expressions as defined in rex(1). For example, using the regular expression value "*" with TA_REPOSSERVICE retrieves all service information in a metadata repository.

For set operations, TA_REPOSSERVICE must include a Tuxedo service name and *cannot* be interpreted as a regular expression.

For more information on service-level keywords, see Managing The Tuxedo Service Metadata Repository, Creating The Tuxedo Service Metadata Repository.

Parameter-Level Attribute Fields

METAREPOS parameter-level attribute fields are used to describe service parameters. Common *occurrence* numbers are used to associate different attribute fields as part of a common parameter. The *n*th service parameter is described by the occurrence number *n*-1 of all parameter-level attribute fields.

For example, the *first service parameter* is described by the *first occurrence of the attribute field* as "0"; the *second service parameter* is described by the *second occurrence of the attribute field* as "1", and so on.

If a specific attribute field occurrence is required by a later numbered parameter, but not by one or more earlier numbered parameters, you must specify a value for the earlier attribute field occurrences so that the later occurrences are properly numbered.

Sub-Parameter Values

TA_REPOSEMBED is used to provide information about service parameters that have *sub-parameter* values, or in other words, embedded data.

Because the Tuxedo service metadata repository requests input and output in FML32 format, when TA_REPOSEMBED is specified with sub-parameter values (other than the default empty record), it must contain an FML32 record. This FML32 record consists of parameter-level fields corresponding to each

sub-parameter (FML field or VIEW element) in the record described by the associated ${\tt TA_REPOSPARAM}$ field.

The TA_REPOSEMBED parameter value corresponds to the information contained between matching parentheses "(" and ")" in the repository_input file or the unloaded -t repository_file. For more information on the repository_input file and repository_file, see tmloadrepos(1) and tmunloadrepos(1).

Table 40 METAREPOS Attribute Field Table

Attribute Field	Level	Туре	Permissions	Values	Default
TA_REPOSSERVICE (x)(r)(*)	service	string	rwxrr	string[1255]	N/A
TA_STATE(k)	N/A	string	rwxr-xr	GET:"VAL"	N/A
				SET:"{NEW unset INV}	N/A
TA_REPOSTUXSERVICE	service	string	rwxrr	string[1127]	N/A
TA_REPOSSEVICETYPE	service	string	rwxrr	"{service oneway queue}"	"service
TA_REPOSSERVICEMODE	service	string	rwxrr	"{tuxedo webservice}"	"tuxedo"
TA_REPOSEXPORT	service	string	rwxrr	"{ Y N }"	"Y"
TA_REPOSINBUF	service	string	rwxrr	string[18]	N/A
TA_REPOSOUTBUF	service	string	rwxrr	string[08]	N/A
TA_REPOSERRBUF	service	string	rwxrr	string[08]	N/A
TA_REPOSINVIEW	service	string	rwxrr	string[032]	N/A
TA_REPOSOUTVIEW	service	string	rwxrr	string[032]	N/A
TA_REPOSERRVIEW	service	string	rwxrr	string[032]	N/A
TA_REPOSINBUFSCHEMA	service	string	rwxrr	string[01023]	N/A
TA_REPOSOUTBUFSCHEMA	service	string	rwxrr	string[01023]	N/A
TA_REPOSERRBUFSCHEMA	service	string	rwxrr	string[01023]	N/A

Table 40 METAREPOS Attribute Field Table (Continued)

Attribute Field	Level	Туре	Permissions	Values	Default
TA_ REPOSSVCDESCRIPTION	service	string	rwxrr	string[01024]	N/A
TA_REPOSSENDQSPACE	service	string	rwxrr	string[015]	N/A
TA_REPOSSENDQUEUE	service	string	rwxrr	string[015]	N/A
TA_REPOSRPLYQUEUE	service	string	rwxrr	string[015]	N/A
TA_REPOSERRQUEUE	service	string	rwxrr	string[015]	N/A
TA_REPOSRCVQSPACE	service	string	rwxrr	string[015]	N/A
TA_REPOSRCVQUEUE	service	string	rwxr-r	string[015]	N/A
TA_REPOSVERSION	service	string	rwxrr	string[01024]	N/A
TA_REPOSATTRIBUTES	service	string	rwxrr	string[01024]	N/A
TA_REPOSFIELDTBLS	service	string	rwxrr	string[01024]	N/A
TA_REPOSPARAM	parameter	string	rwxr-r	string[132]	N/A
TA_REPOSTYPE	parameter	string	rwxrr	"{ byte short integer float double string carray dec_t xml ptr fml32 view32 mbstring }	N/A
TA_REPOSSUBTYPE	parameter	string	rwxrr	string[032]	N/A
TA_REPOSACCESS	parameter	string	rwxrr	"{ in out err inout inerr outerr inouterr noaccess }	N/A
TA_REPOSCOUNT	parameter	long	rwxrr	0<=num<=32767	1
TA_REPOSPARAMDES CRIPTION	parameter	string	rwxrr	string[01024]	N/A
TA_REPOSSIZE	parameter	long	rwxrr	0<=num	N/A

Table 40 METAREPOS Attribute Field Table (Continued)

Attribute Field	Level	Туре	Permissions	Values	Default
TA_REPOSREQUIRED COUNT	parameter	long	rwxrr	0<=num<=32767	N/A
TA_REPOSFLDNUM	parameter	long	rwxrr	0<=num	N/A
TA_REPOSFLDID	parameter	long	rrr	0<=num	N/A
TA_REPOSVFBNAME	parameter	string	rwxrr	string[030]	N/A
TA_REPOSVFLAG	parameter	string	rwxrr	string[06]	N/A
TA_REPOSVNULL	parameter	string	rwxrr	string[032]	N/A
TA_REPOSPARAMSCHEMA	parameter	string	rwxrr	string[01023]	N/A
TA_REPOSPRIMETYPE	parameter	string	rwxrr	XML primitive data type, e.g. "anyType", "boolean", "token", unsignedByte", etc.	N/A
TA_REPOSEMBED	parameter	FML32	rwxrr		Empty record

- (x) Regular expression GET key field
- (r) Required field for object creation (SET TA STATE NEW)
- (*) GET/SET key, one or more required for SET operations
- (k) GET key

METAREPOS Attribute Semantics

TA_REPOSSERVICE: string[1...255]

Service name. This attribute accepts regular expressions as defined in rex(1) for metadata repository service information retrieval. Regular expressions cannot be used to update metadata repository service information.

Note: This field string length was [1...127] in Tuxedo 9.1 release.

TA_STATE:

GET: "{ VALid }"

A GET operation retrieves information for the selected service object(s). The following state(s) define TA_STATE returned in response to a GET request.

VALid Service object is defined. Note that this is the only valid state for service metadata repository.

SET: "{ NEW | unset | INValid }"

A SET operation updates information for the selected service object(s). The following state(s) define TA_STATE set in a set request. States not listed cannot be set

NEW	Create new service object. Successful return leaves the object in the VALid state.
unset	Modify an existing service object. This combination is not allowed in the INValid state. Successful return leaves the object state unchanged.
INValid	Delete service object. State change allowed only when in the VALid state. Successful return leaves the object in the INValid state.

TA_REPOSTUXSERVICE: string[1...127]

Actual tuxedo service name. By default, it has the same value as ${\tt TA_REPOSSERVICE}$.

TA_REPOSSERVICETYPE: "{service|oneway|queue}"

Service invocation type. This term comes from the Tuxedo Control.

- •"service" supports synchronous request/response.
- ·"oneway" supports request without response.
- · "queue" supports tpenqueue and tpdequeue.

TA_REPOSSERVICEMODE: "{tuxedo|webservice}"

Type of Service origination. This term comes from BEA SALT.

- "tuxedo" stands for a Tuxedo originated service definition.
- "webservice" stands for a SALT proxy service definition generated by BEA SALT wsdlcvt utility.

TA_REPOSEXPORT: "{ Y | N }"

Indicates whether a service object is available or not. This attribute is for Jolt Repository compatibility only. The default value is "Y".

TA_REPOSINBUF: string[1...8]

The service(s) input buffer type. Valid values: FML, FML32, VIEW, VIEW32, STRING, CARRAY, XML, X_OCTET, X_COMMON, X_C_TYPE, MBSTRING or a custom-defined type. Only one type is allowed.

Note: Limitation: A string of custom type may contains up to 8 characters. See "Managing Typed Buffers" in Programming an Oracle Tuxedo ATMI Application Using C

TA_REPOSOUTBUF: string[0...8]

The service(s) output buffer type (buffer returned from tpreturn() with TPSUCCESS status). Valid value is same as TA_REPOSINBUF. Note that this attribute can be null.

TA_REPOSERRBUF: string[0...8]

The service(s) error buffer type (buffer returned from tpreturn() with TPFAIL status). Valid value is same as TA_REPOSINBUF. Note that this attribute can be null.

TA_REPOSINVIEW: string[0...32]

View name for input parameters. This information is optional only if one of the following buffer types is used: VIEW, VIEW32, X_COMMON, X_C_TYPE.

TA_REPOSOUTVIEW: string[0...32]

View name for output parameters. Similar with TA_REPOSINVIEW.

TA_REPOSERRVIEW: string[0...32]

View name for output parameters. Similar with TA_REPOSINVIEW.

TA_REPOSINBUFSCHEMA: string[0...1023]

Customized message schema association for input buffer. This information is optional.

TA_REPOSOUTBUFSCHEMA: string[0...1023]

Customized message schema association for output buffer. Similar with TA REPOSINBUFSCHEMA.

TA_REPOSERRBUFSCHEMA: string[0...1023]

Customized message schema association for error buffer. Similar with TA REPOSINBUFSCHEMA.

TA REPOSSVCDESCRIPTION: string[0...1024]

String value for service description.

TA_REPOSSENDQSPACE: string[0...15]

String value for send queue space name. Optional only when TA_REPOSSERVICETYPE is "queue".

```
TA REPOSSENDOUEUE: string[0...15]
      String value for send queue name. Optional only when TA REPOSSERVICETYPE is
      "queue".
TA_REPOSRPLYQUEUE: string[0...15]
      String value for reply queue name. Optional only when TA_REPOSSERVICETYPE is
      "queue".
TA_REPOSERRQUEUE: string[0...15]
      String value for error queue name. Optional only when TA_REPOSSERVICETYPE is
      "queue".
TA REPOSRCVOSPACE: string[0...15]
      String value for receive queue space name. Optional only when TA_REPOSSERVICETYPE
      is "queue".
TA_REPOSRCVQUEUE: string[0...15]
      String value for receive queue name. Optional only when TA_REPOSSERVICETYPE is
      "queue".
TA_REPOSVERSION: string[0...1024]
      Any string defined by the user. Tuxedo does not interpret this attribute.
TA_REPOSATTRIBUTES: string[0...1024]
      Any string defined by the user. Tuxedo does not interpret this attribute.
TA_REPOSFIELDTBLS: string[0...1024]
      Optionally specifies a comma-separated list of field tables where the FML or FML32 fields
      used by this service can be found. Use the absolute path to describe each field table file.
TA REPOSPARAM: string[0...32]
      Parameter name.
TA_REPOSTYPE: "{ byte | short | integer | float | double | string | carray
| dec_t | xml | ptr | fml32 | view32 | mbstring }"
      Parameter type.
TA_REPOSSUBTYPE : string[0...32]
      A view name for view32 typed parameter.
TA_REPOSACCESS: '{ in | out | err | inout | inerr | outerr | inouterr |
noaccess }'
      Parameter access method.
TA REPOSCOUNT: 0<=num<=32767
      Maximum number of parameter occurrences. Default value is 1.
TA_REPOSPARAMDESC: string[0...1024]
      Parameter description string.
```

TA REPOSSIZE: 0<=num

Optional only if the following parameter types are used: carray, string, xml, mbstring.

TA_REPOSREQUIREDCOUNT: 0<=num<=32767

Minimum number of parameter occurrences.

TA REPOSFLDNUM: 0<=num

Optional only for FML/FML32 field parameter, field number definition.

TA REPOSFLDID: 0<=num

Optional only for FML/FML32 field parameter, field id. Note that this field cannot be written or updated.

TA_REPOSVFBNAME: string[0...30]

Optional only when parameter type is view/view32. It is used to specify the corresponding field name for views mapped to FML buffers.

TA_REPOSVFLAG: string[0...6]

Optional only when parameter type is view/view32. Using this field by following the rules of the "Flag" option defined in viewfile(5).

TA_REPOSVNULL: string[0...32]

Optional only when parameter type is view/view32. It is used to define user-specified NULL as the default NULL value for that parameter.

TA_REPOSPARAMSCHEMA: string[0...1023]

Optional for SALT proxy service (service with TA_REPOSSERVICEMODE=webservice). This value is generated by Oracle SALT wedlevt utility from converting an external WSDL file.

TA_REPOSPRIMETYPE: xml primitive data type

Optional for SALT proxy service (service with TA_REPOSSERVICEMODE=webservice). This value is generated by Oracle SALT wsdlcvt utility from converting an external WSDL file.

Valid values are: anyType, boolean, base64Binary, hexBinary, float, double, anyURI, QName, NOTATION, duration, dateTime, time, date, gYearMonth, gYear, gMonthDay, gDay, gMonth, string, normalizedString, token, language, Name, NCName, NMTOKEN, NMTOKENS, ID, IDREF, IDREFS, ENTITY, ENTITIES, decimal, integer, nonPositiveInteger, negativeInteger, nonNegativeInteger, positiveInteger, long, unsignedLong, int, unsignedInt, short, unsignedShort, byte, unsignedByte

TA_REPOSEMBED

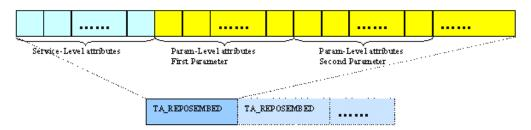
Optional only if the parameter is one of following types: fml32, view32. It is an embedded FML32 field to describe sub-parameters of the parameter.

Note: TA_REPOSEMBED field also is used to encapsulate attributes of each service once there might be multiple services in one FML32 buffer. Please see figure 6-1 and 6-2 for more information.

METAREPOS Buffer Format Diagram

Currently, METAREPOS input and output is in FML32 buffer format and is used to describe one or more instances of service metadata information. This FML32 typed buffer format is define in two modes: Standard Mode and Single Mode.

Figure 1 Standard Mode



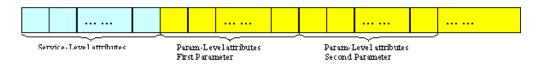
In standard mode, each service is encapsulated into one embedded TA_REPOSEMBED FML32 field. Users fill in METAREPOS attributes by following the restrictions defined in the METAREPOS service-level and parameter-level attribute tables.

• Output Buffers: All output buffers returned by the Tuxedo service metadata repository must use standard mode, no matter if one or more service objects are returned.

Note: For SET operations, TA_ERROR and TA_STATUS are included in each TA_REPOSEMBED buffer to indicate the set result of each service.

- Input Buffers: When using input buffer to specify services, standard mode is applied under the following conditions:
 - 1. SET operations (adding or updating) to outstanding multiple services
 - 2. When a user wants to use standard mode instead of single mode

Figure 2 Single Mode



Single mode can only be used in METAREPOS input buffers that specify one service only. Single mode can be applied under the following conditions:

- 1. SET operations to only one outstanding particular service
- 2. GET operations

METAREPOS Request Examples

1. Adding a service deposit to repository

Figure 3 Single Mode Request

```
TA OPERATIONSET
TA_CLASST_REPOSITORYTA_REPOSPARAM USERNAME
TA_STATENEWTA_REPOSTYPE string
TA REPOSACCESS-
TA_REPOSSERVICEdepositTA_REPOSCOUNT1
TA_REPOSEXPORTYTA_REPOSPARAMDESC"username"
TA REPOSINBUFFML32TA REPOSSIZE8
TA_REPOSOUTBUFFML32TA_REPOSREQUIREDCOUNT1
TA REPOSFLDNUM20001
TA_REPOSPARAMUSER_INFO
TA_REPOSTYPEFML32TA_REPOSPARAMSEX
TA_REPOSACCESSinTA_REPOSTYPEstring
TA_REPOSCOUNT1TA_REPOSACCESS-
TA_REPOSPARAMDESC"user accountTA_REPOSCOUNT1
information"TA_REPOSPARAMDESC-
TA_REPOSSIZE-(null)TA_REPOSSIZE6
TA_REPOSREQUIREDCOUNT1TA_REPOSREQUIREDCOUNT1
TA_REPOSFLDNUM20000TA_REPOSFLDNUM20002
TA_REPOSEMBED
                                            These parameters
TA_REPOSPARAMACCOUNT_ID
                                            are embedded in
TA_REPOSTYPEinteger
                                            TA_REPOSEMBED
TA_REPOSACCESSin
TA_REPOSCOUNT1
TA_REPOSPARAMDESC"deposit account"
TA_REPOSSIZE-
TA REPOSREOUIREDCOUNT1
TA_REPOSFLDNUM20003
TA_REPOSEMBED-(null)
TA_REPOSPARAMSAMOUNT
TA_REPOSTYPEstring
TA REPOSACCESSin
TA_REPOSCOUNT-
TA_REPOSPARAMDESC"deposit amount"
TA_REPOSSIZE15
TA_REPOSREQUIREDCOUNT-
TA_REPOSFLDNUM20004
```

TA_REPOSPARAM SBALANCE
TA_REPOSTYPE string
TA_REPOSACCESS out
TA_REPOSCOUNT -

TA_REPOSPARAMDESC "account balance"

TA_REPOSSIZE 15
TA_REPOSREQUIREDCOUNT TA_REPOSFLDNUM 20005

TA_REPOSPARAM STATLIN
TA_REPOSTYPE string
TA_REPOSACCESS out
TA_REPOSCOUNT TA_REPOSPARAMDESC TA_REPOSSIZE 15
TA_REPOSREQUIREDCOUNT TA_REPOSFLDNUM 20006

Figure 4 Standard Mode Request

TA_OPERATIONSET
TA_CLASST_REPOSITORY
TA_STATENEW

TA_REPOSEMBED

The entire service definition is embedded in TA_REPOSEMBED

TA_REPOSSERVICEdeposit

TA_REPOSEXPORTYTA_REPOSPARAMUSERNAME

TA_REPOSTYPEstring

TA_REPOSINBUFFML32TA_REPOSACCESS-

TA_REPOSOUTBUFFML32TA_REPOSCOUNT1

TA_REPOSPARAMDESC"user name"

TA_REPOSPARAMUSER_INFOTA_REPOSSIZE8

TA_REPOSTYPEFML32TA_REPOSREQUIREDCOUNT1

TA_REPOSACCESSinTA_REPOSFLDNUM20001

TA_REPOSCOUNT1

TA_REPOSPARAMDESC"user account TA_REPOSPARAMSEX

information "TA_REPOSTYPEstring

TA_REPOSSIZE-(null)TA_REPOSACCESS-

TA_REPOSREQUIREDCOUNT1TA_REPOSCOUNT1

TA_REPOSFLDNUM20000TA_REPOSPARAMDESC-

TA_REPOSEMBEDTA_ POSSIZE6

TA_REPOSREQUIREDCOUNT1

TA_REPOSPARAMACCOUNT_IDTA_REPOSFLDNUM20002

TA_REPOSTYPEinteger

TA_REPOSACCESSin

TA_REPOSCOUNT1

TA_REPOSPARAMDESC"deposit account"

TA REPOSSIZE-

TA_REPOSREQUIREDCOUNT1

TA REPOSFLDNUM20003

TA_REPOSEMBED-(null)

TA REPOSPARAMSAMOUNT

TA_REPOSTYPEstring

TA REPOSACCESSin

TA_REPOSCOUNT-

TA_REPOSPARAMDESC"deposit amount"

TA_REPOSSIZE15

TA REPOSREOUIREDCOUNT-

 ${\tt TA_REPOSFLDNUM20004}$

TA_REPOSPARAMSBALANCE

These parameters are embedded in

TA_REPOSEMBED

```
TA_REPOSTYPEstring
```

TA_REPOSACCESSout

TA_REPOSCOUNT-

TA_REPOSPARAMDESC"account balance"

TA_REPOSSIZE15

TA_REPOSREQUIREDCOUNT-

TA_REPOSFLDNUM20005

TA_REPOSPARAMSTATLIN

TA_REPOSTYPEstring

TA_REPOSACCESSout

TA_REPOSCOUNT-

TA_REPOSPARAMDESC-

TA_REPOSSIZE15

TA_REPOSREQUIREDCOUNT-

TA REPOSFLDNUM20006

2. Delete service deposit and transfer

Listing 5 Delete Service Deposit and Transfer

TA_OPERATION SET

A_CLASS T_REPOSITORY

TA_STATE DEL

TA_REPOSSERVICE deposit, transfer

See Also

tmloadrepos(1), tpgetrepos(3c), tpsetrepos(3c), MIB(5), TMMETADATA(5).

MIB(5)

Name

MIB-Management Information Base

```
#include <fml32.h>
#include <fml1632.h> /* Optional */
#include <tpadm.h>
#include <cmib.h> /* Component MIB Header */
```

Description

An Oracle Tuxedo system application consists of distinct components (for example, Oracle Tuxedo, Workstation), each administered using a Management Information Base (MIB) defined specifically for that component. These component MIBs are defined in individual reference pages each addressing the MIB for a particular part of the system. For example, the reference page TM_MIB(5) defines the MIB used to administer the fundamental aspects of an Oracle Tuxedo application.

However, component MIBs do not provide sufficient definition of the interfaces involved to provide the necessary access. This reference page, MIB(5), describes the generic interfaces through which an administrator, operator or user interacts with any of the defined component MIBs. The generic interface to each Oracle Tuxedo system MIB consists of two main parts.

The first part of the generic interface is a description of how existing Oracle Tuxedo system interfaces are used to provide access to administrative services responsible for supporting the component MIBs. FML32, an Oracle Tuxedo system buffer type, is used as the vehicle for passing input to and receiving output from component MIBs. ATMI request/response verbs are used as the interface to component MIBs, which are implemented as system-supplied services. Details on interaction between an administrative user and component MIBs using FML32 buffers ATMI verbs are provided in the ?\$paratext>?and ?\$paratext>? sections later in this reference page.

The second part of the generic interface is the definition of additional input and output FML32 fields that are used in interactions with all component MIBs. The additional FML32 fields extend the power of requests (for example, by allowing operation codes to be specified) and add generic response attributes (for example, error codes and explanatory text). Details on additional FML32 fields are provided in the ?\$paratext>? and ?\$paratext>? sections found later in this reference page.

The ?\sparatext>? section gives examples of the use of existing ATMI verbs and the additional FML32 fields as they might be used for administrative interaction with component MIBs.

In addition to defining how users interface with component MIBs to administer an application, this reference page establishes the format used in the component MIB reference pages to define classes (see ?\$paratext>?).

Two generic classes are defined in this reference page: T_CLASS and T_CLASSATT. These two classes are used to identify administrative classes and to tune class/attribute permissions. For additional information pertaining to all MIB(5) class definitions, see MIB(5) Additional Information on page 266. The ?\$paratext>? section lists error codes that may be returned by component MIB system services.

Authentication

Users are authenticated as they attempt to join the application (see tpinit(3c)). At tpinit() time, administrators and operators can ask to join the application with a client name of either tpsysadm or tpsysop. These two cltname values are reserved and can only be associated with administrators and operators of the application.

The administrator who initially configures an application determines the level of security to be included by choosing a particular security type. Available security types are:

- No security
- Application password authentication
- Application password plus an application specific authentication service

The choice of security type determines the flexibility and security in allowing administrator and operator access to the component MIBs via the AdminAPI.

The most secure and flexible security type is an application password plus an application-specific authentication server (see AUTHSVR (5)). This method allows the administrator to permit access to any user or to only specified users provided they supply the appropriate password to the authentication server.

In the absence of an application specific authentication server, a client must satisfy the authentication requirements of the application (either none or application password), specify one of the special client names in the cltname field of the TPINIT structure and be running as the Oracle Tuxedo administrator for the local UNIX system to qualify for special administrator or operator permissions. In any case, a successfully joined client is assigned a key by the system; the key is delivered with all requests it makes. Clients properly authenticated as either tpsysadm

or tpsysop are assigned an authentication key that lets the system know they have special privileges.

Administrative authentication, as specified, is applicable only to clients that join the system prior to accessing the API. Servers making use of the API are treated the same as the client on whose behalf they are processing. Service requests made from within tpsvrinit() or tpsvrdone() are treated as coming from the administrator.

FML32

Application administration using Oracle Tuxedo system defined component MIBs is supported exclusively through the FML32 buffer type. Application programs accessing MIB information must be written to allocate, manipulate and update FML32 typed buffers. There are two main approaches to using FML32 as detailed in Fintro() and summarized here.

The most direct way to interface to FML32 is to include the <fm132.h> header file instead of the standard <fm1.h> header file and then to use the FML32 version of each relevant FML interface specified in the *Oracle Tuxedo ATMI FML Function Reference*. For example, one would use Fchg32() instead of using Fchg().

Another method for interfacing with FML32 is to include both the $\leq fm132.h$ > header file and the $\leq fm11632.h$ > header file. These two header files work together to allow the user to program to the base FML interfaces (for example, Fchg()) and yet actually invoke the FML32 version of each interface.

ATMI

Application programs access and update component MIB specific attribute information by allocating FML32 typed buffers, populating them with request data, sending the requests for servicing, receiving the replies to the service requests and extracting information regarding the results from the reply. The population and extraction of information to and from the FML32 typed buffers involves the FML32 interfaces as described above. Buffer allocation, sending requests and receiving replies is done using the general purpose ATMI routines listed below within the guidelines and restrictions listed. MIB requests for all components should be sent to the core Oracle Tuxedo component MIB service, ".TMIB". This service not only acts as an agent for servicing TM_MIB(5) requests, it also directs requests targeted for other component MIBs so that the user need not be concerned with matching service names to MIBs and classes.

```
tpalloc()
```

Allocate FML32 typed buffers to be used in sending requests and/or receiving replies to/from Oracle Tuxedo system MIB services. The FML32 buffer type has no subtypes and a minimum default size of 1024 bytes.

tprealloc()

Reallocate FML32 typed buffers.

tpcall()

Call Oracle Tuxedo system MIB service, ".TMIB", with a populated FML32 typed buffer as input and with an allocated FML32 typed buffer in which to store the output returned from the service. The buffer length for the input buffer may be specified as 0 since FML32 is a self-describing buffer type. The TPNOTRAN flag should be used if the call is being made within a transaction; otherwise, there are no specific requirements or restrictions on the use of the flags defined for this verb.

tpacall()

Asynchronously call Oracle Tuxedo system MIB service, ".TMIB", with a populated FML32 typed buffer as input. The buffer length for the input buffer may be specified as 0 since FML32 is a self-describing buffer type. The TPNOTRAN flag should be used if the call is being made within a transaction; otherwise, there are no specific requirements or restrictions on the use of the flags defined for this verb.

tpgetrply()

Get reply for a previously generated asynchronous call to the Oracle Tuxedo system MIB service, ".TMIB". The reply is received into a previously allocated FML32 typed buffer. There are no specific requirements or restrictions on the use of the flags defined for this yerb.

tpenqueue()

Enqueue a request to the Oracle Tuxedo system MIB service, ".TMIB", for later processing. The buffer length for the input buffer may be specified as 0 since FML32 is a self-describing buffer type. There are no specific requirements or restrictions on the use of the flags defined for this verb; however, the TMQFORWARD (5) server configured by the application to handle forwarding of these requests should be started with the -n (tpcal1() with TPNOTRAN flag set) and -d (delete) options.

tpdequeue()

Dequeue the reply for a previously enqueued request to the Oracle Tuxedo system MIB service, ".TMIB". The reply is received into a previously allocated FML32 typed buffer. There are no specific requirements or restrictions on the use of the flags defined for this verb.

Input

There are certain FML32 fields used to characterize and control administrative requests to any Oracle Tuxedo system MIB. These fields are defined in this reference page as well as in the header file <tpadm.h>. The corresponding field table file can be found in \${TUXDIR}/udataobj/tpadm. These fields are added to an FML32 request buffer in addition to

any component MIB specific fields necessary before making the administrative service request. The fields are described below and followed by a table summarizing the operations for which each field is required, optional or unused.

TA OPERATION

String valued field identifying the operation to be performed. Valid operations are GET, GETNEXT and SET.

TA_CLASS

String valued field identifying the class being accessed. Class names are defined within component MIB specific reference pages.

TA_CURSOR

String valued FML32 field returned by the system on a previous GET or GETNEXT operation. The value returned must be transferred by the application to the subsequent request buffer so that the system can determine current retrieval position.

TA OCCURS

Long valued FML32 field identifying how many objects are to be retrieved on a GET or GETNEXT operation. If this field is not specified, all matching objects are returned, space permitting.

TA_FLAGS

Long valued FML32 field identifying generic and component MIB specific flag values. Component MIB specific values that may be set in this attribute are defined within each component MIB reference page. Generic flag values and uses are listed below.

MIB_LOCAL

This flag is used to modify retrievals from certain classes defined in this MIB. For a number of classes in this MIB, there exists both global information (available at any site in an active application) and local information (available on the particular site where the object is active). Requests to retrieve information from these classes will by default retrieve only the global information and not the local for efficiency. If the application user is willing to wait for local information to be collected, possibly from multiple sites, this flag should be set on the retrieval request. Classes with local information have local attributes listed last in the attribute table with a subheading indicating that they are local attributes. Classes which have only local information will automatically default to retrieving local information even if this flag value is not set.

MIB_PREIMAGE

indicates that a pre-image check must be passed before a SET operation will be performed. A pre-image check insures that occurrence 0 of any MIB specific class

attributes match the existing object. If so, the object is updated using occurrence 1 of any MIB specific class attributes. Attributes occurring less than two times are not considered for pre-image checking. Multiply occurring fields are checked if their associated count attribute is specified twice.

MIB SELF

This flag is used as a shorthand to indicate that identification attributes for the client or server originating the request should be added to the request buffer prior to processing. For clients, TA_CLIENTID is added and for servers, TA_GRPNO and TA_SRVID are added.

TA FILTER

Long valued FML32 field that may be specified with up to 32 occurrences to indicate the specific class attributes that should be returned. An occurrence with the value 0 may be specified to end the list but is not required. A list with an initial attribute value of 0 will return no class specific attributes but will return a count of class objects matched.

TA_MIBTIMEOUT

Long valued FML32 field identifying the time, in seconds, that should be allowed within the component MIB service to satisfy the request. A value less than or equal to 0 indicates that the component MIB service should not undertake any blocking operation. If unspecified, this value defaults to 20.

TA_CURSORHOLD

Long valued FML32 field identifying the time, in seconds, that a system snapshot generated from an initial GET operation should be held after the current GET or GETNEXT operation is satisfied before disposing of it. A value less than or equal to 0 indicates that the snapshot should be disposed of after satisfying the current request. If unspecified, this value defaults to 120.

In the following table, R indicates a required INPUT attribute, O an optional INPUT attribute, and — an unused INPUT attribute.

Table 41 Input Table

Attribute	Туре	GET	GETNEXT	SET
TA_OPERATION	string	R	R	R
TA_CLASS	string	R	_	R
TA_CURSOR	string		R	_
TA_OCCURS	long	О	О	_
TA_FLAGS	long	О	О	0
TA_FILTER	long	О	_	_
TA_MIBTIMEOUT	long	О	О	О
TA_CURSORHOLD	long	О	О	_

Output

Output from successful administrative requests consists of one or more MIB specific objects and one occurrence of the generic output fields. In general, multiple MIB specific objects are reflected in the output buffer by multiple occurrences of each class attribute returned. Occurrence 0 of each attribute relates to the first object, occurrence 1 to the second object, and so on. Exceptions to this guideline are noted in the component MIB reference pages. Intermediate occurrences without values for certain attributes may have FML32-defined NULL field values inserted as place holders. A successful SET operation returns a single object reflecting the object after the operation was performed. A successful GET or GETNEXT operation may return 0 or more occurrences depending on how many occurrences were requested (see TA_OCCURS below), how many occurrences were matched by the specified key fields and space limitations within the MIB specific system service.

It is important to note that not all attributes defined for any class may necessarily be returned for any request depending on object state, interoperating release environments and/or input request filters. Administrative programmers should avoid implicit dependencies on the presence of certain attributes in output buffers and should instead explicitly check for the presence of attribute values.

To repeat, the reply to a successfully processed administrative request includes certain generic fields that apply to all MIBs. The fields are defined in the header file <tpadm.h>. The corresponding field table file can be found in \${TUXDIR}/udataobj/tpadm. The generic reply

fields are added to a the reply buffer and returned with the component MIB specific fields. The generic reply fields are described below.

TA_CLASS

String valued field identifying the class represented in the reply buffer. Class names are defined within component MIB specific reference pages.

TA OCCURS

Long valued FML32 field identifying how many objects are in the reply buffer.

TA MORE

Long valued FML32 field identifying how many additional objects matching the request key fields are being held in a system snapshot for later retrieval. This field is not returned for SET operations.

TA_CURSOR

String valued FML32 field identifying the position within a system held snapshot. This field must be added to the request buffer for a subsequent GETNEXT operation. The value of this field should not be interpreted or modified by the application user. This field is not returned for SET operations.

TA_ERROR

Long valued FML32 field identifying a non-negative return code characterizing the successful return. Generic return codes and their meaning are defined below.

TAOK

The operation was successfully performed. No updates were made to the application.

TAUPDATED

An update was successfully made to the application.

TAPARTIAL

A partial update was successfully made to the application.

Administrative requests that fail within MIB specific system service processing return an application service failure to the application including the original request and generic fields used to characterize the error. Application service failures are indicated by a TPESVCFAIL error return from tpcall() or tpgetrply(). Application service failures returned via the TMQFORWARD(5) server will appear on the error queue specified on the original request (assuming the -d option was specified on the server command line). Generic fields used to characterize failed administrative requests are listed below.

TA_ERROR

Long valued FML32 field identifying the particular error that occurred. Error codes may be generic in which case they are listed in the "DIAGNOSTICS" section of this reference page, or they may be specific to a component MIB, in which case they are described on the individual component MIB reference page.

TA_STATUS

String valued FML32 field providing a textual description of the error.

```
TA BADFLD
```

Long valued FML32 field providing the field identifier of the offending field in cases where an error can be attributed to the value in a particular field. In cases where errors are caused by the combination of values in multiple fields, there may be multiple occurrences of this field.

Usage

Include Files

Application programs written to interface with component MIBs must include certain header files. <fm132.h> defines macros, structures and function interfaces necessary for accessing and updating FML32 typed buffers. <fm11632.h> defines a mapping from the generic FML interface macros, structures and functions to the FML32 versions and may optionally be included. <tpadm.h> defines the FML32 field names contained in this reference page. Additionally, any component MIB specific header files must be included to gain access to FML32 field definitions specific to that component MIB.

Example:

```
#include <fml32.h>
#include <tpadm.h>
#include <cmib.h> /* Component MIB Header */
```

Buffer Allocation

Interaction with a component MIB requires an FML32 typed buffer to carry the request to the service that acts on it. The ATMI verb tpalloc() allocates the buffer using FMLTYPE32 (defined in <fml32.h>) as the value for the type argument. There is no subtype for FML32 buffers so the subtype argument of tpalloc() can be NULL. The default minimum size for an FML32 buffer is 1024 bytes. Specifying 0 for the size argument of tpalloc() results in a buffer of minimum size. If the user knows that a larger buffer is needed, it may be allocated by specifying a value larger than the system minimum for size.

Example:

```
rqbuf = tpalloc(FMLTYPE32, NULL, 0);
```

Building MIB Requests

Once an FML32 typed buffer is allocated, the user needs to populate it with both generic MIB field values and values specific to the component MIB being addressed. The most common interfaces used to add values to a request buffer are the FML verbs Fadd32() and Fchg32(). In the event that a field cannot be added because the request buffer is full, the buffer may need to be reallocated using the ATMI verb tprealloc().

Example:

```
/*
 * Does not include error processing, bigger_size provided
 * by the user, not by the system. Fchg32 used to insure that
 * field occurrence 0 is set if we are reusing a buffer.
 */
if (Fchg32(rqbuf, TA_MIBFIELD, 0, "ABC", 0) == -1) {
  if (Ferror32 == FNOSPACE) {
    rqbuf = tprealloc(rqbuf, bigger_size);
    Fchg32(rqbuf, TA_MIBFIELD, 0, "ABC", 0);
  }
}
```

Controlling MIB Requests

In addition to attributes specific to each component MIB, there are required and optional attributes defined in this reference page that control the operation requested of the component MIB.

The required generic attributes are TA_OPERATION and TA_CLASS.

TA_OPERATION specifies the operation to be performed on the MIB being accessed. Valid operations are GET, GETNEXT and SET.

TA_CLASS specifies the MIB class being accessed. Class names are defined within the component MIB reference pages. If TA_OPERATION is GETNEXT, an additional attribute, TA_CURSOR, is required. TA_CURSOR is a field returned on a previous GET or GETNEXT operation. It is used by the system on the subsequent request to determine retrieval position.

The optional attributes TA_OCCURS, TA_FLAGS, TA_FILTER, TA_MIBTIMEOUT and TA_CURSORHOLD may be used in addition to the required attributes to further tailor the request.

TA_OCCURS

Specifies how many objects are to be retrieved on a GET or GETNEXT operation. If unspecified, all occurrences are retrieved, space permitting.

TA FLAGS

Used to specify flag values. Some generic flags are defined in this reference page; others are defined in each component MIB reference page.

TA FILTER

Restricts the attribute values returned for a GET operation. If unspecified, is a long valued FML32 field used to all available class attribute values are returned.

TA MIBTIMEOUT

Specifies the time, in seconds, that should be allowed within the component MIB service to satisfy the request. A value less than or equal to 0 indicates that the component MIB service should not undertake any blocking operation. If unspecified, this value defaults to 20.

TA CURSORHOLD

Specifies the time, in seconds, that a system snapshot generated from an initial GET operation should be held after the current GET or GETNEXT operation is satisfied before disposing of it. A value less than or equal to 0 indicates that the snapshot should be disposed of after satisfying the current request. If unspecified, this value defaults to 120.

Example:

```
/* GET 1st 5 objects */
Fchg32(rqbuf, TA_OPERATION, 0, "GET", 0);
Fchg32(rqbuf, TA_CLASS, 0, "classname", 0);
n = 5;
Fchg32(rqbuf, TA_OCCURS, 0, n, 0);
/* Make request, see Sending MIB Requests below */
/* Reply is stored in rpbuf and contains cursor */
/*
  * GETNEXT 5 objects. Transfer TA_CURSOR from rpbuf.
  * Reuse rqbuf generated above. Dispose of snapshot after
  * request, that is, set TA_CURSORHOLD to 0.
  */
Fchg32(rqbuf, TA_OPERATION, 0, "GETNEXT", 0);
Fchg32(rqbuf, TA_CURSOR, 0, Ffind32(rpbuf, TA_CURSOR, 0, NULL), 0);
n = 0;
```

```
Fchg32(rqbuf, TA_CURSORHOLD, 0, n, 0);
/* Make request, see Sending MIB Requests below */
```

Component MIB Fields

Component MIB key fields specified on a GET or GETNEXT are used to select a set of objects. Non-key fields are ignored by the component MIB.

Component MIB key fields specified on a SET operation are used to identify the particular object to be updated. Non-key fields are processed as updates to the object identified by the key fields. The user may optionally specify a pre-image which must match the current object image before an update (SET) is allowed. A user indicates that a pre-image is provided by setting the MIB_PREIMAGE bit in the TA_FLAGS attribute of the request. The key fields specifying the object to be updated are taken from the pre-image (field occurrence 0). If key fields are also specified in the post-image, they must match exactly or the request fails. Only attributes that are part of the class and have two attribute values specified in the input buffer are considered for pre-image matching. Attributes with single values are processed as new values to be set for the indicated class object.

Example:

```
Fchg32(rqbuf, TA_OPERATION, 0, "GET", 0);
Fchg32(rqbuf, TA_CLASS, 0, "classname", 0);
Fchq32(rqbuf, TA_MIBKEY, 0, "keyvalue", 0);
n = 1;
Fchg32(rqbuf, TA_OCCURS, 0, n, 0); /* GET 1st matching occurrence */
/* Make request, see Sending MIB Requests below, reply in rpbuf */
/* Use rpbuf as pre-image and update TA MIBFIELD value
 * if matching
 * /
Fcpy32(newrq, rpbuf);
Fconcat32(newrq, rpbuf); /* Add 2nd identical copy */
Fchg32 (newrg, TA_OPERATION, 0, "SET", 0);
n = MIB PREIMAGE;
Fchq32(newrq, TA_FLAGS, 0, n, 0);
Fchg32(newrg, TA_MIBFIELD, 1, "newval", 0); /* Post-image */
/* Make request, see Sending MIB Requests below */
```

Sending MIB Requests

All component MIB requests flow through the core Oracle Tuxedo component MIB service, ".TMIB". This service not only acts as an agent for servicing TM_MIB(5) requests, it also directs requests targeted for other component MIBs so that the user need not be concerned with matching service names to MIBs and classes. Service requests can be generated using any of the request/response oriented service verbs in ATMI: tpcall(), tpacall() and tpenqueue(). The user has access to all flags and capabilities defined for these interface functions. The only constraint imposed here is that the ".TMIB" service must be invoked outside the scope of any transaction. This means that when using tpcall() or tpacall() to direct administrative requests within a transaction, the TPNOTRAN flag should be used or the user will get a failure (TPETRAN). When using tpenqueue() to direct requests, the TMQFORWARD server must be started with the -n option so that the forwarded service requests may be made outside of transactional boundaries.

Example:

```
/* Build request as shown above */
/* Send request and wait for reply */
flags = TPNOTRAN | TPNOCHANGE | TPSIGRSTRT;
rval = tpcall(".TMIB", rqbuf, 0, rpbuf, rplen, flags);
/* Send request and get descriptor back */
flags = TPNOTRAN | TPSIGRSTRT;
cd = tpacall(".TMIB", rqbuf, 0, flags);
/* Enqueue request, assumes qctl already setup */
flags = TPSIGRSTRT;
rval = tpenqueue("queue", ".TMIB", qctl, rqbuf, 0, flags);
```

Receiving MIB Replies

Replies from component MIBs may be received in one of three ways depending on how the original request was generated. If the original request was generated using tpcall(), a successful return from tpcall() indicates that the reply has been received. If the original request was generated using tpacall(), the reply may be received using tpgetrply(). If the original request was generated using tpenqueue() and a reply queue was specified in the queue control structure, the reply may be received using tpdequeue(). All supported flags on these various calls may be used as appropriate.

Example:

```
/* Build request as shown above */
/* Send request and wait for reply */
```

```
flags = TPNOTRAN | TPNOCHANGE | TPSIGRSTRT;
rval = tpcall(".TMIB", rqbuf, 0, rpbuf, rplen, flags);
/* Receive reply using call descriptor */
flags = TPNOCHANGE | TPSIGRSTRT;
rval = tpgetrply(cd, rpbuf, rplen, flags);
/* Receive reply using TPGETANY, may need to change buffer type */
flags = TPGETANY | TPSIGRSTRT;
rval = tpgetrply(rd, rpbuf, rplen, flags);
/* Dequeue reply, assumes qctl already setup */
flags = TPNOCHANGE | TPSIGRSTRT;
rval = tpdequeue("queue", "replyq", qctl, rpbuf, rplen, flags);
```

Interpreting MIB Replies

In addition to attributes specific to a component MIB certain generic MIB fields may be returned in response to an administrative request, These additional attributes characterize the results of the original request and provide values that can be used in subsequent requests if necessary.

Successful GET or GETNEXT operations return:

• TA_CLASS

Class name.

• TA OCCURS

Number of matching objects retrieved.

• TA_MORE

Number of matching objects left to be retrieved.

• TA_CURSOR

Cursor to be provided on subsequent retrieval.

• TA ERROR

Set to the non-negative return value TAOK.

• All available component MIB specific attributes

Occurrence 0 of each attribute represents the first retrieved object, occurrence 1 the second, and so on. Exceptions to this rule are identified as appropriate in the component MIB reference pages.

Successful SET operations return:

• TA_CLASS

Class name.

• TA ERROR

Set to a non-negative return value. TAOK indicates that the request was successful but no information was updated. This can happen because no changes were specified or because the changes specified match the current state of the object. TAUPDATED indicates that the request was successful and the information was updated. TAPARTIAL indicates that the request was successful but the update was only made partially within the system. This may occur because of network failures or message congestion and the system will synchronize the unupdated sites as soon as possible.

• All available component MIB specific attributes

Since only one object may be updated at once, only one object will be returned. The returned attributes reflect the object after the update.

Failed operations of any type return:

- Fields specified on the original request
- TA_ERROR

Set to a negative return value indicating the cause of the failure. Generic error codes are specified in the Diagnostics section of this reference page. Component MIB specific error codes (non-overlapping, both with each other and with the generic codes) are specified on each MIB reference page.

• TA_BADFLD

Field identifier of the offending field.

• TA STATUS

Textual description of error condition.

Limitations

FML32 buffers with multiple occurrences of fields do not allow for empty fields in a sequence of occurrences. For example, if you set a value for occurrence 1 and occurrence 0 does not yet exist, FML32 automatically creates occurrence 0 with an FML32 defined NULL value. FML32-defined NULL values are 0 for numeric fields, 0-length (NULL) strings for string fields and the character '\0' for character fields. Because of this limitation, GET operations, which may at times return

objects with different sets of attributes, may artificially break up the sets of objects returned to the user so as to not include NULL FML32 fields that do not accurately reflect the state of the object.

Workstation clients on DOS, Windows and OS/2 are currently limited to 64K FML32 buffers; therefore, the system restricts return buffers to be less than 64K per buffer.

Administrative API access is not available through the COBOL version of ATMI since COBOL has limited support for FML32 buffer type.

Requests to any component MIB cannot be part of an application transaction. Therefore, any calls to tpcall() or tpacall() directed to a component MIB and made within an active transaction should set the TPNOTRAN flag on the call. However, requests may be enqueued for future delivery to a component MIB using the ATMI verb tpenqueue() within a transaction. The enqueuing of the request will take place within a transaction while the processing within the component MIB will not. The use of the TMQFORWARD(5) server in this context requires that TMQFORWARD be started with the -n command line option so that request may be forwarded to the MIB service in non-transactional mode. Because of the non-transactional nature of component MIB services, it is also recommended that the -d option for TMQFORWARD be used so that service failures are delivered to the failure queue immediately rather than retrying the request.

Field identifiers for generic MIB fields and for component MIBs will be allocated in the range 6,000 to 8,000 inclusive. Therefore, applications which intend to mix administrative actions with user actions should make sure to allocate field identifiers appropriately.

Class Descriptions

Each class description section has four subsections:

Overview

High level description of the attributes associated with the class.

Attribute Table

A table that lists the name, type, permissions, values and default for each attribute in the class. The format of the attribute table is described below.

Attribute Semantics

Tells how each attribute should be interpreted.

Limitations

Limitations in the access to and interpretation of this class.

Attribute Table Format

As described above, each class is defined in four parts. One part is the attribute table. The attribute table is a reference guide to the attributes within a class and how they may used by administrators, operators and general users to interface with an application. There are five components to each attribute description in the attribute tables: name, type, permissions, values and default. Each of these components is discussed in detail below:

Name:

FML32 field identifier name used to identify this attribute value within an FML32 buffer. Attributes may be arranged in groups of closely related attributes. No special meaning should be implied from the groupings; they are intended only to improve the usability of the table. A notation (r), (k), (x) or (*) may appear after an attribute name or value. The meaning of the notation is as follows:

- (r)—the field is required when a new object is created
- (k)—indicates a key field for object retrieval
- (x)—indicates a regular expression key field for object retrieval
- (*)—the field is a SET key for object modification

SET operations on classes with one or more SET keys defined (see * above) must include values for one or more of the attribute values defined as SET keys. The SET keys specified must be sufficient to identify exactly one object within the class. SET keys are always key fields for object retrieval and therefore the (k) notation is implied though not specified. SET keys are not however always required fields when creating NEW objects and will be marked with the (r) notation if they are required.

Type:

Data type of the attribute value. Data types are defined in C language notation, that is, long, char and string. In a program, data type can be determined by using the FML32 function Fldtype32(), which returns the FML32 define representing the data type; that is, FLD_LONG, FLD_CHAR and FLD_STRING (see Fldtype, Fldtype32(3fml).

Permissions:

Access and update permissions are split into three groups of three each, in the manner of UNIX system permissions. However, in the attribute tables the three groups represent permissions for administrators, operators and others rather than for owner, group and others as is the case in UNIX. For each group there are three permissions positions that have the following meanings.

Position 1—Retrieval permissions

- r Attribute may be retrieved.
- R Attribute may be retrieved only when the object state is ACTive or ACTive equivalent. See the description of the TA_STATE attribute value for each class to determine which states qualify as ACTive equivalent. This attribute represents transient information that is not persistent across distinct activations of the object.
- k Attribute may be specified only as a key field for retrieval or update.
- K Attribute may be specified only as a key field for retrieval or update and then only when the object state is ACTive or ACTive equivalent. See the description of the TA_STATE attribute value for each class to determine which states qualify as ACTive equivalent.

Position 2—Inactive update permissions

- W Attribute may be updated when the object is in an INActive or INActive equivalent state. See the description of the TA_STATE attribute value for each class to determine which states qualify as INActive equivalent.
- u Attribute may be updated as described for the w permissions value. In addition, the combination of all attribute values identified with the u permissions character must be unique within the class.
- U Attribute may be updated as described for the w permissions value. In addition, the attribute value must be unique for the attribute within the class.

Position 3—Active update permissions

- X Attribute may be updated when the object is in an ACTive or ACTive equivalent state. See the description of the TA_STATE attribute value for each class to determine which states qualify as ACTive equivalent.
- X Attribute may be updated when the object is in an ACTive or ACTive equivalent state. See the description of the TA_STATE attribute value for each class to determine which states qualify as ACTive equivalent. This attribute represents transient information and updates to this attribute value are not persistent across distinct activations of the object.
- y Attribute may be updated when the object is in an ACTive or ACTive equivalent state. However, there are limitations on when the change will affect objects of this or other classes. Consult the textual description of the attribute in the Attribute Semantics section for the class for more details. See the description of the TA_STATE attribute value for each class to determine which states qualify as ACTive equivalent.

Values

Values that may be set and/or retrieved with respect to this attribute. Certain formatting conventions are followed in listing attribute values.

LITSTRING	Literal string value.
num	Numeric value.
string[xy]	String value between x and y characters in length, not including the terminating NULL character.
LMID	Shorthand for <i>string</i> [130] (<i>no commas allowed</i>). Represents a logical machine identifier.
$\{x \mid y \mid z\}$	Select one of x , y or z .
$\{x \mid y \mid z\}$	Select zero or one of x , y or z .
$\{x \mid y \mid z\}$,*	Zero or more occurrences of x , y or z in a comma-separated list.
low=num	Numeric value greater than or equal to 10w.
low = num high	Numeric value greater than or equal to 10w and less than high.

GET:	State attribute values that may be returned or specified as key values on a retrieve (GET) operation. Values shown are always the three letter state abbreviation. The expanded state name is shown in the text describing the TA_STATE for the class. Input specifications may be made in either the shorthand or expanded form and are case-insensitive. Output states are always returned in expanded format with all upper case.
SET:	State attribute values that may be set on an update (SET) operation. Use of abbreviations is allowed as described above.

Default:

Default used when creating a new object, that is, state change from INValid to NEW. The value N/A is shown in this column for attributes that are required, derived or only available when the object is active.

TA_STATE Syntax

The TA_STATE attribute field is a member of each class defined. The semantics of this attribute are defined on a class by class basis. For the sake of brevity, TA_STATE values are often specified in a three character shorthand notation. When an expanded version of a TA_STATE value is shown, the three shorthand letters are capitalized and the rest of the letters (if any) are displayed in lowercase. Input TA_STATE values may be in either shorthand or long notation and are case insensitive. Output TA_STATE values are always full length uppercase. The following example should help clarify the use of the TA_STATE attribute:

Full Name : ACTive
Shorthand : ACT
Output Value : ACTIVE

Valid Input: ACT, act, AcTiVe, active

T_CLASS Class Definition

Overview

The T_CLASS class represents attributes of administrative classes within an Oracle Tuxedo system application. Its primary use is to identify class names.

Attribute Table

Table 42 T CLASS Class Definition Attribute Table

Attribute	Type	Permissions	Values	Default
TA_CLASSNAME(k)	string	rrr	string	N/A
TA_STATE(k)	string	rrr	GET: VAL	GET: N/A
			SET: N/A	SET: N/A
TA_GETSTATES	string	rrr	string	N/A
TA_INASTATES	string	rrr	string	N/A
TA_SETSTATES	string	rrr	string	N/A
(k)—a key field for object retrieval				

Attribute Semantics

TA_CLASSNAME: string Class name.

TA_STATE:

GET:

A GET operation retrieves information for the selected <code>T_CLASS</code> object(s). The following state indicates the meaning of a <code>TA_STATE</code> returned in response to a <code>GET</code> request. States not listed are not returned.

VALIG T_CLASS object is defined. All objects of this class exist in this state. This state is INActive-equivalent for the purposes of permissions checking.

SET:

SET operations are not permitted on this class.

TA_GETSTATES: string

Delimited list ('|' delimiter) of the states that may be returned for an object in this class or as the result of a GET operation. States are returned in their full length uppercase format.

TA_INASTATES: string

Delimited list (" delimiter) of the inactive equivalent states that may be returned for an object in this class or as the result of a GET operation. States are returned in their full length uppercase format.

TA SETSTATES: string

Delimited list ('|' delimiter) of the states that may be set for an object in this class as part of a SET operation. States are returned in their full length uppercase format.

Limitations

None identified.

T CLASSATT Class Definition

Overview

The T_CLASSATT class represents characteristics of administrative attributes on a class/attribute basis.

Attribute Table

Table 43 T_CLASSATT Class Definition Attribute Table

Attribute	Туре	Permissions	Values	Default
TA_CLASSNAME(r)(*) TA_ATTRIBUTE(r)(*)	string long	ru-rr ru-rr	$string$ $0 \le num$	N/A N/A
TA_STATE(k)	string	rw-rr	GET: VAL SET: {NEW INV}	GET: N/A SET: N/A
TA_PERM(r) TA_FACTPERM	long long	rw-rr rrr	0000 <= num <= 0777 0000 <= num <= 0777	N/A N/A
TA_MAXPERM	long	rrr	$0000 \le num \le 0777$	N/A

Table 43 T CLASSATT Class Definition Attribute Table

Attribute	Туре	Permissions	Values	Default
TA_ATTFLAGS	long	rrr	long	N/A
TA_DEFAULT	string	rrr	string	N/A
TA_VALIDATION	string	rrr	string	N/A

- (k)-GET key field
- (r)—required field for object creation (SET TA_STATE NEW)
- (*)—GET/SET key, one or more required for SET operations

Attribute Semantics

TA_CLASSNAME: string

Class name. Only class names known to the system are accessible.

TA_ATTRIBUTE: long

Attribute field identifier as defined in the system provided header file, for example, tpadm.h.

TA_STATE:

GET: VALid

A GET operation will retrieve information for the selected T_CLASSATT object(s). The following states indicate the meaning of a TA_STATE returned in response to a GET request.

VALID T_CLASSATT object is defined. All objects of this class exist in this state. This state is INActive equivalent for the purposes of permissions checking.

SET: {NEW | INValid}

A SET operation will update configuration information for the selected T_CLASSATT object. The following states indicate the meaning of a TA_STATE set in a SET request. States not listed may not be set.

NEW	Create T_CLASSATT object for application. State change allowed only when in the INValid state. Successful return leaves the object in the VALid state.
unset	Modify T_CLASSATT object. Allowed only when in the VALid state. Successful return leaves the object state unchanged.
INValid	Delete or reset T_CLASSATT object for application. State change allowed only when in the VALid state. Successful return leaves the object in either the INValid state or the VALid state. Objects of this class that are built-in, that is, explicitly known to the system, will revert to their default permissions on this state change and continue to exist in the VALid state. Objects of this class that belong to add-on components for which the class attributes are not explicitly known will be deleted on this state change and transition to the INValid state.

TA PERM: 0000 <= num <= 0777

Access permissions for this class attribute combination. When setting permissions, the actual value set may be automatically reset if the requested setting exceeds the permissions available for the attribute. The maximum permissions available for an attribute are the permissions documented for the administrator repeated in the operator and other permissions positions. For example, the TA_TYPE attribute of the T_MACHINE class is documented with permissions rw-r-r- and has maximum permissions of rw-rw-rw-.

TA_FACTPERM: 0000 <= num <= 0777

Permissions for this class attribute combination as set on delivery of the Oracle Tuxedo system from the factory. These permissions will apply after a SET operation changing the TA_STATE of an object to INValid.

TA_MAXPERM: 0000 <= num <= 0777

Maximum permissions for this class attribute combination.

TA ATTFLAGS: long

Bitwise or of none, some or all of the following flags indicating special characteristics of this attribute.

MIBATT_KEYFIELD

Attribute is a key field for this class.

MIBATT LOCAL

Attribute represents local information.

MIBATT_REGEXKEY

Attribute is a regular expression key field for this class.

MIBATT_REQUIRED

Attribute is required when creating a NEW object in this class.

MIBATT_SETKEY

Attribute is a SET key for this class.

MIBATT_NEWONLY

Attribute is writable for inactive equivalent objects in this class only when creating a NEW object by changing the TA_STATE from INValid to NEW.

TA_DEFAULT: string

Default for this attribute when creating a NEW object in this class. Note that for classes where NEW objects may not be created through the Admin API, this attribute will always be returned as a 0 length string. Attributes that may not be SET when creating a NEW object are also returned as 0 length strings. Attributes which have *long* values will have defaults returned as the string representing the long value. Some attributes have special characteristics indicated by the special values indicated below that may be returned here.

Inherited: Classname[:Attribute]

Attribute default is inherited from the attribute of the same name in the indicated class. If Attribute is specified, the value is inherited from the indicated attribute rather than the one of the same name.

Required

Attribute is required when creating a NEW object.

Special

Attribute has special rules for defining the default. The appropriate component MIB reference page should be consulted for further details.

TA VALIDATION: string

String representing the validation rule applied to this class/attribute combination when a new value is being SET. This string will take one of the following formats:

CHOICES=string1|string2|...

String attribute value that must match exactly one of the choices shown.

RANGE=min-max

Numeric attribute value that must be between min and max, inclusive.

STZE=min-max

String or carray attribute value that must have a length between min and max bytes long, inclusive.

READONLY=Y

Read-only attribute with no validation rule for write operations.

SPECIAL=Y

Special validation rule. Consult the appropriate component MIB reference page for more details.

UNKNOWN=Y

Unknown validation rule. Commonly associated with add-on component attribute entries for which the details are not known by the core system.

MIB(5) Additional Information

Limitations

None identified.

Diagnostics

There are two general types of errors that may be returned to the user when interfacing with component MIBs. First, any of the three ATMI verbs (tpcall(), tpgetrply() and tpdequeue()) used to retrieve responses to administrative requests may return any error defined on their respective reference pages.

Second, if the request is successfully routed to a system service capable of satisfying the request and that service determines that there is a problem handling the request, failure may be returned in the form of an application level service failure. In these cases, <code>tpcall()</code> or <code>tpgetrply()</code> returns an error with <code>tperrno()</code> set to <code>TPESVCFAIL</code> and returns a reply message containing the original request along with <code>TA_ERROR</code>, <code>TA_STATUS</code> or <code>TA_BADFLD</code> fields further qualifying the error as described below. When a service failure occurs for a request forwarded to the system through the <code>TMQFORWARD(5)</code> server, the failure reply message will be enqueued to the failure queue identified on the original request (assuming the <code>-d</code> option was specified for <code>TMQFORWARD()</code>.

When a service failure occurs during processing of an administrative request, the FML32 field TA_STATUS is set to a textual description of the failure, the FML32 field TA_ERROR is set to indicate the cause of the failure as indicated below. TA_BADFLD is set as indicated in the description of the individual errors below. All error codes specified below are guaranteed to be negative.

TAEAPP

The originating request required application cooperation to be successfully completed and the application did not allow the operation to be completed. For example, server shutdown requires application cooperation.

TAECONFIG

The configuration file associated with the component MIB could not be accessed as needed to satisfy the requested operation.

TAEINVAL

A specified field is invalid. TA_BADFLD is set to indicate the invalid field identifier.

TAEOS

An operating system error occurred while attempting to satisfy the request. TA_STATUS is updated with the translation of the system error code errno.

TAEPERM

An attempt was made to SET an attribute for which the user does not have write permissions or the user attempted a GET on a class for which the user does not have read permissions. TA_BADFLD is set to indicate the field identifier that failed permissions checking.

TAEPREIMAGE

A SET operation failed due to a mismatch between the specified pre-image and the current object. TA_BADFLD is set to indicate the field identifier that failed the pre-image checking.

TAEPROTO

The administrative request was made in an improper context. TA_STATUS is populated with additional information.

TAEREQUIRED

A required field value is not present. TA_BADFLD is set to indicate the missing field identifier.

TAESUPPORT

The administrative request is not supported in the current version of the system.

TAESYSTEM

An Oracle Tuxedo system error occurred while attempting to satisfy the request. TA_STATUS is updated with more information on the error condition.

TAEUNIQ

A SET operation did not specify class keys identifying a unique object to be updated.

other

Other error return codes specific to particular component MIBs are specified in the component MIB reference pages. These error codes are guaranteed to be mutually exclusive both amongst all component MIBs and with generic codes defined here.

The following diagnostic codes are returned in TA_ERROR to indicate successful completion of an administrative request. These codes are guaranteed to be non-negative.

TAOK

The operation succeeded. No updates were done to the component MIB object(s).

TAUPDATED

The operation succeeded. Updates were made to the component MIB object.

TAPARTIAL

The operation partially succeeded. Updates were made to the component MIB object.

Interoperability

Access to the FML32 interfaces, and therefore to the component MIBs available for administration of an Oracle Tuxedo system application, are available on Oracle Tuxedo release 4.2.2 and later. The header files and field tables defining generic MIB attributes are available on Oracle Tuxedo release 5.0 and later. Interoperability concerns specific to a particular component MIB are discussed in the reference page for that component MIB.

Portability

The existing FML32 and ATMI functions necessary to support administrative interaction with Oracle Tuxedo system MIBs, as well as the header file and field table defined in this reference page, are available on all supported native and Workstation platforms.

Examples

See the "USAGE" section earlier for some brief example uses of existing APIs in interfacing with generic MIB processing. More detailed examples are provided with each component MIB reference page that make use of real component MIB classes and attributes.

Files

```
${TUXDIR}/include/tpadm.h,
${TUXDIR}/udataobj/tpadm
```

See Also

```
tpacall(3c), tpalloc(3c), tpcall(3c), tpdequeue(3c), tpenqueue(3c),
tpgetrply(3c), tprealloc(3c), Introduction to FML Functions, Fadd, Fadd32(3fml),
Fchg, Fchg32(3fml), Ffind, Ffind32(3fml), AUTHSVR(5), TM_MIB(5), TMQFORWARD(5)
```

Setting Up an Oracle Tuxedo Application

Administering an Oracle Tuxedo Application at Run Time

Programming an Oracle Tuxedo ATMI Application Using C

Programming an Oracle Tuxedo ATMI Application Using FML

nl_types(5)

Name

nl_types—Native language data types

Synopsis

#include <nl_types.h>

Description

The nl_types.h header file contains the following definitions:

nl_catd

Used by the message catalog functions catopen(), catgets() and catclose() to identify a catalogue.

nl item

Used by nl_langinfo() to identify items of langinfo() data. Values for objects of type nl_item are defined in langinfo.h.

NL_SETD

Used by gencat() when no \$set directive is specified in a message text source file. This constant can be used in subsequent calls to catgets() as the value of the set identifier parameter.

NL_MGSMAX

Maximum number of messages per set.

NL_SETMAX

Maximum number of sets per catalogue.

NL_TEXTMAX

Maximum size of a message.

DEF NLSPATH

The default search path for locating catalogues.

See Also

```
gencat(1), catgets(3c), catopen, catclose(3c), nl_langinfo(3c), langinfo(5)
```

servopts(5)

Name

servopts-Run-time options for server processes

Synopsis

```
AOUT CLOPT= [-A][-s{@filename|service[,service...][:func]}]
[-e stderr_file][-h][-l locktype][-n prio]
[-o stdout_file][-P][-p [L][low_water][,[terminate_time]]
[:[high_water][,create_time]][-r][-t][ -- uargs][-v]
```

Description

servopts is not a command. Rather, it is a list of run-time options recognized by servers in an Oracle Tuxedo system.

The server using these options may be one of the Oracle Tuxedo system-supplied servers, or it may be an application-supplied server built with the buildserver(1) command.

Running servers in an Oracle Tuxedo system is accomplished through the tmboot (1) and tmadmin (1) commands working with servers (and other resources) specified in the application configuration file. Desired selections from the servopts list are specified with the server in the configuration file. The following options are recognized:

-A
Indicates that the server should initially offer all services with which it was constructed.
For Oracle Tuxedo system-supplied servers, -A is the only way of specifying services.

```
-s { @filename | service, service... | :func | }
```

Specifies the names of services to be advertised when the server is booted. In the most common case, a service is performed by a function that carries the same name; that is, the x service is performed by function x. For example, the specification:

```
-s x,y,z
```

will run the associated server initially offering services x, y, and z, each processed by a function of the same name. In other cases, a service (or several services) may be performed by a function of a different name. The specification:

```
-s x,y,z:abc
```

runs the associated server with initial services x, y, and z, each processed by the function abc.

Spaces are not allowed between commas. Function name is preceded by a colon. Service names (and implicit function names) must be less than or equal to 127 characters in length. An explicit function name (that is, a name specified after a colon) can be up to 128 characters in length. Names longer than these limits are truncated with a warning message. When retrieved by tmadmin(1) or TM_MIB(5), only the first 15 characters of a name are displayed.

A filename can be specified with the -s option by prefacing the filename with the '@' character. Each line of this file is treated as an argument to the -s option. You may put comments in this file. All comments start with '#' or ':'. The -s option may be specified multiple times.

The run-time association of service name with processing function within a server load module is called the dynamic service capability. The tmadmin advertise command can be used to change the list of services offered as the server continues to run.

Service names beginning with the '.' character are reserved for system servers. Application servers specifying such services will fail to boot.

Specifies the name of a file to be opened as the server's standard error file. Providing this option ensures that a restarted server has the same standard error file as its predecessors. If this option is not used, a default diversion file called stderr is created in the directory specified by \$APPDIR.

Do not run the server immune to hangups. If not supplied, the server ignores the hangup signal.

-1 locktype

-h

Lock the server in core. The argument for <code>locktype</code> is t, d, or p according to whether the text (TXTLOCK), data (DATLOCK), or the entire process (text and data—PROCLOCK), should be locked. See <code>plock(2)</code> for details. The lock fails if the server is not run as root. There is no way to unlock a server once it is locked.

-n prio

nice the server according to the prio argument. Giving the process better priority (a negative argument) requires it to be run with the UID of root. See nice(2) for details.

-o stdout_file

Specifies the name of a file to be opened as the server's standard output file. Providing this option ensures that a restarted server has the same standard output file as its predecessors. If this option is not used, a default diversion file called stdout is created in the directory specified by \$APPDIR.

-P

Specifies that services advertise running status as:

• SUSP (suspended) when booting and tpsvrinit () is running. Requests to a suspended service will fail and return TPNOENT immediately.

If tpsvrinit () runs for an extended period of time, the -P option helps avoid service requests timeout at the booting stage.

• AVAIL (available) after tpsvrinit () has completed and the server is ready to receive requests.

Note: It is highly recommended to use this CLOPT with application servers only. Do not use it as the default CLOPT, since it may affect all system servers, for example, TMUSREVT, TMSYSEVT, GWTDOMAIN, GWADM, TMS, TMQUEUE, etc.

The "-P" option can also be used with CORBA application servers.

-p [L][low_water][,[terminate_time]][:[high_water][,create_time]]

This option can be used to support the automatic spawning and decaying of servers, both single-threaded RPC servers and conversational servers. For RPC servers, this option must be used on an MSSQ set with MAX greater than 1. For conversational servers, the MAX must be greater than 1.

The decision to spawn/decay servers is based on the number of requests *per server* on the queue. However, if the load [L] argument is used with RPC servers, than the load factor of each request is also considered.

If the -p option is specified with the L argument, then, if the load meets or exceeds a threshold (specified by the <code>high_water</code> argument) for a specified amount of time (in seconds), the system will spawn additional servers. If, however, the value of <code>high_water</code> is 1, then the single server responsible for spawning another server will not do so as long as it is handling messages.

This problem will persist as long as there is only one request waiting on the queue: the server will process it once it finishes its current request and it will not need to start a new server.

However, when additional requests start arriving and waiting on the queue, then you should eventually see new servers getting started. Again, the new servers will be started when the currently running server finishes processing the current request and starts checking for the next one.

Every time a server returns to its queue to get a new message to process, it checks the conditions governing the need for new servers. If those conditions are met, the server spawns exactly one new server.

Note: For UNIX platforms only—the alarm() system call does not work as expected in servers running under server pool management. Because the code that terminates idle servers uses the alarm() call, user-written code intended to establish a customized signal handler fails to do so, despite the fact that calls to Usignal() do not result in errors.

Depending on which type of server is being used, arguments to the -p option have the following meanings:

RPC Servers

Τ,

The load argument works only with RPC servers. It also only works in SHM mode with load balancing turned on. The decision to spawn more servers is based on the request load, rather than the number of messages per server. If SHM/LDBAL=Y is not set, a user log message (LIBTUX_CAT:1542) is printed and no spawning or decaying occurs.

low_water, terminate_time, high_water, and create_time

These arguments are used to control when RPC servers are spawned or deactivated based on the number of messages per server. If the load exceeds <code>high_water</code> for at least <code>create_time</code> seconds, a new server is spawned. If the load drops below <code>low_water</code> for at least <code>terminate_time</code> seconds, a server is deactivated. <code>low_water</code> defaults to an average of 1 message per server on the MSSQ or a workload of 50. <code>high_water</code> defaults to an average of 2 messages per server, or a workload of 100. <code>create_time</code> defaults to 50 and <code>terminate_time</code> defaults to 60.

Conversational Servers

 $_{\rm L}$

The load option is not applicable to conversational servers.

Note: For Oracle Tuxedo 8.0 or later, there are no restrictions for the automatic spawning of multi-threaded or non-MSSQ conversational servers. However, the automatic decay feature will *not* be implemented for these types of servers.

```
low_water, terminate_time, high_water, and create_time
```

These arguments are used to control when conversational servers are spawned or deactivated. Since conversational servers typically run for a longer time than RPC servers, a conversational server checks the minimum <code>low_water</code> percentage and

the maximum <code>high_water</code> percentage of other servers that are currently engaged in conversations. If the percentage exceeds the value set for the related time parameters, <code>terminate_time</code> and <code>create_time</code> respectively, a server may be decayed or spawned, provided that the minimum or maximum number of servers has not been reached.

Also, you can specify a value of 0 seconds for the time parameters so that either a spawn or decay action will occur as soon as the server detects that the percentage has been exceeded. <code>low_water</code> percentage defaults to 0% and the <code>high_water</code> percentage defaults to 80%. terminate_time defaults to 60 seconds and <code>create_time</code> defaults to 0 seconds.

-r

Specifies that the server should record, on its standard error file, a log of services performed. This log may be analyzed by the txrpt (1) command. When the -r option is used, make sure that the ULOGDEBUG variable is not set to "y". The ULOGDEBUG variable prevents debugging messages from being sent to stderr. Debugging messages in the file will be misinterpreted by txrpt.

-t

Specifies that the server in this Oracle Tuxedo 7.1 or later application is allowed to interoperate with pre-release 7.1 Oracle Tuxedo software. The server may be a workstation listener (WSL) process (which when started with the -t option allows interoperability for all of its workstation handler—WSH—processes), a domain gateway (GWTDOMAIN) process, or a system or application server process.

_ .

Marks the end of system-recognized arguments and the start of arguments to be passed to a subroutine within the server. This option is needed only if the user wishes to supply application-specific arguments to the server. The system-recognized options precede the --; application arguments should follow it. Application arguments may be processed by a user-supplied version of the tpsvrinit() function. getopt() should be used to parse them. Because all system arguments are processed prior to the call to tpsvrinit(), when the call is made the external integer, optind points to the start of the user flags. The same option letters (for example, -A) may be reused after the -- argument, and given any meaning appropriate to the application.

-V

Prints out the service name/function name list to standard output, beginning with the following comment lines:

#

[#] List of services and corresponding handler functions built into the

```
server
#
<servicename>:<functionname><NEWLINE>
<servicename>:<functionname><NEWLINE>
<servicename>:<functionname><NEWLINE>
. . . .
```

where the first three lines are comments and begin with a pound sign (#) character. Each following line includes a service name and its corresponding function name built into the executable. The <code>servicename</code> field on any line can be an empty string if an "-s: <code>functionname</code>" is included on the buildserver command line. The <code>functionname</code> field is always present.

Note: At run time the Oracle Tuxedo system automatically adds the following option to each command line for each server:

```
-c dom=domainid
```

The -c option adds a comment line, in which the specified domain ID is reported, to any command output that reports on the processes associated with the domain in question, such as the output of the ps command. This comment helps an administrator who is managing multiple domains to interpret a single output stream that refers to several domains.

Examples

See the Examples section of UBBCONFIG(5).

See Also

```
buildserver(1), tmadmin(1), tmboot(1), txrpt(1), tpsvrinit(3c), UBBCONFIG(5)
Setting Up an Oracle Tuxedo Application
Administering an Oracle Tuxedo Application at Run Time
nice(2), plock(2), getopt(3) in a UNIX system reference manual
```

TM_MIB(5)

Name

TM_MIB—Management Information Base for core Oracle Tuxedo system

Synopsis

```
#include <fm132.h>
#include <tpadm.h>
```

Description

The Oracle Tuxedo System MIB defines the set of classes through which the fundamental aspects of an application can be configured and managed. This includes management of machines, servers, networking.

TM_MIB(5) should be used in combination with the generic MIB reference page MIB(5) to format administrative requests and interpret administrative replies. Requests formatted as described in MIB(5) using classes and attributes described in this reference page may be used to request an administrative service using any one of a number of existing ATMI interfaces in an active application. Inactive applications may also be administered using the tpadmcall() function interface. For additional information pertaining to all TM_MIB(5) class definitions, see TM_MIB(5) Additional Information on page 427.

TM_MIB(5) consists of the following classes.

Table 44 TM MIB Classes

Class Name	Controls
T_BRIDGE	Network connections
T_CLIENT	Clients
T_CONN	Conversations
T_DEVICE	Devices
T_DOMAIN	Global application attributes
T_FACTORY	Factories
T_GROUP	Server groups

Table 44 TM MIB Classes (Continued)

Class Name	Controls
T_RMS	Multiple resource managers
T_IFQUEUE	Server queue interfaces
T_INTERFACE	Interfaces
T_MACHINE	Machine specific attributes
T_MSG	Message queues
T_NETGROUP	Network groups
T_NETMAP	Machines to Netgroups
T_QUEUE	Server queue
T_ROUTING	Routing criteria
T_SERVER	Servers
T_SERVERCTXT	Server context
T_SERVICE	Services
T_SVCGRP	Service group
T_TLISTEN	Oracle Tuxedo system listeners
T_TLOG	Transaction log
T_TRANSACTION	Transaction
T_ULOG	User log

Each class description consists of four sections:

- OVERVIEW—high level description of the attributes associated with the class.
- ATTRIBUTE TABLE—the format of the attribute table is summarized below and described in detail in MIB(5).
- ATTRIBUTE SEMANTICS—defines the interpretation of each attribute that is part of the class.

• LIMITATIONS—limitations in the access to and interpretation of this class.

Attribute Table Format

Each class that is a part of this MIB is defined in four parts in sections that follow. One of the four parts is the attribute table. The attribute table is a reference guide to the attributes within a class and how they may used by administrators, operators, and general users to interface with an application.

There are five columns for each attribute described in an attribute table: name, type, permissions, values, and default. Each of these components is discussed in MIB (5).

TA FLAGS Values

MTB (5) defines the generic TA_FLAGS attribute, which is a long containing both generic and component MIB specific flag values. The following are the TM_MIB (5) specific flag values supported. These flag values should be or'd with any generic MIB flags.

TMIB ADMONLY

A flag used to indicate that only administrative processes should be activated when changing the state of a T_MACHINE object from INActive to ACTive.

TMIB APPONLY

A flag used to indicate that only application processes should be considered when activating or deactivating a T_MACHINE object. It may also be used on T_SERVER and T_SERVERCTXT retrievals to restrict the retrieval to application servers only.

TMIB CONFIG

A flag used to indicate that only configured groups and servers should be considered in satisfying the request.

TMIB_NOTIFY

A flag used when activating or deactivating T_MACHINE, T_GROUP, or T_SERVER objects to cause unsolicited notification messages to be sent to the originating client just prior to and just after the activation or deactivation of each server object selected.

FML32 Field Tables

The field table for the attributes described in this reference page is found in the file udataobj/tpadm relative to the root directory of the Oracle Tuxedo system software installed on the system. The directory \${TUXDIR}/udataobj should be included by the application in the colon-separated list specified by the FLDTBLDIR environment variable, and the field table name tpadm should be included in the comma-separated list specified by the FIELDTBLS environment variable.

Limitations

Access to the header files and field tables for this MIB is being provided only on Oracle Tuxedo release 6.1 sites and later, both native and Workstation.

Workstation access to this MIB is limited to run-time only access; the function tpadmcall(3c) is not supported on workstations.

For the purpose of pre-image processing (MIB_PREIMAGE flag bit set), local attributes for classes that have global attributes are not considered. Additionally, indexed fields and the indexes that go with them are not considered, for example, T_TLOG class, TA_TLOGCOUNT, TA_TLOGINDEX, TA_GRPNO, TA_TLOGDATA attributes.

T BRIDGE Class Definition

Overview

The T_BRIDGE class represents run-time attributes pertaining to connectivity between logical machines making up an application. These attribute values represent connection status and statistics.

Attribute Table

Table 45 TM MIB(5): T BRIDGE Class Definition Attribute Table

Туре	Permissions	Values	Default
string	rrr	"LMID1[,LMID2]"	N/A
string	RRR	string[130]	"DEFAULTNET"
string	rwxrwxr	GET: "{ACT INA SUS PEN}"	N/A
		SET: "{ACT INA SUS PEN}"	N/A
long	RRR	$0 \le num$	N/A
long	R-XR-XR	$0 \le num$	N/A
long	rwxrwxr	$0 \le num$	300 ⁴
long	R-XR-XR	$0 \le num$	N/A
long	R-XR-XR	$0 \le num$	N/A
	string string string long long long long	string rrr- string RRR string rwxrwxr long RRR long R-XR-XR long rwxrwxr long R-XR-XR	string rrr "LMID1[, LMID2]" string RRR string[130] string rwxrwxr GET: "{ACT INA SUS PEN}" long RRR 0 <= num

Table 45 TM MIB(5): T BRIDGE Class Definition Attribute Table

Attribute ¹	Туре	Permissions	Values	Default
TA_RCVDNUM	long	R-XR-XR	$0 \le num$	N/A
TA_SENTNUM	long	R-XR-XR	$0 \le num$	N/A
TA_FLOWCNT	long	R-XR-XR	$0 \le num$	N/A
TA_CURENCRYPTBIT	string	RR	"{0 40 56 128} <i>"</i> ⁵	N/A

⁽k)-GET key field

Attribute Semantics

TA_LMID: "LMID1[,LMID2]"

Source logical machine identifier (*LMID1*) and destination logical machine identifier (*LMID2*) for network connection.

TA_NETGROUP: string[1..30]

Logical name of the network group. When both source and destination TA_LMID identifiers are in the same TA_NETGROUP, the T_BRIDGE class will present all instances of related fields per TA_NETGROUP. TA_NETGROUP may be used as a key field on GET requests. TA_NETGROUP values other than DEFAULTNET may not be used on SET operations in this Oracle Tuxedo release (release 6.4).

TA_STATE:

GET: "{ACTive | INActive | SUSpended | PENding}"

A GET operation will retrieve run-time information for the selected T_BRIDGE object(s). A TA_LMID attribute value with only one logical machine identifier matches all active connections from *LMID1* to other machines in the application. In this case, each retrieved record will contain an expanded TA_LMID attribute value

^{(*)—}GET/SET key, one or more required for SET operations

¹ All attributes in the T BRIDGE class are local attributes.

² TA_LMID attribute must be fully specified for SET operations, that is, *LMID1*, *LMID2*.

³ SET operation may only use TA_NETGROUP DEFAULTNET in Oracle Tuxedo release 6.4. GET operation may use any TA_NETGROUP defined for both LMID values.

⁴TA_SUSPTIME may be SET only if the TA_STATE is currently SUSPENDED or is being SET to SUSPENDED.

⁵ Link-level encryption value of 40 bits is provided for backward compatibility.

with the destination LMID filled in. The following states indicate the meaning of a TA_STATE returned in response to a GET request.

ACTive	The connection is established and active.	
INActive	The connection is inactive. This state is only returned when status is requested on a particular connection, that is, both Lands specified in the TA_LMID attribute and the source logical machine is reachable.	
SUSpended	An established connection was terminated due to an error condition, and reconnection has been suspended for at least the amount of time indicated in the TA_SUSPTIME attribute value. This state is ACTive equivalent for the purpose of determining permissions.	
PENding	An asynchronous connection has been requested, but has not yet been completed. The final outcome of the connection request has not been determined.	
	{ACTive INActive SUSpended PENding}"	
	{ACTIVE INACTIVE SUSpended PENding}" A SET operation will update run-time information for the object. The following states indicate the meaning of a TA request. States not listed may not be set.	
	A SET operation will update run-time information for the object. The following states indicate the meaning of a TA	

INActive

Deactivate the T_BRIDGE object by closing the connection between the indicated logical machines. This operation will fail if only one logical machine is specified or if the two machines are not connected. State change allowed only when in the ACTive state. Successful return leaves the object in the INActive state.

SUSpended

Suspend the T_BRIDGE object by closing the connection between the indicated logical machines and by setting the TA_SUSPTIME attribute as indicated. State change allowed only when in the ACTive state. Successful return leaves the object in the SUSpended state. Limitation: Note that since the statistics reported are from the viewpoint of the source logical machine, resetting those statistics will cause them to be out of sync with the statistics reported by the destination logical machine for the same connection.

PENding

Activate the T_BRIDGE object by establishing an asynchronous connection between the indicated logical machines. This operation will fail if only one logical machine is specified, if either of the two machines is not active, or if the source machine is not reachable. When in the PENding state, the success or failure of the connection request has not yet been determined. However, the Bridge process may continue to process other events and data while the connection is outstanding. State change allowed in the INActive and SUSpended states. For the purpose of determining permissions for this state transition, the active object permissions are considered (that is, --x--x-x). Successful return leaves the object in the PENding state.

TA CURTIME: 0 <= num

Current time, in seconds, since 00:00:00 UTC, January 1, 1970, as returned by the time(2) system call on T_BRIDGE:TA_LMID. This attribute can be used to compute elapsed time from the following attribute value.

TA_CONTIME: $0 \le num$

Time, in seconds, since 00:00:00 UTC, January 1, 1970, as returned by the time(2) system call on T_BRIDGE:TA_LMID, when this connection was first established. Elapsed open time in seconds can be computed using TA_CURTIME - TA_CONTIME.

TA_SUSPTIME: 0 <= num

Time, in seconds, remaining in the suspension of this connection. After this amount of time, the connection will automatically change to a TA_STATE of INACTIVE and may be activated by normal application traffic.

TA RCVDBYT: $0 \le num$

Number of bytes sent from the destination logical machine to the source logical machine.

TA SENTBYT: $0 \le num$

Number of bytes sent from the source logical machine to the destination logical machine.

TA_RCVDNUM: $0 \le num$

Number of messages sent from the destination logical machine to the source logical machine.

TA SENTNUM: $0 \le num$

Number of messages sent from the source logical machine to the destination logical machine.

TA FLOWCNT: $0 \le num$

Number of times flow control has been encountered over this connection.

TA_CURENCRYPTBITS: "{0 | 40 | 56 | 128}"

The current encryption level for this link. The level is negotiated between machines when the link is established.

Note: The link-level encryption value of 40 bits is provided for backward compatibility.

Limitations

None.

T CLIENT Class Definition

Overview 0

The T_CLIENT class represents run-time attributes of active clients within an application. These attribute values identify and track the activity of clients within a running application.

Attribute Table

Table 46 TM_MIB(5): T_CLIENT Class Definition Attribute Table

Attribute 1	Туре	Permissions	Values	Default
TA_STATE(k)	string	R-XR-XR	GET: "{ACT SUS DEA}"	N/A
			SET: " ${ACT \mid SUS \mid DEA}$ "	N/A
TA_CLIENTID(*)	string	RRR	string[178]	N/A
TA_CLTNAME(k)	string	RRR	string[030]	N/A
TA_IDLETIME(k)	long	RRR	0 <= num	N/A
TA_TPBLK_ALL	long	RRR	0 <= num	0
TA_LMID(k)	string	RRR	LMID	N/A
TA_PID(k)	long	RRR	1 <= num	N/A
TA_CONTEXTID	long	RRR	-2 <= num < 30,000	N/A
TA_SRVGRP(k)	string	RRR	string[030]	N/A
TA_USRNAME(k)	string	RRR	string[030]	N/A
TA_WSC(k)	string	RRR	"{Y N}"	N/A
TA_WSH(k)	string	RRR	"{Y N}"	N/A
TA_WSHCLIENTID(k)	string	RRR	string[178]	N/A
TA_RELEASE	long	RRR	0 <= num	N/A
TA_WSPROTO	long	RRR	0 <= num	N/A
TA_NUMCONV	long	R-XR-XR	0 <= num	N/A
TA_NUMDEQUEUE	long	R-XR-XR	0 <= num	N/A
TA_NUMENQUEUE	long	R-XR-XR	0 <= num	N/A
TA_NUMPOST	long	R-XR-XR	$0 \le num$	N/A
TA_NUMREQ	long	R-XR-XR	0 <= num	N/A

Table 46 TM_MIB(5): T_CLIENT Class Definition Attribute Table (Continued)

Attribute 1	Туре	Permissions	Values	Default
TA_NUMSUBSCRIBE	long	R-XR-XR	$0 \le num$	N/A
TA_NUMTRAN	long	R-XR-XR	0 <= num	N/A
TA_NUMTRANABT	long	R-XR-XR	0 <= num	N/A
TA_NUMTRANCMT	long	R-XR-XR	0 <= num	N/A
TA_CMTRET	string	RRR	"{COMPLETE LOGGED}"	N/A
TA_CURCONV	long	RRR	0 <= num	N/A
TA_CURENCRYPTBIT	string	RR	"{0 40 56 128}" ²	N/A
TA_CURREQ	long	RRR	$0 \le num$	N/A
TA_CURTIME	long	RRR	1 <= num	N/A
TA_LASTGRP	long	RRR	1 <= num < 30,000	N/A
TA_NADDR	string	RRR	string[1256] ³	N/A
TA_NOTIFY	string	RRR	"{DIPIN SIGNAL THREAD IGNORE}"	N/A
TA_NUMUNSOL	long	RRR	$0 \le num$	N/A
TA_RPID	long	RRR	1 <= num	N/A
TA_TIMELEFT	long	RRR	$0 \le num$	N/A
TA_TIMESTART	long	RRR	1 <= num	N/A
TA_TRANLEV	long	RRR	0 <= num	N/A

⁽k)—GET key field

^{(*)—}GET/SET key, one or more required for SET operations

All attributes in the T_CLIENT class are local attributes.
 Link-level encryption value of 40 bits is provided for backward compatibility.
 Maximum string length for this attribute is 78 bytes for Oracle Tuxedo 8.0 or earlier.

Attribute Semantics

TA_STATE:

GET: "{ACTive | SUSpended | DEAd}"

A GET operation will retrieve run-time information for the selected T_CLIENT object(s). Note that client information is kept in local bulletin board tables only. Therefore, for maximum performance, inquiries on client status should be restricted using key fields as much as possible. The following states indicate the meaning of a TA_STATE returned in response to a GET request.

ACTive	T_CLIENT object active. This is not an indication of whether the client is idle or busy. A non 0 value retrieved for either the TA_CURCONV attribute or the TA_CURREQ attribute indicates a busy client.
SUSpended	T_CLIENT object active and suspended from making further service requests (tpcall() or tpacall()) and from initiating further conversations (tpconnect()). See SET SUSpended below for details. This state is ACTive equivalent for the purpose of determining permissions.
DEAd	T_CLIENT object identified as active in the bulletin board but currently not running due to an abnormal death. This state will exist only until the BBL local to the client notices the death and takes action to clean up the client's bulletin board resources. This state is ACTive equivalent for the purpose of determining permissions.

SET: "{ACTive | SUSpended | DEAd}"

A SET operation will update run-time information for the selected T_CLIENT object. The following states indicate the meaning of a TA_STATE set in a SET request. States not listed may not be set.

ACTive	Activate a SUSpended T_CLIENT object. State change allowed only when in the SUSpended state. Successful return leaves the object in the ACTive state.
unset	Modify an existing T_CLIENT object. This combination is allowed only when in the ACTive or SUSpended state. Successful return leaves the object state unchanged.

SUSpended

Suspend the T_CLIENT object from making service requests (tpcall() or tpacall()), initiating conversations (tpconnect()), beginning transactions (tpbegin()), and enqueuing new requests (tpenqueue()). Clients within a transaction will be permitted to make these calls until they abort or commit the current transaction, at which time they will become suspended. Invocations of these routines will result in a TPESYSTEM error return and a system log message being generated indicating the situation. State change allowed only when in the ACTive state. Successful return leaves the object in the SUSpended state.

DEAd

Abortively deactivate the T_CLIENT object. State change allowed only when in the ACTive or SUSpended state. The recommended method for deactivating clients is to first broadcast a warning message (tpbroadcast)), then to suspend them (see SET SUSpended above), and finally to abortively deactivate them by setting the state to DEAd. Successful return leaves the object in the DEAd state.

Limitation: Workstation handlers (T_CLIENT:TA_WSH == Y) may not be set to a state of DEAd.

The system may not be able to *kill* the client due to platform or signaling restrictions. In this case, a native client will be abortively terminated at its next access to ATMI, and a Workstation client's connection to a WSH will be preemptively torn down.

TA_CLIENTID: string[1..78]

Client identifier. The data in this field should not be interpreted directly by the end user except for equality comparison.

TA_CLTNAME: string[0..30]

Client name associated with client at tpinit() time via the cltname element of the TPINIT structure.

TA IDLETIME: 0 <= num

Approximate amount of time, in seconds, since this client last interacted with the system via an ATMI call. This value is accurate to within TA_SCANUNIT (see the T_DOMAIN class) seconds. When specified as a key field, a positive value indicates that all clients with idle times of at least the indicated value match, a negative value indicates that all clients with no more than the indicated value match, and a 0 value matches all clients.

TA_TPBLK_ALL: $0 \le num$

Reports the current tpsblktime (TPBLK_ALL) blocktime value per client. If TPBLK_ALL has not been set, then the TA_TPBLK_ALL value is 0.

TA LMID: LMID

Logical machine where client is running (native clients) or where client is connected (Workstation clients).

TA PID: 1 <= num

Process identifier of client. Note that for Workstation clients, this identifier indicates the workstation handler through which the Workstation client is connected. A negative number may be specified on a GET operation for the purpose of retrieving client information for the calling process. If the calling process is not a client, an error will be returned.

TA_CONTEXTID: -2 <= num < 30,000

Identifier for this particular application association.

TA_SRVGRP: string[0..30]

Server group with which the client is associated. This information is set via the grpname element of the TPINIT structure at tpinit() time.

TA_USRNAME: string[0..30]

User name associated with client at tpinit() time via the usrname element of the TPINIT structure.

TA_WSC: "{Y | N}"

Workstation client. If this attribute is set to "Y", the indicated client is logged in to the application from a remote workstation.

TA_WSH: "{Y | N}"

Workstation handler. If this attribute is set to "Y", the indicated client is a workstation handler process.

TA_WSHCLIENTID: string[1..78]

Client identifier for the associated workstation handler (WSH) if this client is a Workstation client ($TA_WSH == Y$); otherwise, this attribute will be returned as a 0-length string.

TA RELEASE: 0 <= num

The Oracle Tuxedo system major protocol release number for the machine where the client is running. This may be different from the TA_SWRELEASE for the same machine. Note that for Workstation clients (TA_WSC == Y), this value may be different than the

major release associated with the application administered machine through which the Workstation client accesses the application.

TA WSPROTO: 0 <= num

The Oracle Tuxedo system Workstation protocol version number for a Workstation client. This value is changed with each update to the Workstation protocol. A value of 0 is returned for this attribute when associated with non-Workstation clients (TA WSC == N).

TA NUMCONV: $0 \le num$

Number of conversations initiated by this client via tpconnect().

TA_NUMDEQUEUE: 0 <= num

Number of dequeue operations initiated by this client via tpdequeue().

TA NUMENOUEUE: 0 <= num

Number of enqueue operations initiated by this client via tpenqueue().

TA NUMPOST: $0 \le num$

Number of postings initiated by this client via tppost().

TA_NUMREQ: $0 \le num$

Number of requests made by this client via tpcall() or tpacall().

TA NUMSUBSCRIBE: 0 <= num

Number of subscriptions made by this client via tpsubscribe().

TA_NUMTRAN: $0 \le num$

Number of transactions begun by this client.

TA_NUMTRANABT: $0 \le num$

Number of transactions aborted by this client.

TA NUMTRANCMT: $0 \le num$

Number of transactions committed by this client.

TA_CMTRET: "{COMPLETE | LOGGED}"

Setting of the TP_COMMIT_CONTROL characteristic for this client. See the description of the Oracle Tuxedo System ATMI function tpscmt() for details on this characteristic.

TA CURCONV: $0 \le num$

Number of conversations initiated by this client via tpconnect() that are still active.

TA_CURENCRYPTBITS: "{0 | 40 | 56 | 128}"

The current encryption level for this client. The level is negotiated when the link is established.

Note: The link-level encryption value of 40 bits is provided for backward compatibility.

TA_CURREQ: 0 <= num

Number of requests initiated by this client via tpcall() or tpacall() that are still active.

TA_CURTIME: 1 <= num

Current time, in seconds, since 00:00:00 UTC, January 1, 1970, as returned by the time(2) system call on T_CLIENT:TA_LMID. This attribute can be used to compute elapsed time from the T_CLIENT:TA_TIMESTART attribute value.

TA_LASTGRP: 1 <= num < 30,000

Server group number (T_GROUP:TA_GRPNO) of the last service request made or conversation initiated from this client.

TA_NADDR: string[1..256] (up to 78 bytes for Oracle Tuxedo 8.0 or earlier)

For Workstation clients, this attribute indicates the network address of the client. Network addresses with unprintable characters are converted to one of the following formats:

- "0xhex-digits"
- "\\xhex-digits"

A string in either format must contain an even number of valid hex digits. Such a string is translated internally into a character array containing the hexadecimal representations of the string specified.

For TCP/IP addresses one of the following formats is used:

- "//hostname:port"
- "//#.#.#.#:port_number"

Each # (pound) sign represents a decimal number in the range of 0 to 255. The value of port_number is a decimal number in the range of 0 to 65535.

Note: Some port numbers may be reserved for the underlying transport protocols (such as TCP/IP) used by your system. Check the documentation for your transport protocols to find out which numbers, if any, are reserved on your system.

Non-Workstation clients have a 0-length string associated with them for this attribute value.

Limitation: The ability of the system to provide this information is determined by the transport provider in use. In some cases, Workstation clients may not have addresses associated with them if the provider does not make this information available.

TA_NOTIFY: "{DIPIN | SIGNAL | THREAD | IGNORE}"

Setting of the notification characteristic for this client. See the T_DOMAIN class description of this attribute for more details.

TA NUMUNSOL: $0 \le num$

Number of unsolicited messages queued for this client awaiting processing.

TA RPID: 1 <= num

UNIX system message queue identifier for the client's reply queue. Limitation: This is a UNIX system specific attribute that may not be returned if the platform on which the application is being run is not UNIX-based.

TA TIMELEFT: 0 <= num

Time left, in seconds, for this client to receive the reply for which it is currently waiting before it will timeout. This time out may be a transactional timeout or a blocking timeout.

TA_TIMESTART: 1 <= num

Time, in seconds, since 00:00:00 UTC, January 1, 1970, as returned by the time(2) system call on T_CLIENT:TA_LMID, since the client joined the application.

TA_TRANLEV: $0 \le num$

Current transaction level for this client. 0 indicates that the client is not currently involved in a transaction.

Limitations

None.

T_CONN Class Definition

Overview

The T_CONN class represents run-time attributes of active conversations within an application.

Attribute Table

Table 47 TM_MIB(5): T_CONN Class Definition Attribute Table

Attribute ¹	Туре	Permissions	Values	Default
TA_LMID(k)	string	RRR	LMID	N/A
TA_STATE(k)	string	RRR	GET: "ACT"	N/A
			SET: N/A	N/A
TA_SERVICENAME	string	RRR	string[1127]	N/A
TA_CLIENTID(k)	string	RRR	string[178]	N/A
TA_CONNOGRPNO	long	RRR	$1 \le num \le 30,001$	N/A
TA_CONNOLMID	string	RRR	LMID	N/A
TA_CONNOPID	long	RRR	$1 \le num$	N/A
TA_CONNOSNDCNT	long	RRR	$0 \le num$	N/A
TA_CONNOSRVID	long	RRR	$1 \le num \le 30,001$	N/A
TA_CONNSGRPNO	long	RRR	1 <= num < 30,001	N/A
TA_CONNSLMID	string	RRR	LMID	N/A
TA_CONNSPID	long	RRR	$1 \le num$	N/A
TA_CONNSSNDCNT	long	RRR	$0 \le num$	N/A
TA_CONNSSRVID	long	RRR	$1 \le num \le 30,001$	N/A
(k)—GET key field				

¹ All attributes in the T_CONN class are local attributes.

Attribute Semantics

TA_LMID: LMID

Retrieval machine logical machine identifier.

TA_STATE:

GET: "{ACTive}"

A GET operation will retrieve run-time information for the selected $\texttt{T_CONN}$ object(s). The following states indicate the meaning of a TA_STATE returned in response to a GET request.

ACTive The object returned reflects one or both sides of an active conversation within the application.

SET:

SET operations are not permitted on this class.

TA_SERVICENAME: string[1..127]

Service name of the conversational service invoked by the originator and processed by the subordinate.

TA_CLIENTID: string[1..78]

Client identifier. The data in this field should not be interpreted directly by the end user except for equality comparison.

TA_CONNOGRPNO: $1 \le num \le 30,001$

Server group number for the originator of the conversation. If the originator is a client, 30,000 is returned as the value for this attribute.

TA_CONNOLMID: LMID

Logical machine identifier indicating where the originator is running or is accessing the application (in the case of Workstation clients).

TA CONNOPID: 1 <= num

Process identifier for the originator of the conversation.

TA CONNOSNDCNT: $0 \le num$

Number of tpsend() calls done by the originator.

TA CONNOSRVID: $1 \le num \le 30,001$

Server identifier for the originator of the conversation.

TA_CONNSGRPNO: $1 \le num \le 30,001$

Server group number for the subordinate of the conversation.

TA_CONNSLMID: LMID

Logical machine identifier indicating where the subordinate is running or is accessing the application (in the case of Workstation clients).

TA CONNSPID: 1 <= num

Process identifier for the subordinate in the conversation.

TA_CONNSSNDCNT: 0 <= num

Number of tpsend() calls done by the subordinate.

TA_CONNSSRVID: $1 \le num \le 30,001$

Server identifier for the subordinate in the conversation.

Limitations

None.

T_DEVICE Class Definition

Overview

The T_DEVICE class represents configuration and run-time attributes of raw disk slices or UNIX system files being used to store Oracle Tuxedo system device lists. This class allows for the creation and deletion of device list entries within a raw disk slice or UNIX system file.

Attribute Table

Table 48 TM MIB(5): T DEVICE Class Definition Attribute Table

Attribute ¹	Туре	Permissions	Values	Default
TA_LMID(*)	string	ru-rr	LMID	"local_lmid"
TA_CFGDEVICE(r)(*)	string	ru-rr	string[264]	N/A
TA_DEVICE(*)	string	ru-rr	string[264]	"TA_CFGDEVICE"
TA_DEVOFFSET(*)	long	ru-rr	0 <= num	0
TA_DEVSIZE(r)	long	rw-rr	0 <= num	1000 ³
TA_DEVINDEX(*) ²	long	rrr	$0 \le num$	N/A
ma cmamp(k)	ctrina	~~.~	GET: "VAL"	N/A
TA_STATE(k)	string	rwxrr	GET: "VAL" SET: "{NEW INV}"	N/A N/A

⁽k)—GET key field

⁽r)—required field for object creation (SET TA_STATE NEW)

^{(*)—}GET/SET key, one or more required for SET operations

Attribute Semantics

TA LMID: LMID

Logical machine identifier where the device is located. Note that this attribute may be used as a key field in both unbooted and booted applications as long as they are already configured (that is, at least one T_MACHINE entry is defined). It is required as a key field on SET operations when accessing a booted application. If specified when accessing the T_DEVICE class in an unconfigured application, this attribute is ignored.

TA_CFGDEVICE: string[2..64]

Absolute pathname of the file or device where the Oracle Tuxedo filesystem is stored or is to be stored.

TA_DEVICE: string[2..64]

Absolute pathname of the device list entry.

TA DEVOFFSET: 0 <= num

The offset, in blocks, at which space on this TA_DEVICE begins for use within the Oracle Tuxedo System VTOC specified by TA_CFGDEVICE. Limitation: This attribute must be set to 0 for the first device list entry (TA_DEVICE) on the Oracle Tuxedo filesystem (TA_CFGDEVICE).

TA DEVSIZE: 0 <= num

The size in pages of the disk area to be used for the device list entry. Limitation: This attribute may be set only in conjunction with a state change to NEW.

TA DEVINDEX: 0 <= num

Device index for TA_DEVICE within the device list addressed by TA_CFGDEVICE. This attribute value is used for identification purposes only in getting and setting attribute values relating to particular devices within an Oracle Tuxedo filesystem.

TA_STATE:

```
GET: "{VALid}"
```

A GET operation will retrieve run-time information for the selected T_DEVICE object(s). The following states indicate the meaning of a TA_STATE returned in response to a GET request.

¹ All attributes in the T_DEVICE class are local attributes.

² TA_DEVINDEX is required for SET operations to identify the particular device list entry except when setting the state to NEW for the purpose of creating a new device list entry. In the latter case, TA_DEVINDEX must not be set; a value will be assigned by the system and returned after a successful creation.

³ TA DEVSIZE may only be SET on object creation.

VALid The Oracle Tuxedo filesystem indicated by TA_CFGDEVICE exists and contains a valid device list. TA_DEVICE is a valid device within that filesystem with the device index telnet lchome3.

SET: "{NEW | INValid}"

A SET operation will update information for the selected <code>T_DEVICE</code> object or add the indicated object. The following states indicate the meaning of a <code>TA_STATE</code> set in a SET request. States not listed may not be set.

NEW Create or re-installed T_DEVICE object for application. State change allowed only when in the INValid or VALid state. Successful return leaves the object in the VALid state. If this state transition is invoked in the INValid state, the object is created; otherwise, it is re-initialized. The creation of the first TA_DEVICE device list entry on the TA_CFGDEVICE Oracle Tuxedo filesystem will automatically create and initialize the necessary VTOC and UDL structures on TA_CFGDEVICE. The first device list entry created for a particular TA_CFGDEVICE must have equivalent values for the TA_DEVICE attribute.

INValid Delete T_DEVICE object for application. State change allowed only when in the VALid state. Successful return leaves the object in the INValid state. Note that TA_DEVINDEX 0 is special and must be deleted last.

Limitations

None.

T DOMAIN Class Definition

The T_DOMAIN class represents global application attributes. These attribute values serve to identify, customize, size, secure, and tune an Oracle Tuxedo system application. Many of the attribute values represented here serve as application defaults for other classes represented in this MIB.

There is exactly one object of the T_DOMAIN class for each application. Because of this, there are no key fields defined for this class. A GET operation on this class will always return information representing this single object. Likewise, a SET operation will update it. GETNEXT is not permitted with this class.

Attribute Table

Table 49 TM_MIB(5): T_DOMAIN Class Definition Attribute Table

Attribute	Туре	Permissions	Values	Default
TA_AUTOTRAN	string	rwyrr	"{Y N} "	"N"
TA_TRANTIME	long	rwyrr	0 <= num <= 2147483647	30
TA_IPCKEY(r)	long	rw-rr	32,769 <= num < 262,144	N/A
TA_MASTER(r)	string	rwxr-xr	"LMID1[,LMID2]"	N/A
TA_MODEL(r)	string	rw-rr	"{SHM MP}"	N/A
TA_STATE	string	rwxrr	GET: "{ACT INA}"	N/A
			SET: "{NEW INV ACT INA FIN}"	N/A
TA_DOMAINID	string	rwxrr	string[030]	w #
TA_PREFERENCES	string	rwxrr	string[01023]	" "
TA_UID	long	rwyrr	$0 \le num$	(1)
TA_GID	long	rwyrr	$0 \le num$	(1)
TA_PERM	long	rwyrr	0001 <= num <= 0777	0666
TA_LICEXPIRE	long	RRR	string[078]	N/A
TA_LICMAXUSERS	long	RRR	$0 \le num \le 32,768$	N/A
TA_LICSERIAL	string	RRR	string[078]	N/A
TA_MIBMASK	long	rwx	$0 \le num \le 0777$	0000

Table 49 TM_MIB(5): T_DOMAIN Class Definition Attribute Table (Continued)

Attribute	Type	Permissions	Values	Default
TA_MAXACCESSERS	long	rwyrr	1 <= num < 32,768	50
TA_MAXCONV	long	rwyrr	$0 \le num \le 32,768$	64
TA_MAXGTT	long	rwyrr	0 <= num < 32,768	100
TA_MAXBUFSTYPE	long	rw-rr	1 <= num < 32,768	32
TA_MAXBUFTYPE	long	rw-rr	$1 \le num \le 32,768$	16
TA_MAXDRT	long	rw-rr	$0 \le num \le 32,768$	0
TA_MAXGROUPS	long	rw-rr	$100 \le num \le 32,766$	100
TA_MAXNETGROUPS	long	rw-rr	$1 \le num \le 8,192$	8
TA_MAXMACHINES	long	rw-rr	$256 \le num \le 8,191$	256
TA_MAXQUEUES	long	rw-rr	$1 \le num \le 8,192$	50
TA_MAXRFT	long	rw-rr	$0 \le num \le 32,766$	0
TA_MAXRTDATA	long	rw-rr	$0 \le num \le 32,761$	0
TA_MAXSPDATA	long	rw-rr	1 <= num <= 2147483640	TA_MAXQUEU ES*257*2 + 8224
TA_MAXTRANTIME	long	rwyrr	1 <= num <= 2147483647	0
TA_MAXSERVERS	long	rw-rr	$1 \le num \le 8,192$	50
TA_MAXSERVICES	long	rw-rr	$1 \le num \le 1,048,575$	100
TA_MAXACLGROUPS	long	rw-rr	$1 \le num \le 16,384$	16,384
TA_CMTRET	string	rwyrr	"{COMPLETE LOGGED}"	"COMPLETE"
TA_LDBAL	string	rwyrr	"{Y N} "	"Y"
TA_NOTIFY	string	rwyrr	"{DIPIN SIGNAL THREAD IGNORE}"	"DIPIN"
TA_SYSTEM_ACCESS	string	rwyrr	"{FASTPATH PROTECTED} [,NO_OVERRIDE]"	"FASTPATH"

Table 49 TM_MIB(5): T_DOMAIN Class Definition Attribute Table (Continued)

Attribute	Type	Permissions	Values	Default
TA_OPTIONS	string	rwyrr	"{[LAN SSL MIGRATE ACCSTATS NO_XA NO_AA],*}"	W #
TA_USIGNAL	string	rw-rr	"{SIGUSR1 SIGUSR2}"	"SIGUSR2"
TA_SECURITY	string	rw-rr	"{NONE APP_PW USER_AUTH ACL MANDATORY_ACL}"	"NONE"
TA_PASSWORD	string	-WX	string[030]	N/A
TA_AUTHSVC	string	rwxrr	string[0127]	w //
TA_SSL_RENEGOTIATION	long	rwxrr	$0 \le num \le 2147483647$	0
TA_SCANUNIT	long	rwxr-xr	0 <= num <= 60	10 ²
TA_BBLQUERY	long	rwxr-xr	$0 \le num \le 32,768$	300 ³
TA_BLOCKTIME	long	rwxr-xr	0 <= num < 32,768	60 ³
TA_DBBLWAIT	long	rwxr-xr	$0 \le num \le 32,768$	203
TA_SANITYSCAN	long	rwxr-xr	0 <= num < 32,768	1203

Table 49 TM_MIB(5): T_DOMAIN Class Definition Attribute Table (Continued)

Attribute	Type	Permissions	Values	Default
TA_CURDRT	long	rrr	$0 \le num \le 32,768$	N/A
TA_CURGROUPS	long	rrr	$0 \le num \le 32,768$	N/A
TA_CURMACHINES	long	rrr	$0 \le num \le 32,768$	N/A
TA_CURQUEUES	long	rrr	$0 \le num \le 32,768$	N/A
TA_CURRFT	long	rrr	$0 \le num \le 32,768$	N/A
TA_CURRTDATA	long	rrr	$0 \le num \le 32,768$	N/A
TA_CURSERVERS	long	rrr	$0 \le num \le 32,768$	N/A
TA_CURSERVICES	long	rrr	$0 \le num \le 32,768$	N/A
TA_CURSTYPE	long	rrr	$0 \le num \le 32,768$	N/A
TA_CURTYPE	long	rrr	$0 \le num \le 32,768$	N/A
TA_HWDRT	long	rrr	$0 \le num \le 32,768$	N/A
TA_HWGROUPS	long	rrr	$0 \le num \le 32,768$	N/A
TA_HWMACHINES	long	rrr	$0 \le num \le 32,768$	N/A
TA_HWQUEUES	long	rrr	$0 \le num \le 32,768$	N/A
TA_HWRFT	long	rrr	$0 \le num \le 32,768$	N/A
TA_HWRTDATA	long	rrr	$0 \le num \le 32,768$	N/A
TA_HWSERVERS	long	rrr	$0 \le num \le 32,768$	N/A
TA_HWSERVICES	long	rr	$0 \le num \le 32,768$	N/A
				W #
TA_SEC_PRINCIPAL_NAME	string	rwxrr	string[0511]	\\
TA_SEC_PRINCIPAL_LOCATION	string	rwxrr	string[01023]	w #
TA_SEC_PRINCIPAL_PASSVAR	string	rwxrr	string[031]	w #
TA_SIGNATURE_AHEAD	long	rwxrr	1 <= num <= 2147483647	3600
TA_SIGNATURE_BEHIND	long	rwxrr	1 <= num <= 2147483647	604800
TA_SIGNATURE_REQUIRED	string	rwxrr	"{Y N}"	"N"

Table 49 TM MIB(5): T DOMAIN Class Definition Attribute Table (Continued)

Attribute	Туре	Permissions	Values	Default
TA_ENCRYPTION_REQUIRED	string	rwxrr	"{Y N}"	"N"
(r)—required field for object creation	n (SET TA	_STATE NEW)		

¹ UID and GID as known to the UNIX system

Attribute Semantics

TA_AUTOTRAN: "{Y | N}"

Specifies whether or not a transaction should automatically be started if a request message is received that is not already in transaction mode. The default is N.

Limitation: Run-time modifications to this attribute do not affect transactions started before the update takes place.

TA_TRANTIME: 0 <= num <= 2147483647

Specifies the default timeout value in seconds for a transaction automatically started for the associated service. The value must be greater than or equal to 0 and less than 2147483648. The default is 30 seconds. A value of 0 implies the maximum timeout value for the machine.

Limitation: Run-time modifications to this attribute do not affect transactions started before the update takes place.

TA_IPCKEY: 32,769 <= num < 262,144

Numeric key for the well-known address in an Oracle Tuxedo system bulletin board. In a single processor environment, this key "names" the bulletin board. In a multiple processor or LAN environment, this key names the message queue of the DBBL. In addition, this key is used as a basis for deriving the names of resources other than the well-known address, such as the names for bulletin boards throughout the application.

TA_MASTER: "LMID1[,LMID2]"

Master (LMID1) and backup (LMID2) logical machine identifiers. The master identifier (LMID1) must correspond to the local machine for INActive applications. SHM mode applications (see TA_MODEL below) may set only the master logical machine identifier. Modifications to this attribute value in an ACTIVE MP application (see TA_MODEL below) have the following semantics:

² num must be a multiple of 2 or 5

³ Specify num so that num times TA_SCANUNIT is approximately "Default"

Assuming current active master LMID A, current backup master LMID B, and secondary LMIDs C, D, . . ., the following scenarios define the semantics of permitted changes to the TA_MASTER attribute in a running MP mode application.

```
A,B \rightarrow B,A - Master migration from A to B.

A,B \rightarrow A,C - Change backup master LMID designation to C.
```

Note that master migration may be either orderly or partitioned. Orderly migration takes place when the master machine is ACTive and reachable. Otherwise, partitioned migration takes place. All newly established or reestablished network connections will verify that the two sites connecting share a common view of where the master machine is. Otherwise, the connection will be refused and an appropriate log message generated. The master and backup machines in an ACTive application must always have an Oracle Tuxedo release number greater than or equal to all other machines active in the application. The master and backup machines must be of the same release. Modifications to the TA_MASTER attribute must preserve this relationship.

TA_MODEL: "{SHM | MP}"

Configuration type. SHM specifies a single machine configuration; only one T_MACHINE object may be specified. MP specifies a multi-machine or network configuration; MP must be specified if a networked application is being defined.

TA_STATE:

```
GET: "{ACTive | INActive}"
```

A GET operation will retrieve configuration and run-time information for the T_DOMAIN object. The following states indicate the meaning of a TA_STATE returned in response to a GET request.

ACTive	T_DOMAIN object defined and the master machine is active.
INActive	T_DOMAIN object defined and application is inactive.

```
SET: "{NEW | INValid | ACTive | INActive | FINactive}"
```

A SET operation will update configuration and run-time information for the T_DOMAIN object. The following states indicate the meaning of a TA_STATE set in a SET request. States not listed may not be set.

303

NEW	Create T_DOMAIN object for application. State change allowed only when in the INValid state. Successful return leaves the object in the INActive state. Note that this state change will also create a NEW T_MACHINE object with TA_LMID inferred from TA_MASTER, TA_PMID based on the local system name, and TA_TUXCONFIG and TA_TUXDIR determined from the environment variables TUXCONFIG and TUXDIR respectively. Other configurable attributes of the T_MACHINE class may be set at this time by including values in the T_DOMAIN NEW request. If a value for TA_APPDIR is not specified, it will default to the current directory.
unset	Modify T_DOMAIN object. Allowed only when in the ACTive or INActive state. Successful return leaves the object state unchanged.
INValid	Delete T_DOMAIN object for application. State change allowed only when in the INActive state. Successful return leaves the object in the INValid state.
ACTive	Activate administrative processes (DBBL, BBL, etc.) on the master machine. For the purpose of determining permissions for this state transition, the active object permissions are considered (that is,xx-x). State change allowed only when in the INActive state. Successful return leaves the object in the INActive state.
INActive	Deactivate administrative processes (DBBL, BBL, etc.) on the master machine. State change allowed only when in the ACTive state. Successful return leaves the object in the INActive state.
FINactive	Forcibly deactivate administrative processes (DBBL, BBL, etc.) on the master machine. Attached clients will be ignored for the purpose of determining if shutdown should be allowed. State change allowed only when in the ACTive state. Successful return leaves the object in the INActive state.

TA_DOMAINID: string[0..30]

Domain identification string.

TA_PREFERENCES: string[0..1023]

Application defined field. This field is used by the Oracle Tuxedo system /Admin GUI product to store and save GUI display preferences.

TA UID: 0 <= num

Default attribute setting for newly configured objects in the T_MACHINE class. Limitation: Changes to this attribute do not affect active or already configured T_MACHINE objects.

TA GID: 0 <= num

Default attribute setting for newly configured objects in the T_MACHINE class. Limitation: Changes to this attribute do not affect active or already configured T_MACHINE objects.

TA_PERM: 0001 <= num <= 0777

Default attribute setting for newly configured objects in the T_MACHINE class. Limitation: Changes to this attribute do not affect active or already configured T_MACHINE objects.

TA_LICEXPIRE: string[0..78]

Expiration date for the binary on that machine or a 0-length string if binary is not an Oracle Tuxedo system master binary.

TA_LICMAXUSERS: 0 <= num < 32,768

Licensed maximum number of users on that machine or -1 if binary is not an Oracle Tuxedo system master binary.

TA_LICSERIAL: string [0..78]

Serial number of license.

TA_MIBMASK: $0 \le num \le 0777$

Attribute access mask. User type/access mode combinations specified by this attribute value will no longer be allowed for all class/attribute combinations defined in this reference page. For example, a setting of 0003 disallows all updates to users other than the administrator or the operator.

TA MAXACCESSERS: 1 <= num < 32.768

Default maximum number of clients and servers that can be simultaneously connected to the bulletin board on any particular machine in this application. If not specified, the default maximum number is 50. The T_DOMAIN value for this attribute can be overridden in the T_MACHINE class on a per-machine basis.

System administration processes, such as the BBL, restartsry, cleanupsry, tmshutdown(), and tmadmin(), need not be accounted for in this value, but the DBBL, all bridge processes, all system-supplied and application server processes, and all potential client processes at a particular site need to be counted. (Examples of system-supplied servers are AUTHSVR, TMQUEUE, TMQFORWARD, TMUSREVT, TMSYSEVT, TMS (see T_GROUP:TA_TMSNAME attribute), TMS_QM, GWTDOMAIN, and WSL.) If the application is booting workstation listeners (WSLs) at a particular site, both the WSLs and the number of potential workstation handlers (WSHs) that may be booted need to be counted.

Note that for Oracle Tuxedo pre-release 7.1 (6.5 or earlier), both the TA_MAXACCESSERS and TA_MAXSERVERS attributes for an application play a part in the user license checking scheme. Specifically, a machine is not allowed to boot if the number of TA_MAXACCESSERS for that machine + the number of TA_MAXACCESSERS for the machine (or machines) already running in the application is greater than the number of TA_MAXSERVERS + user licenses for the application. Thus, the total number of

TA_MAXACCESSERS for an application must be less than or equal to the number of TA_MAXSERVERS + user licenses for the application.

Note also that the user license checking scheme in Oracle Tuxedo release 7.1 or later considers only the following two factors when performing its checks: the number of user licenses for an application and the number of licenses currently in use for the application. When all user licenses are in use, no new clients are allowed to join the application.

Limitation: Changes to this attribute do not affect active or already configured T_MACHINE objects.

TA MAXCONV: $0 \le num \le 32.768$

Maximum number of simultaneous conversations in which clients and servers on any particular machine in this application can be involved. If not specified, the default is 64 if any conversational servers are defined in the T_SERVER class, or 1 otherwise. The maximum number of simultaneous conversations per server is 64. The T_DOMAIN value for this attribute can be overridden in the T_MACHINE class on a per-machine basis.

Limitation: Changes to this attribute do not affect active or already configured T_MACHINE objects.

TA MAXGTT: 0 <= num < 32.768

Maximum number of simultaneous global transactions in which any particular machine in this application can be involved. If not specified, the default is 100. The T_DOMAIN value for this attribute can be overridden in the T_MACHINE class on a per-machine basis.

Limitation: Changes to this attribute do not affect active or already configured T_MACHINE objects.

TA_MAXBUFSTYPE: $1 \le num \le 32,768$

Maximum number of buffer subtypes that can be accommodated in the bulletin board buffer subtype table.

TA_MAXBUFTYPE: 1 <= num < 32,768

Maximum number of buffer types that can be accommodated in the bulletin board buffer type table.

TA_MAXDRT: $0 \le num \le 32,768$

Maximum number of routing table entries that can be accommodated in the bulletin board routing table. One entry per T_ROUTING class object is required. Additional entries should be allocated to allow for run-time growth.

TA_MAXGROUPS: 100 <= num < 32,766

Maximum number of server groups that can be accommodated in the bulletin board server group table. Limitation: Oracle Tuxedo release 4.2.2 and earlier sites have a fixed setting of 100 for this attribute. Interoperability with these sites requires that no more than 100 server group entries be in use at any time. Release 4.2.2 and earlier sites will not be allowed to join an application that has more than 100 defined server groups. Additionally, applications already including release 4.2.2 or earlier sites will not be allowed to add server groups beyond 100.

TA_MAXNETGROUPS: 1 <= num < 8,192

Specifies the maximum number of configured network groups to be accommodated in the NETWORK section of the TUXCONFIG file. This value must be greater than or equal to 1 and less than 8192. If not specified, the default is 8.

TA_MAXMACHINES: 256 <= num < 8,191

Maximum number of machines that can be accommodated in the bulletin board machine table. Limitation: Oracle Tuxedo release 4.2.2 has a fixed setting of 256 for this attribute. Releases prior to release 4.2.2 have a fixed setting of 50 for this attribute. Interoperability with release 4.2.2 and earlier sites requires that no more than the lowest fixed setting number of machine table entries be in use at any time. Release 4.2.2 sites will not be allowed to join an application that has more than 256 defined machines. Pre-release 4.2.2 sites will not be allowed to join an application that has more than 50 defined machines. Additionally, applications already including active release 4.2.2 or earlier sites will not be allowed to add machines beyond the lowest applicable limit.

TA_MAXQUEUES: 1 <= num < 8,192

Maximum number of queues to be accommodated in the bulletin board queue table. Limitation: release 4.2.2 and earlier sites may join an active application only if the setting for TA_MAXQUEUES is equal to the setting for TA_MAXSERVERS.

TA MAXRFT: 0 <= num < 32,768

Maximum number of routing criteria range table entries to be accommodated in the bulletin board range criteria table. One entry per individual range within a TA_RANGES specification is required plus one additional entry per T_ROUTING class object. Additional entries should be allocated to allow for run-time growth.

TA_MAXRTDATA: $0 \le num \le 32,761$

Maximum string pool space in bytes to be accommodated in the bulletin board string pool table. Strings and carrays specified within TA_RANGES values are stored in the string pool. Additional space should be allocated to allow for run-time growth.

TA MAXSPDATA 0 <= num <= 2147483640

Maximum string pool space in bytes to be accommodated in the bulletin board common string pool. This value must be greater than or equal to 0 and less than or equal to 2147483640. This attribute applies only to applications running Oracle Tuxedo 8.1 or later software.

Oracle Tuxedo system needs the bulletin board string pool size (MAXQUEUES * 257 * 2 + 8224) at a minimum, where MAXQUEUES is the TA_MAXQUEUES attribute value in the same T_DOMAIN class. If this attribute is set with value that smaller than the minimum required size, Oracle Tuxedo system automatically changes the value to the minimum required size.

For applications for which extensive dynamic configuration is anticipated (for example, anticipating the addition of six more machines to an Oracle Tuxedo application), administrators can use the TA_MAXSPDATA attribute to increase the size of the common string pool. Note that adjusting the size of the common string pool has no effect on the size of the routing string pool controlled by the TA_MAXRTDATA attribute. The two string pools are separate.

Regardless of the value specified for TA_MAXSPDATA, the Oracle Tuxedo system will *not* allocate an amount of string pool space outside of a system-calculated range based on (1) the strings actually specified in the TUXCONFIG file and (2) the amount of space that would be required if all 256-byte capable strings were specified. The tmloadcf(1) command will report a warning if the user-specified value is outside of this range and then set the value to the closest acceptable value.

Note that of the TUXCONFIG parameters whose maximum allowable length has been increased to 256 bytes, only the GROUPS section TMSNAME parameter and the SERVERS section AOUT and RCMD parameters are actually stored in the bulletin board. The others are read in at process startup time and stored in process memory.

TA MAXTRANTIME 0 <= num <= 2147483647

Maximum timeout in seconds allowed for transactions started in or received by this Oracle Tuxedo application. This value must be greater than or equal to 0 and less than or equal to 2147483647. The default is 0, which indicates that no global transaction timeout limit is in effect. This attribute applies only to applications running Oracle Tuxedo 8.1 or later software.

If the TA_MAXTRANTIME timeout value is less than the TRANTIME timeout value specified for an AUTOTRAN service or the timeout value passed in a tpbegin(3c) call to start a transaction, the timeout for a transaction is reduced to the TA_MAXTRANTIME value. TA_MAXTRANTIME has no effect on a transaction started on a machine running Oracle Tuxedo 8.0 or earlier software, except that when a machine running Oracle Tuxedo 8.1 or

later software is infected by the transaction, the transaction timeout value is capped—reduced if necessary—to the TA_MAXTRANTIME value configured for that machine.

Even if the TRANTIME value specified in the SERVICES section of the UBBCONFIG file is greater than the TA_MAXTRANTIME value, the tmloadcf(1) command loads the configuration without error. Any Oracle Tuxedo 8.1 or later machine infected with the AUTOTRAN transaction will automatically reduce the transaction timeout to the TA_MAXTRANTIME value configured for that machine.

Limitation: Run-time modifications to this attribute do not affect transactions started before the update takes place.

TA_MAXSERVERS: 1 <= num < 8,192

Maximum number of servers to be accommodated in the bulletin board server table for this application. If not specified, the default is 50.

All instances of system-supplied and application servers available to an application need to be accounted for in the bulletin board server table, which is a global table, meaning that the same server table resides on each machine in the application. Examples of system-supplied servers are AUTHSVR, TMQUEUE, TMQFORWARD, TMUSREVT, TMSYSEVT, TMS (see T_GROUP: TA_TMSNAME attribute), TMS_QM, GWTDOMAIN, and WSL.

Administration of each Oracle Tuxedo system site adds approximately one system-supplied server.

TA_MAXSERVICES: 1 <= num < 1,048,575

Maximum number of services to be accommodated in the bulletin board service table. This value must be greater than 0 and less than 1,048,575. If not specified, the default is 100.

To calculate an adequate value, be sure to count the number of services used by both application servers and system servers, such as the BBL, DBBL, BRIDGE, TMS, and any other system-supplied servers needed for administrative purposes. For each Oracle Tuxedo system site, add approximately five services to accommodate administration for the site. You should also include any administrative services that are added to support administrative components such as Workstation, /Q, and Domains.

TA_MAXACLGROUPS: 1 <= num < 16, 384

Maximum number of group identifiers that can be used for ACL permissions checking. The maximum group identifier that can be defined is TA_MAXACLGROUPS - 1.

```
TA_CMTRET: "{COMPLETE | LOGGED}"
```

Initial setting of the TP_COMMIT_CONTROL characteristic for all client and server processes in an Oracle Tuxedo system application. LOGGED initializes the TP_COMMIT_CONTROL characteristic to TP_CMT_LOGGED; otherwise, it is initialized to TP_CMT_COMPLETE. See the description of the Oracle Tuxedo System ATMI function tpscmt() for details on the setting of this characteristic.

Limitation: Run-time modifications to this attribute do not affect active clients and servers.

```
TA_LDBAL: "{Y | N}"
```

Load balancing is/will be on ("Y") or off ("N").

Limitation: Run-time modifications to this attribute do not affect active clients and servers.

```
TA_NOTIFY: "{DIPIN | SIGNAL | THREAD | IGNORE}"
```

Default notification detection method to be used by the system for unsolicited messages sent to client processes. This default can be overridden on a per-client basis using the appropriate tpinit() flag value. Note that once unsolicited messages are detected, they are made available to the application through the application defined unsolicited message handling routine identified via the tpsetunsol() function.

The value DIPIN specifies that dip-in-based notification detection should be used. This means that the system will detect notification messages only on behalf of a client process while within ATMI calls. The point of detection within any particular ATMI call is not defined by the system, and dip-in detection will not interrupt blocking system calls. DIPIN is the default notification detection method.

The value SIGNAL specifies that signal-based notification detection should be used. This means that the system sends a signal to the target client process after the notification message has been made available. The system installs a signal-catching routine on behalf of clients selecting this method of notification.

The value THREAD specifies that THREAD notification should be used. This means that the system dedicates a separate thread for the receipt of unsolicited messages and dispatches the unsolicited message handler in that thread. Only one unsolicited message handler executes at one time per Oracle Tuxedo application association. This value is allowed only on platforms that offer support for multithreading. COBOL clients cannot use THREAD notification, and will default to DIPIN if THREAD is in effect.

The value IGNORE specifies that by default, notification messages are to be ignored by application clients. This would be appropriate in applications where only clients that request notification at tpinit() time should receive unsolicited messages.

Limitations: Run-time modifications to this attribute do not affect active clients. All signaling of native client processes is done by administrative system processes and not by application processes. Therefore, only native clients running with the same UNIX system user identifier as the application administrator can be notified using the SIGNAL method. Workstation clients may use the SIGNAL method, regardless of which user identifier they are running under.

Note: The SIGNAL notification method is not available for MS-DOS clients.

```
TA_SYSTEM_ACCESS: {FASTPATH | PROTECTED}[, NO_OVERRIDE]
```

Default mode used by Oracle Tuxedo system libraries within application processes to gain access to Oracle Tuxedo system's internal tables. FASTPATH specifies that Oracle Tuxedo system's internal tables are accessible by Oracle Tuxedo system libraries via unprotected shared memory for fast access. PROTECTED specifies that Oracle Tuxedo system's internal tables are accessible by Oracle Tuxedo system libraries via protected shared memory for safety against corruption by application code. NO_OVERRIDE can be specified to indicate that the mode selected cannot be overridden by an application process using flags available for use with tpinit(3c) or TPINITIALIZE(3cb1).

Limitations: (1) Updates to this attribute value in a running application affect only newly started clients and newly configured T_SERVER objects.

(2) Setting TA_SYSTEM_ACCESS to PROTECTED may not be effective for multithreaded servers because it is possible that while one thread is executing Oracle Tuxedo code, which means it is attached to the bulletin board, another thread might be executing user code. The Oracle Tuxedo system cannot prevent such situations.

```
TA_OPTIONS: "{[LAN | SSL | MIGRATE | ACCSTATS | NO_XA | NO_AA], *}"
```

Comma-separated list of application options in effect. Valid options are defined below:

LAN—networked application.

SSL—initiates SSL security. If not entered, LLE security is used.

MIGRATE—allow server group migration.

ACCSTATS—exact statistics (SHM mode only).

NO XA—do not allow XA transactions.

NO_AA—the auditing and authorization plugin functions will not be called.

Limitation: Only the ACCSTATS may be set or reset in an active application.

```
TA_USIGNAL: "{SIGUSR1 | SIGUSR2}"
```

Signal to be used for signal-based notification (see TA_NOTIFY above).

TA_SECURITY: "{NONE | APP_PW | USER_AUTH | ACL | MANDATORY_ACL}"

Type of application security. A 0-length string value or None for this attribute indicates that security is/will be turned off. The identifier APP_PW indicates that application password security is to be enforced (clients must provide the application password during initialization). Setting this attribute requires a non-0 length TA_PASSWORD attribute. The identifier USER_AUTH is similar to APP_PW but, in addition, indicates that per-user authentication will be done during client initialization. The identifier ACL is similar to USER_AUTH but, in addition, indicates that access control checks will be done on service names, queue names, and event names. If an associated ACL is not found for a name, it is assumed that permission is granted. The identifier MANDATORY_ACL is similar to ACL but permission is denied if an associated ACL is not found for the name.

Note: If the NO_AA value is enabled in the TA_OPTIONS attribute, the security values NONE, APP_PW, and USER_AUTH will continue to work properly—except that no authorization or auditing will take place. The remaining modes of security, ACL and MANDATORY_ACL will continue to work properly—but will only use the default Oracle security mechanism.

TA_PASSWORD: string[0..30]

Clear text application password. This attribute is ignored if the TA_SECURITY attribute is set to nothing. The system automatically encrypts this information on behalf of the administrator.

TA_AUTHSVC: string[0..127]

Application authentication service invoked by the system for each client joining the system. This attribute is ignored if the TA_SECURITY attribute is set to nothing or to APP_PW.

TA_SSL_RENEGOTIATION: $0 \le num \le 2147483647$

Specifies the renegotiaton interval (in seconds) for SSL information. It must be greater than or equal to 0 and less than or equal to 2,147,483,647. The default value is 0 (which indicates that no renegotiation takes place).

Changes made to this parameter while the system is running will take effect during the next renegtotiation interval.

TA_SCANUNIT: $0 \le num \le 60$ (multiple of 5)

Interval of time (in seconds) between periodic scans by the system. Periodic scans are used to detect old transactions and timed-out blocking calls within service requests. The TA_BBLQUERY, TA_BLOCKTIME, TA_DBBLWAIT, and TA_SANITYSCAN attributes are multipliers of this value. Passing a value of 0 for this attribute on a SET operation will cause the attribute to be reset to its default.

TA_BBLQUERY: $0 \le num \le 32,768$

Multiplier of the TA_SCANUNIT attribute indicating time between DBBL status checks on registered BBLs. The DBBL checks to ensure that all BBLs have reported in within the TA_BBLQUERY cycle. If a BBL has not been heard from, the DBBL sends a message to that BBL asking for status. If no reply is received, the BBL is partitioned. Passing a value of 0 for this attribute on a SET operation will cause the attribute to be reset to its default. This attribute value should be set to at least twice the value set for the TA_SANITYSCAN attribute value (see below).

TA_BLOCKTIME: $0 \le num \le 32,768$

Multiplier of the TA_SCANUNIT attribute indicating the minimum amount of time a blocking ATMI call will block before timing out. Passing a value of 0 for this attribute on a SET operation will cause the attribute to be reset to its default.

TA_DBBLWAIT: 0 <= num < 32,768

Multiplier of the TA_SCANUNIT attribute indicating maximum amount of time a DBBL should wait for replies from its BBLs before timing out. Passing a value of 0 for this attribute on a SET operation will cause the attribute to be reset to its default.

TA_SANITYSCAN: $0 \le num \le 32,768$

Multiplier of the TA_SCANUNIT attribute indicating time between basic sanity checks of the system. Sanity checking includes client/server viability checks done by each BBL for clients/servers running on the local machine as well as BBL status check-ins (MP mode only). Passing a value of 0 for this attribute on a SET operation will cause the attribute to be reset to its default.

TA CURDRT: 0 <= num < 32,768

Current number of in use bulletin board routing table entries.

TA_CURGROUPS: 0 <= num < 32,768

Current number of in use bulletin board server group table entries.

TA_CURMACHINES: $0 \le num \le 32,768$

Current number of configured machines.

TA_CURQUEUES: 0 <= num < 32,768

Current number of in use bulletin board queue table entries.

TA_CURRFT: $0 \le num \le 32,768$

Current number of in use bulletin board routing criteria range table entries.

TA_CURRTDATA: 0 <= num < 32,768

Current size of routing table string pool.

TA_CURSERVERS: 0 <= num < 32,768

Current number of in use bulletin board server table entries.

TA_CURSERVICES: 0 <= num < 32,768

Current number of in use bulletin board service table entries.

TA_CURSTYPE: 0 <= num < 32,768

Current number of in use bulletin board subtype table entries.

TA_CURTYPE: 0 <= num < 32,768

Current number of in use bulletin board type table entries.

TA HWDRT: 0 <= num < 32,768

High water number of in use bulletin board routing table entries.

TA_HWGROUPS: 0 <= num < 32,768

High water number of in use bulletin board server group table entries.

TA_HWMACHINES: $0 \le num \le 32,768$

High water number of configured machines.

TA HWOUEUES: 0 <= num < 32,768

High water number of in use bulletin board queue table entries.

TA_HWRFT: 0 <= num < 32,768

High water number of in use bulletin board routing criteria range table entries.

TA HWRTDATA: 0 <= num < 32.768

High water size of routing table string pool.

TA_HWSERVERS: 0 <= num < 32,768

High water number of in use bulletin board server table entries.

TA HWSERVICES: 0 <= num < 32,768

High water number of in use bulletin board service table entries.

TA_SEC_PRINCIPAL_NAME: string[0..511]

Security principal name identification string to be used for authentication purposes by an application running Oracle Tuxedo 7.1 or later software. This attribute may contain a maximum of 511 characters (excluding the terminating NULL character). The principal name specified for this attribute becomes the identity of one or more system processes running in this domain.

TA_SEC_PRINCIPAL_NAME can be specified at any of the following four levels in the configuration hierarchy: T_DOMAIN class, T_MACHINE class, T_GROUP class, and

T_SERVER class. A principal name at a particular configuration level can be overridden at a lower level. If TA_SEC_PRINCIPAL_NAME is not specified at any of these levels, the principal name for the application defaults to the TA_DOMAINID string for this domain.

Note that TA_SEC_PRINCIPAL_NAME is one of a trio of attributes, the other two being TA_SEC_PRINCIPAL_LOCATION and TA_SEC_PRINCIPAL_PASSVAR. The latter two attributes pertain to opening decryption keys during application booting for the system processes running in an Oracle Tuxedo 7.1 or later application. When only TA_SEC_PRINCIPAL_NAME is specified at a particular level, the system sets each of the other two attributes to a NULL (zero length) string.

TA_SEC_PRINCIPAL_LOCATION: string[0..1023]

Location of the file or device where the decryption (private) key for the principal specified in TA_SEC_PRINCIPAL_NAME resides. This attribute may contain a maximum of 1023 characters (excluding the terminating NULL character).

TA_SEC_PRINCIPAL_LOCATION can be specified at any of the following four levels in the configuration hierarchy: T_DOMAIN class, T_MACHINE class, T_GROUP class, and T_SERVER class. When specified at any of these levels, this attribute must be paired with the TA_SEC_PRINCIPAL_NAME attribute; otherwise, its value is ignored. (TA_SEC_PRINCIPAL_PASSVAR is optional; if not specified, the system sets it to a NULL—zero length—string.)

TA_SEC_PRINCIPAL_PASSVAR: string[0..31]

Variable in which the password for the principal specified in TA_SEC_PRINCIPAL_NAME is stored. This attribute may contain a maximum of 31 characters (excluding the terminating NULL character).

TA_SEC_PRINCIPAL_PASSVAR can be specified at any of the following four levels in the configuration hierarchy: T_DOMAIN class, T_MACHINE class, T_GROUP class, and T_SERVER class. When specified at any of these levels, this attribute must be paired with the TA_SEC_PRINCIPAL_NAME attribute; otherwise, its value is ignored. (TA_SEC_PRINCIPAL_LOCATION is optional; if not specified, the system sets it to a NULL—zero length—string.)

During initialization, the administrator must provide the password for each of the decryption keys configured with TA_SEC_PRINCIPAL_PASSVAR. The system automatically encrypts the password entered by the administrator and assigns each encrypted password to the associated password variable.

TA SIGNATURE AHEAD: 1 <= num <= 2147483647

Number of seconds into the future that a digital signature's timestamp is allowed to be, when compared to the local machine's clock. If not specified, the default is 3600 seconds

(one hour). This attribute applies only to applications running Oracle Tuxedo 7.1 or later software.

TA SIGNATURE BEHIND: 1 <= num <= 2147483647

Number of seconds into the past that a digital signature's timestamp is allowed to be, when compared to the local machine's clock. If not specified, the default is 604800 seconds (one week). This attribute applies only to applications running Oracle Tuxedo 7.1 or later software.

TA_SIGNATURE_REQUIRED: "{Y | N}"

If set to "Y", every process running in this domain requires a digital signature on its input message buffer. If not specified, the default is "N". This attribute applies only to applications running Oracle Tuxedo 7.1 or later software.

TA_SIGNATURE_REQUIRED can be specified at any of the following four levels in the configuration hierarchy: T_DOMAIN class, T_MACHINE class, T_GROUP class, and T_SERVICE class. Setting SIGNATURE_REQUIRED to "Y" at a particular level means that signatures are required for all processes running at that level or below.

TA_ENCRYPTION_REQUIRED: "{Y | N}"

If set to "Y", every process running in this domain requires an encrypted input message buffer. If not specified, the default is "N". This attribute applies only to applications running Oracle Tuxedo 7.1 or later software.

TA_ENCRYPTION_REQUIRED can be specified at any of the following four levels in the configuration hierarchy: T_DOMAIN class, T_MACHINE class, T_GROUP class, and T_SERVICE class. Setting TA_ENCRYPTION_REQUIRED to "Y" at a particular level means that encryption is required for all processes running at that level or below.

Limitations

Many attributes of this class are tunable only when the application is inactive. Therefore, use of the ATMI interface routines to administer the application is not possible. The function tpadmcall() is being provided as a means of configuring or reconfiguring an unbooted application. This interface may only be used for configuration (SET operations) in an inactive application and only on the site being configured as the master site for the application. Once an initial configuration is created and activated, administration is available through the standard ATMI interfaces as described in MIB(5).

T_FACTORY MIB

Overview

The T_FACTORY MIB class represents occurrences of factories registered with the FactoryFinder. The available factories for the application are reflected in this MIB and can be shown to the administrator via the Administration Console or command-line tools. The scope is global.

Attribute Table

Table 50 TM_MIB(5): T_FACTORY Attributes

Attribute	Usage	Туре	Permissions	Values	Default
TA_STATE	k	string	RRR	GET: "{ACT}"	N/A
TA_FACTORYID	k	string	RRR	string[125]	N/A
TA_INTERFACENAME	k	string	RRR	string[1128]	N/A
(k)-GET key field					

Attributes Semantics

TA_STATE

GET: {ACTive }

A GET operation will retrieve configuration and run-time information for the selected $\texttt{T}_{\texttt{FACTORY}}$ objects.

The following state indicates the meaning of a TA_STATE returned in response to a GET request:

ACTIVE The T_FACTORY object is registered with the FactoryFinder.

TA_FACTORY

The registered ID for the factory.

TA_INTERFACENAME

The fully qualified interface name for the factory. The interface repository ID for the factory. The format of this name is dependent on the options specified in the IDL which generates the interface implementation. See CORBA 2.1 Specification Section 7.6 for details.

T_GROUP Class Definition

Overview

The $\texttt{T}_{\texttt{GROUP}}$ class represents application attributes pertaining to a particular server group. These attribute values represent group identification, location, and DTP information.

Attribute Table

Table 51 TM_MIB(5): T_GROUP Class Definition Attribute Table

Attribute	Туре	Permissions	Values	Default
TA_SRVGRP(r)(*)	string	rU-rr	string[130]	N/A
$ exttt{TA_GRPNO}(k)(r)$	long	rU-rr	$1 \le num \le 30,000$	N/A
TA_LMID(k)(r) 1	string	rwyrr	"LMID1[,LMID2]"	N/A
TA_STATE(k)	string	rwxr-xr	GET: "{ACT INA MIG}"	N/A
			SET: "{NEW INV ACT RAC INA MIG}"	N/A
TA_CURLMID(k)	string	RRR	LMID	N/A
TA_ENVFILE	string	rwyrr	string[0256] ²	W #/
TA_OPENINFO	string	rwyrr	string[0256]	" "
TA_CLOSEINFO	string	rwyrr	string[0256]	w #
TA_TMSCOUNT	long	rw-rr	$0 \text{ or } 2 \le num \le 256$	3
TA_TMSNAME(k)	string	rw-rr	$string[0256]^2$	W //
TA_SEC_PRINCIPAL_NAME	string	rwxrr	string[0511]	w #
TA_SEC_PRINCIPAL_LOCATION	string	rwxrr	string[01023]	w //
TA_SEC_PRINCIPAL_PASSVAR	string	rwxrr	string[031]	w //
TA_SIGNATURE_REQUIRED	string	rwxrr	" {Y N} "	"N"
TA_ENCRYPTION_REQUIRED	string	rwxrr	" {Y N} "	"N"

⁽k)—GET key field

⁽r)—required field for object creation (SET TA_STATE NEW)

^{(*)—}GET/SET key, one or more required for SET operations

Attribute Semantics

```
TA_SRVGRP: string[1..30]
```

Logical name of the server group. The group name must be unique within all group names in the T_GROUP class and TA_LMID values in the T_MACHINE class. Server group names cannot contain an asterisk (*), comma, or colon.

```
TA_GRPNO: 1 <= num < 30,000
```

Group number associated with this server group.

```
TA_LMID: "LMID1[,LMID2]"
```

Primary machine logical machine identifier for this server group (LMID1) and optional secondary logical machine identifier (LMID2). The secondary LMID indicates the machine to which the server group can be migrated (if the MIGRATE option is specified in the T_DOMAIN:TA_OPTIONS attribute). A single LMID specified on a GET operation will match either the primary or secondary LMID. Note that the location of an active group is available in the TA_CURLMID attribute. Logical machine identifiers specified with the TA_LMID attribute must be already configured. Limitation: Modifications to this attribute for an active object may only change the backup LMID designation for the group.

TA_STATE:

```
GET: "{ACTive | INActive | MIGrating}"
```

A GET operation will retrieve configuration and run-time information for the selected T_GROUP object(s). The following states indicate the meaning of a TA_STATE returned in response to a GET request.

ACTive

T_GROUP object defined and active (TMS and/or application servers). Server groups with non NULL strings for the TA_TMSNAME attribute are considered active if the TMSs associated with the group are active. Otherwise, a group is considered active if any server in the group is active.

¹ TA_LMID must be unique within this class.

² Maximum string length for this attribute is 78 bytes for Oracle Tuxedo 8.0 or earlier.

INActive	T_GROUP object defined and inactive.
MIGrating	T_GROUP object defined and currently in a state of migration to the secondary logical machine. The secondary logical machine is the one listed in TA_LMID that does not match TA_CURLMID. This state is ACTive equivalent for the purpose of determining permissions.

SET: "{NEW | INValid | ACTive | Reactivate | INactive | MIGrating}"

A SET operation will update configuration and run-time information for the selected T_GROUP object. The following states indicate the meaning of a TA_STATE set in a SET request. States not listed may not be set.

NEW	Create T_GROUP object for application. State change allowed only when in the INValid state. Successful return leaves the object in the INActive state.
unset	Modify an existing T_GROUP object. This combination is allowed only when in the ACTive or INActive state. Successful return leaves the object state unchanged.
INValid	Delete T_GROUP object for application. State change allowed only when in the INActive state. Successful return leaves the object in the INValid state.

ACTive	Activate the T_GROUP object. State change allowed only when in the INActive or MIGrating state. For the purpose of determining permissions for this state transition, the active object permissions are considered (that is,xx-).
	If the group is currently in the INActive state, TMS and application servers (subject to restriction by TA_FLAGS settings) are started on the primary logical machine if the primary logical machine is active; otherwise, the TMS and application servers are started on the secondary logical machine if it is active. If neither machine is active, the request fails.
	If the group is currently in the MIGrating state, the active secondary logical machine (identified as the alternate to TA_CURLMID in the TA_LMID list) is used to start TMS and application servers if it is active. Otherwise, the request fails. The TMIB_NOTIFY TA_FLAG value should be used when activating a server group if status on individual servers is required.
	Successful return leaves the object in the ACTive state.
ReACtivate	Identical to a transition to the ACTive state except that this state change is also allowed in the ACTive state in addition to being allowed in the INActive and MIGrating states.
	The TMIB_NOTIFY TA_FLAG value should be used when reactivating a server group if status on individual servers is required.
INActive	Deactivate the T_GROUP object. TMS and application servers (subject to restriction by TA_FLAGS settings) are deactivated. State change allowed only when in the ACTive or MIGrating state. Successful return leaves the object in the INActive state.
	The TMIB_NOTIFY TA_FLAG value should be used when deactivating a server group if status on individual servers is required.

MIGrating	Deactivate the T_GROUP object on its active primary logical machine (TA_CURLMID) and prepare the group to be migrated to the secondary logical machine. State change allowed only when in the ACTive state. Successful return leaves the object in the MIGrating state.
UnAVailable	Suspend all application services in the group. (Note: Individual services can be suspended through the T_SVCGROUP class.) A SET operation to this state is allowed only when the group is in the ACTive state. The operation leaves the group in the ACTive state, but with all its application services in a suspended state. Limitation: Operation will fail in a mixed-release application where any pre-release 6.4 machine is active.
AVaiLable	Unsuspend all application services in the group marked as suspended. A SET operation to this state value is allowed only when the group is in the ACTive state. The operation leaves the group in the ACTive state.

Limitation: Operation will fail in a mixed-release application where any pre-release 6.4 machine is active.

TA CURLMID: LMID

Current logical machine on which the server group is running. This attribute will not be returned for server groups that are not active.

TA_ENVFILE: string[0..256] (up to 78 bytes for Oracle Tuxedo 8.0 or earlier)

Environment file for servers running in this group. If the value specifies an invalid filename, no values are added to the environment, the value of <code>string</code> is placed in the environment.

When booted, local servers inherit the environment of tmboot (1) and remote servers (not on the MASTER) inherit the environment of tlisten(1). TUXCONFIG, TUXDIR, and APPDIR are also put in the environment when a server is booted based on the information in the associated T_GROUP object.

PATH is set in the environment to:

APPDIR: TUXDIR/bin:/bin:/usr/bin:path

where path is the value of the first PATH= line in the machine environment file, if one exists (subsequent PATH= lines is ignored). This PATH is used as a search path for servers

that are specified with a simple or relative pathname (that is, one that does not begin with slash).

LD_LIBRARY_PATH is set in the environment to:

```
APPDIR: TUXDIR/lib:/lib:/usr/lib:lib
```

where 11b is the value of the first LD_LIBRARY_PATH= line appearing in the machine environment file, if one exists (subsequent LD_LIBRARY_PATH= lines are ignored).

As part of server initialization (before tpsvrinit(3c) is called), a server reads and exports variables from both the machine and server ENVFILE files. If a variable is set in both the machine and server ENVFILE, the value in the server ENVFILE will override the value in the machine ENVFILE with the exception of PATH which is appended. A client processes only the machine ENVFILE file. When the machine and server ENVFILE files are processed, lines that are not of the form <code>ident=</code> is ignored, where <code>ident</code> contains only underscore or alphanumeric characters.

If a PATH= line is encountered, PATH is set to:

```
APPDIR: TUXDIR/bin:/bin:/usr/bin:path
```

where path is the value of the first PATH= line appearing in the environment file (subsequent PATH= lines are ignored). If PATH appears in both the machine and server files, path is defined as path1:path2, where path1 is from the machine ENVFILE, and path2 is from the server ENVFILE. If a LD_LIBRARY_PATH= line is encountered, LD_LIBRARY_PATH is set to:

```
APPDIR: TUXDIR/lib:/lib:/usr/lib:lib
```

where 11b is the value of the first LD_LIBRARY_PATH= line appearing in the environment file (subsequent LD_LIBRARY_PATH= lines are ignored). Attempts to reset TUXDIR, APPDIR, or TUXCONFIG are ignored and a warning is displayed if the value does not match the corresponding T_GROUP attribute value.

Limitations:

- Modifications to this attribute for an active object DO not affect running servers or clients.
- On Windows box, by convention, a network PATH contains no drive letters. With that in mind, if PATH set is started by only one backslash character (for example, "\pathtoset"), one more backslash would be automatically generated afterwards at startup to match UNC (Windows Network) Path syntax.

TA_OPENINFO: string[0..256]

The resource manager instance-dependent information needed when opening the resource manager for this group. The value must be enclosed in double quotes and must be less than or equal to 256 characters in length.

If a non NULL string other than TMS is specified for the TA_TMSNAME attribute, the TA_OPENINFO attribute value provides the resource manager dependent information needed when initiating access to the resource manager. Otherwise, the TA_OPENINFO attribute value is ignored.

A NULL string value for the TA_OPENINFO attribute means that the resource manager for this group (if specified) does not require any application specific information to open access to the resource.

The format of the TA_OPENINFO string is dependent on the requirements of the vendor providing the underlying resource manager. The information required by the vendor must be prefixed with the published name of the vendor's transaction (XA) interface followed immediately by a colon (:).

For Oracle Tuxedo /Q databases, the format is:

```
# On UNIX #
OPENINFO = "TUXEDO/QM: qmconfig: qspace"
# On Windows #
OPENINFO = "TUXEDO/QM: qmconfig; qspace"
```

where TUXEDO/QM is the published name of the Oracle Tuxedo/Q XA interface, qmconfig is replaced with the name of the QMCONFIG (see qmadmin(1)) on which the queue space resides, and qspace is replaced with the name of the queue space. For Windows, the separator after qmconfig must be a semicolon (;).

For other vendors' databases, the format of the TA_OPENINFO string is specific to the particular vendor providing the underlying resource manager.

Limitation: Run-time modifications to this attribute will not affect active servers in the group.

```
TA_CLOSEINFO: string[0..256]
```

The resource manager instance-dependent information needed when closing the resource manager for this group. The value must be enclosed in double quotes and must be less than or equal to 256 characters in length. Note that a TA_CLOSEINFO string is not used for Oracle Tuxedo /O databases.

If a non NULL string other than TMS is specified for the TA_TMSNAME attribute, the TA_CLOSEINFO attribute value provides the resource manager-dependent information needed when terminating access to the resource manager. Otherwise, the TA_CLOSEINFO attribute value is ignored.

A NULL string value for the TA_CLOSEINFO attribute means that the resource manager for this group (if specified) does not require any application specific information to close access to the resource.

The format of the TA_CLOSEINFO string is dependent on the requirements of the vendor providing the underlying resource manager. The information required by the vendor must be prefixed with the published name of the vendor's transaction (XA) interface followed immediately by a colon (:).

Limitation: Run-time modifications to this attribute will not affect active servers in the group.

TA_TMSCOUNT: 0 or 2 <= num < 256

If a non NULL string is specified for the TA_TMSNAME attribute, the TA_TMSCOUNT attribute value indicates the number of transaction manager servers to start for the associated group. Otherwise, this attribute value is ignored. It is recommended to set TA_TMSCOUNT to less than 11 to save resources.

TA_TMSNAME: string[0..256] (up to 78 bytes for Oracle Tuxedo 8.0 or earlier)

Transaction manager server a .out associated with this group. This attribute must be specified for any group entry whose servers will participate in distributed transactions (transactions across multiple resource managers and possibly machines that are started with tpbegin(), and ended with tpcommit()/tpabort()).

The value TMS is reserved to indicate use of the NULL XA interface. If a non-empty value other than TMS is specified, a TLOGDEVICE must be specified for the machine(s) associated with the primary and secondary logical machines for this object.

A unique server identifier is selected automatically for each TM server, and the servers will be restartable an unlimited number of times.

TA_SEC_PRINCIPAL_NAME: string[0..511]

Security principal name identification string to be used for authentication purposes by an application running Oracle Tuxedo 7.1 or later software. This attribute may contain a maximum of 511 characters (excluding the terminating NULL character). The principal name specified for this attribute becomes the identity of one or more system processes running in this group.

TA_SEC_PRINCIPAL_NAME can be specified at any of the following four levels in the configuration hierarchy: T_DOMAIN class, T_MACHINE class, T_GROUP class, and T_SERVER class. A principal name at a particular configuration level can be overridden at a lower level. If TA_SEC_PRINCIPAL_NAME is not specified at any of these levels, the principal name for the application defaults to the TA_DOMAINID string for this domain.

Note that TA_SEC_PRINCIPAL_NAME is one of a trio of attributes, the other two being TA_SEC_PRINCIPAL_LOCATION and TA_SEC_PRINCIPAL_PASSVAR. The latter two attributes pertain to opening decryption keys during application booting for the system processes running in an Oracle Tuxedo 7.1 or later application. When only TA_SEC_PRINCIPAL_NAME is specified at a particular level, the system sets each of the other two attributes to a NULL (zero length) string.

TA_SEC_PRINCIPAL_LOCATION: string[0..1023]

Location of the file or device where the decryption (private) key for the principal specified in TA_SEC_PRINCIPAL_NAME resides. This attribute may contain a maximum of 1023 characters (excluding the terminating NULL character).

TA_SEC_PRINCIPAL_LOCATION can be specified at any of the following four levels in the configuration hierarchy: T_DOMAIN class, T_MACHINE class, T_GROUP class, and T_SERVER class. When specified at any of these levels, this attribute must be paired with the TA_SEC_PRINCIPAL_NAME attribute; otherwise, its value is ignored. (TA_SEC_PRINCIPAL_PASSVAR is optional; if not specified, the system sets it to a NULL—zero length—string.)

TA_SEC_PRINCIPAL_PASSVAR: string[0..31]

Variable in which the password for the principal specified in TA_SEC_PRINCIPAL_NAME is stored. This attribute may contain a maximum of 31 characters (excluding the terminating NULL character).

TA_SEC_PRINCIPAL_PASSVAR can be specified at any of the following four levels in the configuration hierarchy: T_DOMAIN class, T_MACHINE class, T_GROUP class, and T_SERVER class. When specified at any of these levels, this attribute must be paired with the TA_SEC_PRINCIPAL_NAME attribute; otherwise, its value is ignored. (TA_SEC_PRINCIPAL_LOCATION is optional; if not specified, the system sets it to a NULL—zero length—string.)

During initialization, the administrator must provide the password for each of the decryption keys configured with TA_SEC_PRINCIPAL_PASSVAR. The system automatically encrypts the password entered by the administrator and assigns each encrypted password to the associated password variable.

TA_SIGNATURE_REQUIRED: "{Y | N}"

If set to "Y", every process running in this group requires a digital signature on its input message buffer. If not specified, the default is "N". This attribute applies only to applications running Oracle Tuxedo 7.1 or later software.

TA_SIGNATURE_REQUIRED can be specified at any of the following four levels in the configuration hierarchy: T_DOMAIN class, T_MACHINE class, T_GROUP class, and T_SERVICE class. Setting SIGNATURE_REQUIRED to "Y" at a particular level means that signatures are required for all processes running at that level or below.

TA_ENCRYPTION_REQUIRED: "{Y | N}"

If set to "Y", every process running in this group requires an encrypted input message buffer. If not specified, the default is "N". This attribute applies only to applications running Oracle Tuxedo 7.1 or later software.

TA_ENCRYPTION_REQUIRED can be specified at any of the following four levels in the configuration hierarchy: T_DOMAIN class, T_MACHINE class, T_GROUP class, and T_SERVICE class. Setting TA_ENCRYPTION_REQUIRED to "Y" at a particular level means that encryption is required for all processes running at that level or below.

Limitations

None.

T_RMS Class Definition

Overview

The T_RMS class represents application attributes pertaining to all the DTP information in one server group that support multiple RMS.

Attribute Table

Table 52 TM_MIB(5): T_RMS Class Definition Attribute Table

Attribute	Туре	Permissions	Values	Default
TA_SRVGRP(r)(k)	string	ru-rr	string[130]	N/A
${\tt TA_RMID}(r)(k)$	long	ru-rr	1 <= num <=31	N/A
TA_RMSNAME(r)(*)	string	rw-rr	string[130]	N/A
TA_RMAUTO	string	rwyrr	"{Y N}"	Y

Table 52 TM MIB(5): T RMS Class Definition Attribute Table

Attribute	Туре	Permissions	Values	Default
TA_TMSNAME(k)	string	rw-rr	string[0256]	W #
TA_OPENINFO	string	rwyrr	string[0256]	W #
TA_CLOSEINFO	string	rwyrr	string[0256]	W #
TA_TMSCOUNT	long	rw-rr	$0 \text{ or } 2 \le num \le 256$	3
TA_STATE(k)	string	rwxr-xr	GET: "{ACT INA }"	N/A
			SET: "{NEW INV ACT RAC INA}"	N/A

⁽k)-GET key field

Attribute Semantics

TA_SRVGRP: string[1..30]

Logical name of the server group. Server group names cannot contain an asterisk (*), comma, or colon.

TA_RMID: 1 <= num <= 31

Unique (within the server group) RM identification number.

TA_STATE:

GET: "{ACTive | INActive}"

A GET operation will retrieve configuration and run-time information for the selected $\texttt{T}_{\texttt{RMS}}$ object(s). The following states indicate the meaning of a $\texttt{TA}_{\texttt{STATE}}$ returned in response to a GET request.

ACTive	T_RMS object defined and active (TMS). If the TA_TMSNAME is not NULL, this object is considered active if the TMSs associated are active.
INActive	T_RMS object defined and inactive.

⁽r)—required field for object creation (SET TA_STATE NEW)

^{(*)—}GET/SET key, one or more required for SET operations

SET: "{NEW | INValid | ACTIVE | Reactivate | INActive }"

A SET operation will update configuration and run-time information for the selected T_ RMS object. The following states indicate the meaning of a TA_STATE set in a SET request. States not listed may not be set.

NEW	Create T_ RMS object for application. State change allowed only when in the INValid state. Successful return leaves the object in the INActive state.
unset	Modify an existing T_ RMS object. This combination is allowed only when in the ACTive or INActive state. Successful return leaves the object state unchanged.
INValid	Delete T_RMS object for application. State change allowed only when in the INActive state. Successful return leaves the object in the INValid state.
ACTive	Activate the T_RMS object. State change allowed only when in the INActive state. For the purpose of determining permissions for this state transition, the active object permissions are considered (that is, $xx-x$).
	If the object is currently in the INActive state, TMSs are started on the primary logical machine if the primary logical machine is active; otherwise, the TMSs are started on the secondary logical machine if it is active. If neither machine is active, the request fails.
	Successful return leaves the object in the ACTive state.
ReACtivate	Identical to a transition to the ACTive state except that this state change is also allowed in the ACTive state in addition to being allowed in the INActive state.
	The TMIB_NOTIFY TA_FLAG value should be used when reactivating a server group if status on individual servers is required.
INActive	Deactivate the T_RMS object. TMSs are deactivated. State change allowed only when in the ACTive state. Successful return leaves the object in the INActive state.
	The TMIB_NOTIFY TA_FLAG value should be used when deactivating a server group if status on individual servers is required.

Limitation: Operation will fail in a mixed-release application where any pre-release 6.4 machine is active. To update or create a T_RMS object, the group which this T_RMS object belongs to must not have any active application servers.

TA_RMSNAME: string[1..30]

Name of the T_RMS object. This name must be unique within all objects in the T_RMS class. And it cannot contain an asterisk (*), comma, or colon.

```
TA TMSNAME: string[0..256]
```

Transaction manager server a.out. This attribute must be specified for associated group entry whose servers use this RM and participate in distributed transactions (transactions across multiple resource managers and possibly machines that are started with tpbegin(), and ended with tpcommit()/tpabort()).

The value TMS is reserved to indicate use of the NULL XA interface. If a non-empty value other than TMS is specified, a TLOGDEVICE must be specified for the machine(s) associated with the primary and secondary logical machines for this object. A unique server identifier is selected automatically for each TM server, and the servers will be restartable an unlimited number of times.

```
TA TMSCOUNT: 0 or 2 <= num < 256
```

If a non NULL string is specified for the TA_TMSNAME attribute, the TA_TMSCOUNT attribute value indicates the number of transaction manager servers to start for the associated group. Otherwise, this attribute value is ignored. It is recommended to set TA_TMSCOUNT to less than 11 to save resources.

```
TA_OPENINFO: string[0..256]
```

The resource manager instance-dependent information needed when opening the resource manager for this group. The value must be less than or equal to 256 characters in length.

If a non NULL string other than TMS is specified for the TA_TMSNAME attribute, the TA_OPENINFO attribute value provides the resource manager dependent information needed when initiating access to the resource manager. Otherwise, the TA_OPENINFO attribute value is ignored. A NULL string value for the TA_OPENINFO attribute means that the resource manager for this group (if specified) does not require any application specific information to open access to the resource. The format of the TA_OPENINFO string is dependent on the requirements of the vendor providing the underlying resource manager. The information required by the vendor must be prefixed with the published name of the vendor transaction (XA) interface followed immediately by a colon (:). For Oracle Tuxedo /Q databases, the format is:

```
# On UNIX #
MOPENINFO = "TUXEDO/QM:qmconfig:qspace"
# On Windows #
MOPENINFO = "TUXEDO/QM:qmconfig;qspace"
```

where TUXEDO/QM is the published name of the Oracle Tuxedo/Q XA interface, qmconfig is replaced with the name of the QMCONFIG (see qmadmin(1)) on which the queue space resides, and qspace is replaced with the name of the queue space. For Windows, the separator after qmconfig must be a semicolon (;). For other vendor databases, the format

of the TA_OPENINFO string is specific to the particular vendor providing the underlying resource manager.

Limitation: Run-time modifications to this attribute does not affect active servers in the group.

TA_CLOSEINFO: string[0..256]

The resource manager instance-dependent information needed when closing the resource manager for this group. The value must less than or equal to 256 characters in length. Note that a TA_CLOSEINFO string is not used for Oracle Tuxedo /Q databases.

If a non NULL string other than TMS is specified for the TA_TMSNAME attribute, the TA_CLOSEINFO attribute value provides the resource manager-dependent information needed when terminating access to the resource manager. Otherwise, the TA_CLOSEINFO attribute value is ignored. A NULL string value for the TA_CLOSEINFO attribute means that the resource manager for this group (if specified) does not require any application specific information to close access to the resource. The format of the TA_CLOSEINFO string is dependent on the requirements of the vendor providing the underlying resource manager. The information required by the vendor must be prefixed with the published name of the vendor transaction (XA) interface followed immediately by a colon (:). Limitation: Run-time modifications to this attribute will not affect active servers in the group.

TA_RMAUTO: "{Y | N}"

If TA_RMAUTO=Y is specified, the connection to the RM is established via tpopen() when the servers are booted up. When a client calls the service (which is monitored by TMS), the corresponding RM xa_start is invoked automatically. If TA_RMAUTO=N is specified, you must invoke tprmopen and tmrmstart explicitly in their application servers. The default is Y. If the TA_TMSNAME parameter is set to NULL, this item is ignored. The number of the T_RMS objects which belong to the same server group with AUTO=Y must between 0 and 15 inclusive.

T_IFQUEUE Class

Overview

The T_IFQUEUE MIB class represents run-time attributes of an interface as it pertains to a particular server queue (T_QUEUE) in a CORBA environment. This is primarily a read-only class providing access to the inherited configuration attributes of an interface as well as statistics relating to the interface on the queue. Additionally, this class gives administrators finer granularity in suspending and activating interfaces. This class provides the link between an interface name and the server processes capable of processing method invocations on the interface, that is, TA_RQADDR can be used as a key search field on the T_SERVER class.

Attribute Table

Table 53 TM_MIB(5): T_IFQUEUE Class Definition Attribute Table

Attribute	Usage	Туре	Permissions	Values	Default
TA_INTERFACENAME	*	string	RRR	string[1128]	N/A
TA_SRVGRP	*	string	RRR	string[130]	N/A
TA_RQADDR	*	string	RRR	string[130]	N/A
TA_STATE	k	string	R-XR-XR	GET: "{ACT SUS PAR}" SET: "{ACT SUS}"	N/A
TA_AUTOTRAN		string	RRR	" {Y N} "	N/A
TA_LOAD		long	RRR	1 <= num < 32K	N/A
TA_PRIO		long	RRR	1 <= num < 101	N/A
TA_TIMEOUT		long	RRR	0 <= num	N/A
TA_TRANTIME		long	RRR	0 <= num	N/A
TA_FBROUTINGNAME		string	RRR	string[115]	N/A
TA_LMID	k	string	RRR	LMID	N/A
TA_NUMSERVERS		long	RRR	0 <= num	N/A
TA_RTPOLICY		string	RRR	"{always never}"	never
TA_TPPOLICY		string	RRR	"{method transaction process}"	N/A
TA_TXPOLICY		string	RRR	"{always never optional ignore}"	N/A
TA_NCOMPLETED	1	long	R-XR-XR	$0 \le num$	N/A
TA_NQUEUED	1	long	RRR	0 <= num	N/A
TA_CUROBJECTS	1	long	RRR	$0 \le num$	N/A

Table 53 TM MIB(5): T IFQUEUE Class Definition Attribute Table (Continued)

TA_CURTRANSACTIONS	1	long	RRR	0 <= num	N/A
(k) - GET key field (1) - local Field (*) - GET/SET key, one or	more re	equired for S	ET operations		

Attribute Semantics

TA_INTERFACENAME: string[1..128]

The fully qualified interface name. The interface repository id for the interface. The format of this name is dependent on the options specified in the IDL which generates the interface implementation. See CORBA 2.1 Specification Section 7.6 for details.

TA_SRVGRP: string[0..30]

Server group name. Server group names cannot contain an asterisk, comma or colon.

TA_RQADDR: string[1..30]

Symbolic address of the request queue for an active server offering this interface. See T_SERVER: TA_RQADDR for more information on this attribute.

TA_STATE:

GET: "{ACTive | SUSpended | PARtitioned}"

A GET operation will retrieve configuration information for the selected T_IFQUEUE objects. The following states indicate the meaning of a TA_STATE returned in response to a GET request. States not listed will not be returned.

ACTive	T_IFQUEUE object represents an available interface in the running system.
SUSpended	T_IFQUEUE object represents a currently suspended interface in the running system.
PARtitioned	T_IFQUEUE object represents a currently partitioned interface in the running system.

SET: "{ACTive | SUSpended}"

The following states indicate the meaning of a TA_STATE set in a SET request. States not listed may not be set.

ACTive	Activate the T_IFQUEUE object. State change only allowed when in the SUSpended state. Successful return leaves object in ACTive state.
SUSpended	Suspend the T_IFQUEUE object. State change only allowed when in the ACTive state. Successful return leaves object in SUSpended state.

Limitation: Dynamic advertisement of interfaces (i.e., state change from INActive or INValid to ACTive) is not supported, nor is unadvertisement (i.e., state change from ACTive to INActive).

TA_AUTOTRAN: "{Y | N}"

Signifies whether a transaction will be automatically started for invocations made outside a transaction context. See T_INTERFACE description of this attribute for discussion of limitations regarding this attribute.

TA LOAD: 1 <= num <= 32K

This T_INTERFACE object imposes the indicated load on the system. Interface loads are used for load balancing purposes, that is, queues with higher enqueued workloads are less likely to be chosen for a new request.

TA PRIO: 1 <= num <= 101

This T_INTERFACE object has the indicated dequeuing priority. If multiple interface requests are waiting on a queue for servicing, the higher priority requests will be handled first.

TA TIMEOUT: $0 \le num$

Time limit (in seconds) for processing individual method invocations for this interface. Servers processing method invocations for this interface will be abortively terminated if they exceed the specified time limit in processing the request. A value of 0 for this attribute indicates that the server should not be abortively terminated.

TA_TRANTIME: 0 <= num

Transaction timeout value in seconds for transactions automatically started for this <code>T_INTERFACE</code> object. Transactions are started automatically when a requests not in transaction mode is received and the <code>T_INTERFACE:TA_AUTOTRAN</code> attribute value for the interface is "y".

TA_FBROUTINGNAME: string[1..15]

The factory-based routing criteria associated with this interface.

TA_LMID: LMID

Current logical machine on which the queue offering this interface is located.

TA_NUMSERVERS: 0 <= num

Number of corresponding servers offering this interface on this queue.

TA_RTPOLICY: "{always | never |}"

Used to mark an interface implementation as idempotent in the implementation configuration file (ICF). An idempotent implementation can be repeated without any negative side-effects. For example, SET BALANCE.

TA_TPPOLICY: "{method | transaction | process}"

The TP framework deactivation policy. This reflects the policy registered with the framework at server startup. The first server to register the interface sets the value in ${\tt T_INTERFACE}$. This value cannot be changed.

TA_TXPOLICY: "{optional | always | never | ignore}"

The transaction policy for the interface. The setting in this attribute affects the effect of the TA_AUTOTRAN attribute. See TA_AUTOTRAN for further explanation. This attribute is always read-only. It is set by the developer when the server is built and registered at server startup.

TA NCOMPLETED: $0 \le num$

Number of interface method invocations completed since the interface was initially offered.

TA NOUEUED: $0 \le num$

Number of requests currently enqueued for this interface.

TA_CUROBJECTS: $0 \le num$

Number of active objects for this interface for associated queue. This number represents the number of entries in the active object table for this queue on the associated machine. This includes objects that are not in memory but that were invoked within an active transaction.

TA_CURTRANSACTIONS: 0 <= num

Number of active global transactions associated with this interface for its associated queue.

T INTERFACE Class

Overview

The T_INTERFACE MIB class represents configuration and run-time attributes of CORBA interfaces at both the domain and server group levels.

A domain-level T_INTERFACE object is one that is not associated with a Server Group. Its TA_SRVGRP attribute contains a NULL string (string of length 0, "").

A server group level T_INTERFACE object is one that has an associated server group (i.e., its TA_SRVGRP attribute contains a valid server group name for the domain). This Server Group level representation of an interface also provides a container for managing interface state (TA_STATE) and for collecting accumulated statistics.

An associated server group level T_INTERFACE object must exist for any CORBA Interfaces that are activated in a server. The activation of interfaces in a server is controlled by the state of a T_IFQUEUE object for the interface. Activation of a T_IFQUEUE object causes its attributes to be initialized with the values specified for the associated server group level T_INTERFACE object. If such an object does not exist, one will be dynamically created. This dynamically-created server group level T_INTERFACE object will be initialized with the attributes of the domain level T_INTERFACE object for the interface if one exists. If an associated domain level T_INTERFACE object does not exist, system specified default configuration values will be applied. Once activated, interfaces are always associated with a server group level T_INTERFACE object.

The specification of configuration attributes for interfaces at any level is completely optional, system defined defaults will be provided and run-time server group level T_INTERFACE objects will be created. Interfaces to be offered by a server are identified via the ICF file used to generate server skeletons and advertised automatically by the system at server activation time.

Attribute Table

Table 54 TM_MIB(5): T_INTERFACE Class Definition Attribute Table

Attribute	Usage	Туре	Permissions	Values	Default
TA_INTERFACENAME TA_SRVGRP	r* r*	string string	ru-rr ru-rr	string[112] string[030]	N/A N/A
TA_STATE	k	string	rwxr-xr	GET: "{ACT INA SUS PAR}"	N/A
				SET: "{NEW INV ACT REA SUS}"	
TA_AUTOTRAN		string	rwxr-xr	"{Y N}"	"N"
TA_LOAD		long	rwxr-xr	$1 \le num \le 32K$	50 ¹
TA_PRIO		long	rwxr-xr	1<= num < 101	50
TA_TIMEOUT		long	rwxr-xr	0 <= num	0
TA_TRANTIME		long	rwxr-xr	0 <= num	30
TA_FBROUTINGNAME		string	rwyr-yr	string[115]	(²)
TA_LMID	k	string	RRR	LMID	N/A
TA_NUMSERVERS		long	RRR	0 <= num	N/A
TA_RTPOLICY		string	RRR	"{always never}"	never
TA_TPPOLICY		string	RRR	"{method transaction process}"	N/A
TA_TXPOLICY		string	RRR	"{always never optional ignore}"	N/A
TA_NCOMPLETED	1	long	R-XR-XR	$0 \le num$	N/A ³

Table 54 TM MIB(5): T INTERFACE Class Definition Attribute Table (Continued)

Attribute	Usage	Туре	Permissions	Values	Default
TA_NQUEUED	1	long	RRR	$0 \le num$	N/A

- (k)-GET key field
- (1) local Field
- (r) required field for object creation (SET TA_STATE NEW)
- (*) GET/SET key, one or more required for SET operations
 - 1. Group level T_INTERFACE objects (TA_SRVGRP != "") determine their defaults from the domain level T_INTERFACE object with a matching TA_INTERFACENAME setting if one exists. The listed defaults apply if no domain level object exists or if a domain level object is being created.
 - 2. All T_INTERFACE objects with the same TA_INTERFACENAME must have matching TA_FBROUTINGNAME values. Therefore, the default for a newly configured object is the 0 length string ("") if there are currently no matching objects with the same TA_INTERFACENAME. Otherwise, the default (and in fact only legal value) is the currently configured TA_FBROUTINGNAME value for the existing matched objects.
 - 3. TA_NCOMPLETED and TA_IMPLID (locals) require TA_LDBAL="Y" in the T_DOMAIN MIB class.

Attribute Semantics

TA_INTERFACENAME: string[1..128]

The fully qualified interface name. The interface repository ID for the interface. The format of this name is dependent on the options specified in the IDL which generates the interface implementation. See CORBA 2.1 Specification Section 7.6 for details.

TA_SRVGRP: string[0..30]

Server group name. Server group names cannot contain an asterisk, comma or colon. An explicitly specified 0 length string for this attribute is used to specify and query domain level configuration and run-time information for an interface. There are certain limitations and semantic differences noted in other attributes with respect to domain and group level objects in this class.

TA STATE:

Following are the semantics for GET and SET TA_STATE values on the T_INTERFACE class. Where semantics differ between group and domain level objects, those differences are noted.

GET: "{ACTive | INActive | SUSpended | PARtitioned}"

A GET operation will retrieve configuration information for the selected T_INTERFACE objects. The following states indicate the meaning of a TA_STATE returned in response to a GET request. States not listed will not be returned.

ACTive	<code>T_INTERFACE</code> object is defined and at least one corresponding <code>T_IFQUEUE</code> entry is in the ACTive state.
	Note: For a group level T_INTERFACE object, corresponding T_IFQUEUE entries are those with matching TA_INTERFACENAME and TA_SRVGRP attributes. For a domain level T_INTERFACE object, corresponding T_IFQUEUE entries are those with matching TA_INTERFACENAME attributes regardless of their TA_SRVGRP value.
INActive	T_INTERFACE object is defined and there are no corresponding T_IFQUEUE entries in any ACTive equivalent state.
SUSpended	T_INTERFACE object is defined and amongst all corresponding T_IFQUEUE entries there are none in the ACTive state and at least one in the SUSpended state. This state is ACTive equivalent for the purpose of determining permissions.
PARtitioned	T_INTERFACE object is defined and amongst all corresponding T_IFQUEUE entries there are:
	1. None in the ACTive state
	2. None in the SUSpended state and
	3. At least one in the PARtitioned state. This state is ACTive equivalent for the purpose of determining permissions.
A sel	EW INValid ACTive REACTIVATE SUSPENDED " SET operation will update configuration and run-time information for the lected T_INTERFACE object. Note that modifications may affect more than on rver group when making domain level changes and run-time modifications may

NEW

Create T_INTERFACE object for application. State change only allowed when in the INValid state. Successful return leaves object in INActive state. Creation of a domain level T_INTERFACE object will affect existing group level objects with the same TA_INTERFACENAME value by resetting all TA_FBROUTINGNAME values if a new value is explicitly specified. All other configuration attribute settings will not affect existing group level T_INTERFACE objects.

affect more than one server if multiple servers are currently offering an interface. The following states indicate the meaning of a TA_STATE set in a SET request.

INValid

Delete T_INTERFACE object for application. State change only allowed when in the INActive state. Successful return leaves object in INValid state.

States not listed may not be set.

ACTive	Activate the T_INTERFACE object. Setting this state on the domain level object has the effect of activating all corresponding T_IFQUEUE entries that are currently SUSpended throughout the domain. Setting this state on the group level object will affect only servers within the group offering the interface. State change only allowed when in the SUSpended state. Successful return leaves object in ACTive state.
REActivate	Reactivate the T_INTERFACE object. Setting this state on the domain level object has the effect of activating all corresponding T_IFQUEUE entries that are currently SUSpended throughout the domain. Setting this state on the group level object will affect only servers within the group offering the interface. State change only allowed when in the ACTive or SUSpended states. Successful return leaves object in ACTive state. This state permits global activation of T_IFQUEUE entries suspended at the group level without having to individually activate each group level T_INTERFACE object.
SUSpended	Suspend the T_INTERFACE object. Setting this state on the domain level object has the effect of suspending all corresponding T_IFQUEUE entries that are currently ACTive throughout the domain. Setting this state on the group level object will affect only servers within the group offering the interface. State change only allowed when in the ACTive state. Successful return leaves object in SUSpended state.

Limitation: Dynamic advertisement of interfaces (i.e., state change from INActive or Invalid to ACTive) is not supported, nor is unadvertisement (i.e., state change from ACTive to INActive).

TA_AUTOTRAN: "{Y | N}"

Signifies whether a transaction will be automatically started for invocations made outside a transaction context.

Limitations: Run-time updates to this attribute are not reflected in active equivalent T_INTERFACE objects and TA_TXPOLICY may override the value specified for this attribute in the UBBCONFIG file. If TA_TXPOLICY is:

always	A value of ${\tt N}$ will have no effect at run time. Behavior will be as though the setting was ${\tt Y}$.
never	A value of Y will have no effect at run time. The interface will never be involved in a transaction.
ignore	A value of Y will have no effect at run time. The interface will never be involved in a transaction.

TA_LOAD: $1 \le num \le 32K$

This T_INTERFACE object imposes the indicated load on the system. Interface loads are used for load balancing purposes, that is, queues with higher enqueued workloads are less likely to be chosen for a new request.

Limitation: Run-time updates to this attribute for domain level objects will not affect corresponding group level objects for the same interface.

TA PRIO: 1 <= num <= 101

This T_INTERFACE object has the indicated dequeuing priority. If multiple interface requests are waiting on a queue for servicing, the higher priority requests will be handled first.

Limitation: Run-time updates to this attribute for domain level objects will not affect corresponding group level objects for the same interface.

TA_TIMEOUT: $0 \le num$

Time limit (in seconds) for processing individual method invocations for this interface. Servers processing method invocations for this interface will be abortively terminated if they exceed the specified time limit in processing the request. A value of 0 for this attribute indicates that the server should not be abortively terminated.

Limitation: Run-time updates to this attribute for domain level objects will not affect corresponding group level objects for the same interface.

TA TRANTIME: $0 \le num$

Transaction timeout value in seconds for transactions automatically started for this T_INTERFACE object. Transactions are started automatically when a requests not in transaction mode is received and the T_INTERFACE: TA_AUTOTRAN attribute value for the interface is "y".

Limitation: Run-time updates to this attribute for domain level objects will not affect corresponding group level objects for the same interface.

Note: Updating this value at run-time for domain level objects should cause a warning, since the only use would be to set the default for a subsequent boot of the application.

TA_FBROUTINGNAME: string[1..15]

The factory-based routing criteria associated with this interface. The name FBROUTINGNAME is used to allow for the future possibility of other routing criteria for message-based routing. This will be less confusing than trying to overload ROUTINGNAME. Limitation: This attribute may be set only for a domain level T_INTERFACE object, i.e., TA_SRVGRP is "".

TA LMID: LMID

Current logical machine with which the active equivalent group level T_INTERFACE object is associated. This attribute is blank, i.e., "" for domain level objects unless a local

query is performed, i.e., TA_FLAGS has the MIB_LOCAL bit set. In the local case, multiple domain level objects will be returned for the same interface, one per machine, with the local values retrieved from each machine represented in the separate objects.

TA NUMSERVERS: 0 <= num

Number of corresponding servers offering this interface.

TA_RTPOLICY: "{always | never}"

Used to mark an interface implementation as idempotent in the implementation configuration file (ICF). An idempotent implementation can be repeated without any negative side-effects. For example, SET BALANCE.

TA_TPPOLICY: "{method | transaction | process}"

The TP framework deactivation policy. This reflects the policy registered with the framework at server startup. The first server to register the interface sets the value in <code>T_INTERFACE</code>. This value cannot be changed.

TA_TXPOLICY: "{optional | always | never | ignore}"

The transaction policy for the interface. The setting in this attribute affects the effect of the TA_AUTOTRAN attribute. See TA_AUTOTRAN for further explanation. This attribute is always read-only. It is set by the developer when the server is built and registered at server startup.

TA NCOMPLETED: $0 \le num$

Number of interface method invocations completed with respect to the corresponding T_IFQUEUE objects since they were initially offered. Local queries (TA_FLAGS MIB_LOCAL bit set) on domain level objects will return one object per machine with the statistics for the indicated interface on that machine.

TA_NQUEUED: $0 \le num$

Number of requests currently enqueued for this interface. Local queries (TA_FLAGS MIB_LOCAL bit set) on domain level objects will return one object per machine with the statistics for the indicated interface on that machine.

Implementation Hint

The T_INTERFACE MIB is a mapping from an interface to an Oracle Tuxedo service. The MIB server can implement some of the get/set operations for an interface by calling the existing logic for the associated T_SERVICE object.

T_MACHINE Class Definition

Overview

The T_MACHINE class represents application attributes pertaining to a particular machine. These attribute values represent machine characteristics, per-machine sizing, statistics, customization options, and UNIX system filenames.

Attribute Table

TM_MIB(5): T_MACHINE Class Definition Attribute Table

Attribute	Туре	Permissions	Values	Default
TA_LMID(r)(*) 1	string	rU-rr	string[130]	N/A
TA_PMID(r)(*) 1	string	rU-rr	string[130]	N/A
TA_TUXCONFIG(r)	string	rw-rr	string[2256] ⁵	N/A
TA_TUXDIR(r)	string	rw-rr	string[2256] ⁶	N/A
TA_APPDIR(r)	string	rw-rr	string[2256] ⁶	N/A
TA_STATE(k)	string	rwyr-yr	GET: "{ACT INA PAR}"	N/A
			SET: "{NEW INV ACT RAC INA FIN CLE}"	N/A
TA_UID	long	rw-rr	$0 \le num$	(2)
TA_GID	long	rw-rr	$0 \le num$	(2)
TA_ENVFILE	string	rwyrr	string[0256] ⁶	w #
TA_PERM	long	rwyrr	$0001 \le num \le 0777$	(2)
TA_ULOGPFX	string	rwyrr	string[0256] ⁶	(3)
TA_TYPE	string	rw-rr	string[015]	w //
TA_MAXACCESSERS	long	rw-rr	1 <= num < 32,768	(2)
TA_MAXCONV	long	rw-rr	$0 \le num \le 32,768$	(2)

TM_MIB(5): T_MACHINE Class Definition Attribute Table (Continued)

Attribute	Туре	Permissions	Values	Default
TA_MAXGTT	long	rw-rr	$0 \le num \le 32,768$	(2)

TM_MIB(5): T_MACHINE Class Definition Attribute Table (Continued)

Attribute	Туре	Permissions	Values	Default
TA_MAXWSCLIENTS	long	rw-rr	$0 \le num \le 32,768$	0
TA_MAXACLCACHE	long	rw-rr	10 <= num <= 32,000	100
TA_TLOGDEVICE	string	rw-rr	string[0256] ⁵	w //
TA_TLOGNAME	string	rw-rr	string[030]	"TLOG"
TA_TLOGSIZE	long	rw-rr	1 <= num < 2,049	100
TA_BRIDGE	string	rw-rr	string[078]	N/A
TA_BRTHREADS	string	rw-rr	" {Y N} "	"N"
TA_NADDR	string	rw-rr	string[0256] ⁶	N/A
TA_NLSADDR	string	rw-rr	string[0256] ⁶	N/A
TA_FADDR	string	rw-rr	string[0256] ⁶	w #
TA_FRANGE	long	rw-rr	1 <= num <= 65,535	1
TA_CMPLIMIT	string	rwyr-yr	"remote[,local]"	MAXLONG
TA_TMNETLOAD	long	rwyr-yr	$0 \le num \le 32,768$	0
TA_SPINCOUNT	long	rwyr-yr	$0 \le num$	0
TA_ROLE	string	rr	"{MASTER BACKUP OTHER}"	N/A
TA_MINOR	long	RRR	1 <= num	N/A
TA_RELEASE	long	RRR	1 <= num	N/A
TA_MINENCRYPTBITS	string	rwxrwx	``{0 40 56 128} <i>"</i> ⁴	" 0 "
TA_MAXENCRYPTBITS	string	rwxrwx	"{0 40 56 128}" ⁴	"128"
TA_MAXPENDINGBYTES	long	rw-rr	100000 <= num <= MAXLONG	2147483647
TA_SICACHEENTRIESMAX	string	rw-rr	"0 <i>"</i> -"32767 <i>"</i>	"500 <i>"</i>

TM_MIB(5): T_MACHINE Class Definition Attribute Table (Continued)

Attribute	Type	Permissions	Values	Default
TA_SEC_PRINCIPAL_NAME	string	rwxrr	string[0511]	w //
TA_SEC_PRINCIPAL_LOCATION	string	rwxrr	string[01023]	w //
TA_SEC_PRINCIPAL_PASSVAR	string	rwxrr	string[031]	w #
TA_SIGNATURE_REQUIRED	string	rwxrr	"{Y N}"	"N"
TA_ENCRYPTION_REQUIRED	string	rwxrr	"{Y N}"	"N"
T_MACHINE Class: LOCAL Attrib	outes			
TA_CURACCESSERS	long	RRR	$0 \le num \le 32,768$	N/A
TA_CURCLIENTS	long	RRR	$0 \le num \le 32,768$	N/A
TA_CURCONV	long	RRR	$0 \le num \le 32,768$	N/A
TA_CURGTT	long	RRR	0 <= num < 32,768	N/A
TA_CURRLOAD	long	RRR	$0 \le num$	N/A
TA_CURWSCLIENTS	long	RRR	0 <= num < 32,768	N/A
TA_HWACCESSERS	long	RRR	$0 \le num \le 32,768$	N/A
TA_HWCLIENTS	long	RRR	$0 \le num \le 32,768$	N/A
TA_HWCONV	long	RRR	$0 \le num \le 32,768$	N/A
TA_HWGTT	long	RRR	$0 \le num \le 32,768$	N/A
TA_HWWSCLIENTS	long	RRR	$0 \le num \le 32,768$	N/A
TA_NUMCONV	long	R-XR-XR	$0 \le num$	N/A
TA_NUMDEQUEUE	long	R-XR-XR	0 <= num	N/A
TA_NUMENQUEUE	long	R-XR-XR	0 <= num	N/A
TA_NUMPOST	long	R-XR-XR	$0 \le num$	N/A
TA_NUMREQ	long	R-XR-XR	$0 \le num$	N/A
TA_NUMSUBSCRIBE	long	R-XR-XR	$0 \le num$	N/A
TA_NUMTRAN	long	R-XR-XR	$0 \le num$	N/A

TM MIB(5): T MACHINE Class Definition Attribute Table (Continued)

Attribute	Туре	Permissions	Values	Default
TA_NUMTRANABT	long	R-XR-XR	$0 \le num$	N/A
TA_NUMTRANCMT	long	R-XR-XR	$0 \le num$	N/A
TA_PAGESIZE	long	RRR	1 <= num	N/A
TA_SWRELEASE	string	RRR	string[078]	N/A
TA_HWACLCACHE	long	RRR	0 <= num	N/A
TA_ACLCACHEHITS	long	RRR	0 <= num	N/A
TA_ACLCACHEACCESS	long	RRR	0 <= num	N/A
TA_ACLFAIL	long	RRR	0 <= num	N/A
TA_WKCOMPLETED	long	RRR	0 <= num	N/A
TA_WKINITIATED	long	RRR	0 <= num	N/A

⁽k)-GET key field

Attribute Semantics

TA_LMID: string[1..30]

Logical machine identifier. This identifier is used within the rest of the TM_MIB definition as the sole means of mapping application resources to T_MACHINE objects.

TA_PMID: string[1..30]

Physical machine identifier. This identifier should match the UNIX system nodename as returned by the "uname -n" command when run on the identified system.

⁽r)—required field for object creation (SET TA_STATE NEW)

^{(*)—}GET/SET key, one or more required for SET operations

 $^{^1}$ TA_LMID and TA_PMID must each be unique within this class. Only one of these fields is required as a key field for a SET operation. If both are specified, they must match the same object.

² Default is same as value set for this attribute in the T_DOMAIN class.

³ Default is TA APPDIR for this machine followed by /ULOG.

⁴ Link-level encryption value of 40 bits is provided for backward compatibility.

⁵ Maximum string length for this attribute is 64 bytes for Oracle Tuxedo 8.0 or earlier.

⁶ Maximum string length for this attribute is 78 bytes for Oracle Tuxedo 8.0 or earlier.

TA_TUXCONFIG: string[2..256] (up to 64 bytes for Oracle Tuxedo 8.0 or earlier)

Absolute pathname of the file or device where the binary Oracle Tuxedo system configuration file is found on this machine. The administrator need only maintain one such file, namely the one identified by the TA_TUXCONFIG attribute value on the master machine. The information contained in this file is automatically propagated to all other T_MACHINE objects as they are activated. See TA_ENVFILE in this class for a discussion of how this attribute value is used in the environment.

TA_TUXDIR: string[2..256] (up to 78 bytes for Oracle Tuxedo 8.0 or earlier)

Absolute pathname of the directory where the Oracle Tuxedo system software is found on this machine. See TA_ENVFILE in this class for a discussion of how this attribute value is used in the environment.

TA_APPDIR: string[2..256] (up to 78 bytes for Oracle Tuxedo 8.0 or earlier)

colon-separated list of application directory absolute pathnames. The first directory serves as the current directory for all application and administrative servers booted on this machine. All directories in the list are searched when starting application servers. See TA_ENVFILE in this class for a discussion of how this attribute value is used in the environment.

TA STATE:

GET: "{ACTive | INActive | PARtitioned}"

A GET operation will retrieve configuration and run-time information for the selected T_MACHINE object(s). The following states indicate the meaning of a TA_STATE returned in response to a GET request.

ACTive	T_MACHINE object defined and active (administrative servers, that is, DBBL, BBL, and Bridge).
INActive	T_MACHINE object defined and inactive.
PARtitioned	T_MACHINE object defined, listed in accessible bulletin boards as active, but currently unreachable. This state is ACTive equivalent for the purpose of determining permissions.

SET: "{NEW | INValid | ACTive | ReACtivate | INActive | ForceINactive | CLEaning}"

A SET operation will update configuration and run-time information for the selected T_MACHINE object. The following states indicate the meaning of a TA_STATE set in a SET request. States not listed may not be set.

NEW	Create T_MACHINE object for application. State change allowed only when in the INValid state. Successful return leaves the object in the INActive state.
unset	Modify an existing T_MACHINE object. This combination is allowed only when in the ACTive or INActive state. Successful return leaves the object state unchanged.
INValid	Delete T_MACHINE object for application. State change allowed only when in the INActive state. Successful return leaves the object in the INValid state.
ACTive	Activate the T_MACHINE object. Necessary administrative servers such as the DBBL, BBL, and Bridge are started on the indicated site as well as application servers configured to run on that site (subject to restriction by TA_FLAGS settings). For the purpose of determining permissions for this state transition, the active object permissions are considered (that is,xx-x). State change allowed only when in the INActive state. Successful return leaves the object in the ACTive state.
	The TMIB_NOTIFY TA_FLAG value should be used when activating a machine if status on individual servers is required.
ReACtivate	Activate the T_MACHINE object. Necessary administrative servers such as the DBBL, BBL, and Bridge are started on the indicated site as well as application servers configured to run on that site (subject to restriction by TA_FLAGS settings). For the purpose of determining permissions for this state transition, the active object permissions are considered (that is,xx-x). State change allowed only when in either the ACTive or INActive state. Successful return leaves the object in the ACTive state.
	The TMIB_NOTIFY TA_FLAG value should be used when reactivating a machine if status on individual servers is required.
INActive	Deactivate the T_MACHINE object. Necessary administrative servers such as the BBL and Bridge are stopped on the indicated site as well as application servers running on that site (subject to restriction by TA_FLAGS settings). State change allowed only when in the ACTive state and when no other application resources are active on the indicated machine. Successful return leaves the object in the INActive state.
	The TMIB_NOTIFY TA_FLAG value should be used when deactivating a machine if status on individual servers is required.

ForceINactive

Deactivate the T_MACHINE object without regard to attached clients. Necessary administrative servers such as the BBL and Bridge are stopped on the indicated site as well as application servers running on that site (subject to restriction by TA_FLAGS settings). State change allowed only when in the ACTive state. Successful return leaves the object in the INActive state.

The TMIB_NOTIFY TA_FLAG value should be used when deactivating a machine if status on individual servers is required.

CLEaning

Initiate cleanup/scanning activities on and relating to the indicated machine. If there are dead clients or servers on the machine, they will be detected at this time. If the machine has been partitioned from the application MASTER site, global bulletin board entries for that machine will be removed. This combination is allowed when the application is in the ACTive state and the T_MACHINE object is in either the ACTive or PARtitioned state. Successful return for a non-partitioned machine leaves the state unchanged. Successful return for a partitioned machine leaves the object in the INActive state.

Limitation: State change to ForceINactive or INActive allowed only for non-master machines. The master site administrative processes are deactivated via the T DOMAIN class.

TA_UID: 0 <= num

UNIX system user identifier for the Oracle Tuxedo system application administrator on this machine. Administrative commands such as tmboot(1), tmshutdown(1), and tmadmin(1) must run as the indicated user on this machine. Application and administrative servers on this machine will be started as this user.

Limitation: This is a UNIX system-specific attribute that may not be returned if the platform on which the application is being run is not UNIX-based.

TA_GID: 0 <= num

UNIX system group identifier for the Oracle Tuxedo system application administrator on this machine. Administrative commands such as tmboot(1), tmshutdown(1), and tmadmin(1) must run as part of the indicated group on this machine. Application and administrative servers on this machine will be started as part of this group.

Limitation: This is a UNIX system-specific attribute that may not be returned if the platform on which the application is being run is not UNIX-based.

TA_ENVFILE: string[0..256] (up to 78 bytes for Oracle Tuxedo 8.0 or earlier)

Environment file for clients and servers running on this machine. If the value specifies an invalid filename, no values are added to the environment, the value of string is placed into the environment.

When booting servers, local servers inherit the environment of tmboot (1) and remote servers (not on the MASTER) inherit the environment of tlisten(1). TUXCONFIG, TUXDIR, and APPDIR are also put into the environment when a server is booted based on the information in the associated T_MACHINE object. PATH will be set in the environment to:

```
APPDIR: TUXDIR/bin:/bin:/usr/bin:path
```

where path is the value of the first PATH= line appearing in the machine environment file, if one exists (subsequent PATH= lines will be ignored). This PATH will be used as a search path for servers that are specified with a simple or relative pathname (that is, that doesn't begin with slash). LD_LIBRARY_PATH will be set in the environment to:

```
APPDIR: TUXDIR/lib: /lib: /usr/lib: lib
```

where 11b is the value of the first LD_LIBRARY_PATH= line appearing in the machine environment file, if one exists (subsequent LD_LIBRARY_PATH= lines will be ignored).

As part of server initialization (before tpsvrinit() is called), a server will read and export variables from both the machine and server ENVFILE files. If a variable is set in both the machine and server ENVFILE, the value in the server ENVFILE will override the value in the machine ENVFILE with the exception of PATH which is appended. A client will process only the machine ENVFILE file. When the machine and server ENVFILE files are processed, lines that are not of the form <code>ident=</code> will be ignored, where <code>ident</code> begins with an underscore or alphabetic character, and contains only underscore or alphanumeric characters. If a PATH= line is encountered, PATH will be set to:

```
APPDIR: TUXDIR/bin:/bin:/usr/bin:path
```

where path is the value of the first PATH= line appearing in the environment file (subsequent PATH= lines are ignored). If PATH appears in both the machine and server files, path is path1:path2, where path1 is from the machine ENVFILE, and path2 is from the server ENVFILE. If a LD_LIBRARY_PATH= line is encountered, LD_LIBRARY_PATH will be set to:

```
APPDIR:TUXDIR/lib:/lib:/usr/lib:1ib
```

where 11b is the value of the first LD_LIBRARY_PATH= line appearing in the environment file (subsequent LD_LIBRARY_PATH= lines are ignored). Attempts to reset TUXDIR, APPDIR, or TUXCONFIG will be ignored and a warning will be printed if the value does not match the corresponding T_MACHINE attribute value.

Limitations:

- Modifications to this attribute for an active object will not affect running servers or clients.
- On Windows box, by convention, a network PATH contains no drive letters. With that in mind, if PATH set is started by only one backslash character (for example, "\pathtoset"), one more backslash would be automatically generated afterwards at startup to match UNC (Windows Network) Path syntax.

TA PERM: 0001 <= num <= 0777

UNIX system permissions associated with the shared memory bulletin board created on this machine. Default UNIX system permissions for system and application message queues.

Limitations: Modifications to this attribute for an active object will not affect running servers or clients.

This is a UNIX system-specific attribute that may not be returned if the platform on which the application is being run is not UNIX-based.

TA_ULOGPFX: string[0..256] (up to 78 bytes for Oracle Tuxedo 8.0 or earlier)

Absolute pathname prefix of the path for the userlog() file on this machine. The userlog() filename is formed by appending the string .mmddyy to the TA_ULOGPFX attribute value. mmddyy represents the month, day, and year that the messages were generated. All application and system userlog() messages generated by clients and servers running on this machine are directed to this file.

Limitation: Modifications to this attribute for an active object will not affect running servers or clients.

TA_TYPE: string[0..15]

Machine type. Used to group machines into classes of like data representations. Data encoding is not performed when communicating between machines of identical types. This attribute can be given any string value; values are used only for comparison. Distinct TA_TYPE attributes should be set when the application spans a heterogeneous network of machines or when compilers generate dissimilar structure representations. The default for this attribute, a 0-length string, matches any other machine with a 0-length string as its TA_TYPE attribute value.

TA MAXACCESSERS: 1 <= num < 32,768

Maximum number of clients and servers that can be simultaneously connected to the bulletin board on this machine. If not specified, the default is the ${\tt TA_MAXACCESSERS}$ value specified in the ${\tt T_DOMAIN}$ class.

System administration processes, such as the BBL, restartsrv, cleanupsrv, tmshutdown(), and tmadmin(), need not be accounted for in this value, but the DBBL, all bridge processes, all system-supplied and application server processes, and all potential client processes at this site need to be counted. (Examples of system-supplied servers are AUTHSVR, TMQUEUE, TMQFORWARD, TMUSREVT, TMSYSEVT, TMS—see T_GROUP TA_TMSNAME attribute, TMS_QM, GWTDOMAIN, and WSL.) If the application is booting workstation listeners (WSLs) on this site, both the WSLs and the number of potential workstation handlers (WSHs) that may be booted need to be counted.

Note that for Oracle Tuxedo pre-release 7.1 (6.5 or earlier), both the TA_MAXACCESSERS and TA_MAXSERVERS (see T_DOMAIN:TA_MAXSERVERS attribute) attributes for an application play a part in the user license checking scheme. Specifically, a machine is not allowed to boot if the number of TA_MAXACCESSERS for that machine + the number of TA_MAXACCESSERS for the machine (or machines) already running in the application is greater than the number of TA_MAXSERVERS + user licenses for the application. Thus, the total number of TA_MAXACCESSERS for an application must be less than or equal to the number of TA_MAXSERVERS + user licenses for the application.

Note also that the user license checking scheme in Oracle Tuxedo release 7.1 or later considers only the following two factors when performing its checks: the number of user licenses for an application and the number of licenses currently in use for the application. When all user licenses are in use, no new clients are allowed to join the application.

TA_MAXCONV: $0 \le num \le 32.768$

Maximum number of simultaneous conversations in which clients and servers on this machine can be involved. If not specified, the default is the TA_MAXCONV value specified in the T_DOMAIN class. The maximum number of simultaneous conversations per server is 64.

TA MAXGTT: 0 <= num < 32,768

Maximum number of simultaneous global transactions in which this machine can be involved. If not specified, the default is the value specified in the T_DOMAIN class.

TA_MAXWSCLIENTS: $0 \le num \le 32,768$

Number of accesser entries on this machine to be reserved for Workstation clients (as opposed to native clients). If TA_MAXWSCLIENTS is not specified, the default is 0.

The number specified here takes a portion of the total accesser slots specified with TA_MAXACCESSERS, meaning that the accesser slots reserved for TA_MAXWSCLIENTS are unavailable for use by other clients and servers on this machine. It is an error to set this number greater than TA_MAXACCESSERS.

The TA_MAXWSCLIENTS attribute is only used when the Oracle Tuxedo system Workstation feature is used. The appropriate setting of this attribute helps to conserve interprocess communication (IPC) resources since Workstation client access to the system is multiplexed through an Oracle Tuxedo system-supplied surrogate, the workstation handler (WSH).

TA MAXACLCACHE: 10 <= num <= 32,000

Number of entries in the cache used for ACL entries when TA_SECURITY is set to ACL or MANDATORY_ACL. The appropriate setting of this attribute helps to conserve on shared memory resources and yet reduce the number of disk access to do ACL checking.

TA_TLOGDEVICE: string[0..256] (up to 64 bytes for Oracle Tuxedo 8.0 or earlier)

The device (raw slice) or UNIX system file containing the Oracle Tuxedo filesystem that holds the DTP transaction log for this machine. The DTP transaction log is stored as an Oracle Tuxedo system VTOC table on the device. This device or file may be the same as that specified for the TA_TUXCONFIG attribute for this machine.

TA_TLOGNAME: string[0..30]

The name of the DTP transaction log for this machine. If more than one DTP transaction log exists on the same TA_TLOGDEVICE, they must have unique names. TA_TLOGNAME must be different from the name of any other table on the TA_TLOGDEVICE where the DTP transaction log table is created.

TA_TLOGSIZE: 1 <= num < 2,049

The numeric size, in pages, of the DTP transaction log for this machine. The TA_TLOGSIZE attribute value is subject to limits based on available space in the Oracle Tuxedo filesystem identified by the TA_TLOGDEVICE attribute.

TA_BRIDGE: string[0..78]

Device name to be used by the Bridge process for this logical machine to access the network. This value is required for participation in a networked application via a TLI-based Oracle Tuxedo system binary. This attribute is not needed for sockets-based Oracle Tuxedo system binaries.

TA_BRTHREADS: "{Y | N}"

The Bridge process for this logical machine is configured for multithreaded execution ("Y") or single-threaded execution ("N"). The default is "N". This attribute applies only to applications running Oracle Tuxedo 8.1 or later software.

Setting TA_BRTHREADS to "Y" makes sense only if a machine has multiple CPUs. However, having multiple CPUs is not a prerequisite for setting TA_BRTHREADS to "Y".

Configurations with TA_BRTHREADS set to "Y" on the local machine and TA_BRTHREADS set (or defaulted) to "N" on the remote machine are allowed, but the throughput between the machines will not be greater than that for the single-threaded Bridge process.

A Bridge process configured for single-threaded or multithreaded execution can interoperate with a Bridge process running in an earlier release of Oracle Tuxedo or WebLogic Enterprise: Oracle Tuxedo release 8.0 or earlier, WebLogic Enterprise release 5.1 or earlier. In general, a threaded Bridge can interoperate with an unthreaded Bridge because there are no external functional or behavioral changes due to the threading.

Note: If BRTHREADS=Y and the Bridge environment contains TMNOTHREADS=Y, the Bridge starts up in threaded mode and logs a warning message to the effect that the Bridge is ignoring the TMNOTHREADS setting. The TMNOTHREADS environment variable was added to the Oracle Tuxedo product in release 8.0.

TA_NADDR: string[0..256] (up to 78 bytes for Oracle Tuxedo 8.0 or earlier)

Specifies the complete network address to be used by the Bridge process placed on the logical machine as its listening address. The listening address for a Bridge is the means by which it is contacted by other Bridge processes participating in the application. This attribute must be set if the logical machine is to participate in a networked application, that is, if the LAN option is set in the T_DOMAIN:TA_OPTIONS attribute value.

If string has the form "0xhex-digits" or "\\xhex-digits", it must contain an even number of valid hex digits. These forms are translated internally into a character array containing the hexadecimal representations of the string specified. Table 55 lists the IPv4 and IPv6 address formats.

IPv4	IPv6
//IP:port	//[IPv6 address]:port
//hostname:port_number	//hostname:port_number
//#.#.#.#:port_number	Hex format is not supported

TA_NLSADDR: string[0..256] (up to 78 bytes for Oracle Tuxedo 8.0 or earlier)

Network address used by the tlisten(1) process servicing the network on the node identified by this logical machine. This network address is of the same format as that specified for the TA_NADDR attribute above.

This attribute must be set if the logical machine is to participate in a networked application, that is, if the LAN option is set in the T_DOMAIN:TA_OPTIONS attribute value.

TA_FADDR: string[0..256] (up to 78 bytes for Oracle Tuxedo 8.0 or earlier)

Specifies the complete network address to which local processes such as tmboot, tmloadcf, and Bridge can bind before making an outbound connection. This address must be a TCP/IP address. This attribute, along with the TA_FRANGE attribute, determines the range of TCP/IP ports to which a process attempts to bind before making an outbound connection. If this attribute is set to the NULL or empty string, the operating system randomly chooses a local port with which to bind.

If string has the form "0xhex-digits", it must contain an even number of valid hex digits. These forms are translated internally into a character array containing the hexadecimal representations of the string specified.

For TCP/IP addresses, one of the following formats is used:

- "//hostname:port"
- "//#.#.#:port"

TA_FRANGE: 1<= num <= 65,535

Specifies the range of TCP/IP ports to which local processes attempt to bind before making an outbound connection. The TA_FADDR attribute specifies the base address of the range.

Threshold message size at which compression will occur for remote traffic and optionally local traffic. remote and local may be either non-negative numeric values or the string MAXLONG, which is dynamically translated to the maximum long setting for the machine. Setting only the remote value will default local to MAXLONG.

Limitation: This attribute value is not part of the T_MACHINE object for active sites running Oracle Tuxedo system release 4.2.2 or earlier. However, site release identification is not determined until run time, so this attribute may be set and accessed for any inactive object. When an Oracle Tuxedo release 4.2.2 or earlier site is activated, the configured value is not used.

TA_TMNETLOAD: $0 \le num \le 32,768$

Service load added to any remote service evaluated during load balancing on this machine.

Limitation: This attribute value is not part of the T_MACHINE object for active sites running Oracle Tuxedo release 4.2.2 or earlier. However, site release identification is not determined until run time, so this attribute may be set and accessed for any inactive object.

When an Oracle Tuxedo release 4.2.2 or earlier site is activated, the configured value is not used.

TA SPINCOUNT: $0 \le num$

Spincount used on this machine for pre-ticket user level semaphore access. Defaults are built into the Oracle Tuxedo system binaries on each machine. These defaults may be overridden at run time for tuning purposes using this attribute. The spincount may be reset to the default built-in value for the site by resetting this attribute value to 0. There is also a TMSPINCOUNT environment variable, which the system uses if the value is not set here or in the UBBCONFIG file.

Limitation: This attribute value is not part of the T_MACHINE object for active sites running Oracle Tuxedo release 4.2.2 or earlier. However, site release identification is not determined until run time, so this attribute may be set and accessed for any inactive object. When an Oracle Tuxedo release 4.2.2 or earlier site is activated, the configured value is not used.

TA_ROLE: "{MASTER | BACKUP | OTHER}"

The role of this machine in the application. "MASTER" indicates that this machine is the master machine, "BACKUP" indicates that it is the backup master machine, and "OTHER" indicates that the machine is neither the master nor backup master machine.

TA_MINOR: 1 <= num

The Oracle Tuxedo system minor protocol release number for this machine.

TA_RELEASE: 1 <= num

The Oracle Tuxedo system major protocol release number for this machine. This may be different from the TA SWRELEASE for the same machine.

```
TA_MINENCRYPTBITS: "{0 | 40 | 56 | 128}"
```

Specifies the minimum level of encryption required when establishing a network link to this machine. 0 means no encryption, while 40, 56, and 128 specify the encryption key length (in bits). If this minimum level of encryption cannot be met, link establishment will fail. The default is 0.

Note: The link-level encryption value of 40 bits is provided for backward compatibility.

Limitation: Modifications to this attribute will not effect established network links.

```
TA_MAXENCRYPTBITS: "{0 | 40 | 56 | 128}"
```

Specifies the maximum level of encryption that can be negotiated when establishing a network link. 0 means no encryption, while 40, 56, and 128 specify the encryption length (in bits). The default is 128.

Note: The link-level encryption value of 40 bits is provided for backward compatibility.

Limitation: Modifications to this attribute will not effect established network links.

TA MAXPENDINGBYTES: 100000 <= num <= MAXLONG

Specifies a limit for the amount of space that can be allocated for messages waiting to be transmitted by the Bridge process.

TA SICACHEENTRIESMAX: "0"-"32767"

The number of service and interface cache entries kept on this machine. If not specified, the value will be set to "500". A value of "0" implies that service caching is not used on this machine.

TA_SEC_PRINCIPAL_NAME: string[0..511]

Security principal name identification string to be used for authentication purposes by an application running Oracle Tuxedo 7.1 or later software. This attribute may contain a maximum of 511 characters (excluding the terminating NULL character). The principal name specified for this attribute becomes the identity of one or more system processes running on this machine.

TA_SEC_PRINCIPAL_NAME can be specified at any of the following four levels in the configuration hierarchy: T_DOMAIN class, T_MACHINE class, T_GROUP class, and T_SERVER class. A principal name at a particular configuration level can be overridden at a lower level. If TA_SEC_PRINCIPAL_NAME is not specified at any of these levels, the principal name for the application defaults to the TA_DOMAINID string for this domain.

Note that TA_SEC_PRINCIPAL_NAME is one of a trio of attributes, the other two being TA_SEC_PRINCIPAL_LOCATION and TA_SEC_PRINCIPAL_PASSVAR. The latter two attributes pertain to opening decryption keys during application booting for the system processes running in an Oracle Tuxedo 7.1 or later application. When only TA_SEC_PRINCIPAL_NAME is specified at a particular level, the system sets each of the other two attributes to a NULL (zero length) string.

TA_SEC_PRINCIPAL_LOCATION: string[0..1023]

Location of the file or device where the decryption (private) key for the principal specified in TA_SEC_PRINCIPAL_NAME resides. This attribute may contain a maximum of 1023 characters (excluding the terminating NULL character).

TA_SEC_PRINCIPAL_LOCATION can be specified at any of the following four levels in the configuration hierarchy: T_DOMAIN class, T_MACHINE class, T_GROUP class, and T_SERVER class. When specified at any of these levels, this attribute must be paired with the TA_SEC_PRINCIPAL_NAME attribute; otherwise, its value is ignored.

(TA_SEC_PRINCIPAL_PASSVAR is optional; if not specified, the system sets it to a NULL—zero length—string.)

TA_SEC_PRINCIPAL_PASSVAR: string[0..31]

Variable in which the password for the principal specified in TA_SEC_PRINCIPAL_NAME is stored. This attribute may contain a maximum of 31 characters (excluding the terminating NULL character).

TA_SEC_PRINCIPAL_PASSVAR can be specified at any of the following four levels in the configuration hierarchy: T_DOMAIN class, T_MACHINE class, T_GROUP class, and T_SERVER class. When specified at any of these levels, this attribute must be paired with the TA_SEC_PRINCIPAL_NAME attribute; otherwise, its value is ignored. (TA_SEC_PRINCIPAL_LOCATION is optional; if not specified, the system sets it to a NULL—zero length—string.)

During initialization, the administrator must provide the password for each of the decryption keys configured with TA_SEC_PRINCIPAL_PASSVAR. The system automatically encrypts the password entered by the administrator and assigns each encrypted password to the associated password variable.

TA_SIGNATURE_REQUIRED: "{Y | N}"

If set to "Y", every process running on this machine requires a digital signature on its input message buffer. If not specified, the default is "N". This attribute applies only to applications running Oracle Tuxedo 7.1 or later software.

TA_SIGNATURE_REQUIRED can be specified at any of the following four levels in the configuration hierarchy: T_DOMAIN class, T_MACHINE class, T_GROUP class, and T_SERVICE class. Setting SIGNATURE_REQUIRED to Y at a particular level means that signatures are required for all processes running at that level or below.

TA_ENCRYPTION_REQUIRED: " $\{Y \mid N\}$ "

If set to "Y", every process running on this machine requires an encrypted input message buffer. If not specified, the default is "N". This attribute applies only to applications running Oracle Tuxedo 7.1 or later software.

TA_ENCRYPTION_REQUIRED can be specified at any of the following four levels in the configuration hierarchy: T_DOMAIN class, T_MACHINE class, T_GROUP class, and T_SERVICE class. Setting TA_ENCRYPTION_REQUIRED to "Y" at a particular level means that encryption is required for all processes running at that level or below.

TA CURACCESSERS: 0 <= num < 32,768

Number of clients and servers currently accessing the application either directly on this machine or through a workstation handler on this machine.

TA_CURCLIENTS: $0 \le num \le 32,768$

Number of clients, both native and Workstation, currently logged in to this machine.

TA CURCONV: $0 \le num \le 32,768$

Number of active conversations with participants on this machine.

TA_CURGTT: 0 <= num < 32,768

Number of in use transaction table entries on this machine.

TA_CURRLOAD: 0 <= num

Current service load enqueued on this machine. Limitation: If the T_DOMAIN:TA_LDBAL attribute is "N" or the T_DOMAIN:TA_MODEL attribute is "MP", an FML32 NULL value is returned (0).

TA_CURWSCLIENTS: 0 <= num < 32,768

Number of Workstation clients currently logged in to this machine.

TA_HWACCESSERS: $0 \le num \le 32,768$

High water number of clients and servers accessing the application either directly on this machine or through a workstation handler on this machine.

TA HWCLIENTS: $0 \le num \le 32.768$

High water number of clients, both native and Workstation, logged in to this machine.

TA_HWCONV: $0 \le num \le 32,768$

High water number of active conversations with participants on this machine.

TA HWGTT: $0 \le num \le 32.768$

High water number of in use transaction table entries on this machine.

TA_HWWSCLIENTS: $0 \le num \le 32,768$

High water number of Workstation clients currently logged in to this machine.

TA_NUMCONV: $0 \le num$

Number of tpconnect() operations performed from this machine.

TA_NUMDEQUEUE: 0 <= num

Number of tpdequeue() operations performed from this machine.

TA_NUMENQUEUE: 0 <= num

Number of tpengueue () operations performed from this machine.

TA NUMPOST: $0 \le num$

Number of tppost() operations performed from this machine.

TA_NUMREQ: $0 \le num$

Number of tpacall() or tpcall() operations performed from this machine.

TA_NUMSUBSCRIBE: 0 <= num

Number of tpsubscribe() operations performed from this machine.

TA NUMTRAN: $0 \le num$

Number of transactions initiated (tpbegin()) from this machine.

TA_NUMTRANABT: $0 \le num$

Number of transactions aborted (tpabort ()) from this machine.

TA NUMTRANCMT: $0 \le num$

Number of transactions committed (tpcommit()) from this machine.

TA_PAGESIZE: 1 <= num

Disk pagesize used on this machine.

TA_SWRELEASE: string[0..78]

Software release for binary on that machine or a 0-length string if binary is not an Oracle Tuxedo system master binary.

TA HWACLCACHE: 0 <= num

High water number of entries used in the ACL cache.

TA_ACLCACHEHITS: 0 <= num

Number of accesses to the ACL cache that resulted in a "hit" (that is, the entry was already in the cache).

TA ACLCACHEACCESS: 0 <= num

Number of accesses to the ACL cache.

TA ACLFAIL: 0 <= num

Number of accesses to the ACL cache that resulted in a access control violation.

TA_WKCOMPLETED: $0 \le num$

Total service load dequeued and processed successfully by servers running on this machine. Note that for long running applications this attribute may wraparound, that is, exceed the maximum value for a long, and start back at 0 again.

TA_WKINITIATED: $0 \le num$

Total service load enqueued by clients/servers running on this machine. Note that for long running applications this attribute may wraparound, that is, exceed the maximum value for a long, and start back at 0 again.

Limitations

SHM mode (see T_DOMAIN:TA_MODEL attribute) applications can have only one T_MACHINE object. MP mode (see T_DOMAIN:TA_MODEL attribute) applications with the LAN option set (see T_DOMAIN:TA_OPTIONS attribute) may have up to the maximum number of configurable T_MACHINE objects as defined by the T_DOMAIN:TA_MAXMACHINES attribute. Many attributes of this class are tunable only when the application is inactive on the site. Since the master machine must at least be active in a minimally active application, the use of the ATMI interface routines to administer the application is not possible with respect to the master machine object. The function tpadmcall() is being provided as a means configuring an unbooted application and may be used to set these attributes for the master machine.

T MSG Class Definition

Overview

The T_MSG class represents run-time attributes of the Oracle Tuxedo system managed UNIX system message queues.

Attribute Table

Table 56 TM MIB(5): T MSG Class Definition Attribute Table

Attribute ¹	Туре	Permissions	Values	Default
TA_LMID(k)	string	RRR	LMID	N/A
TA_MSGID(k)	long	RRR	1 <= num	N/A
TA_STATE(k)	string	RRR	GET: "ACT"	N/A
			SET: N/A	N/A
TA_CURTIME	long	RRR	$1 \le num$	N/A
TA_MSG_CBYTES	long	RRR	$1 \le num$	N/A
TA_MSG_CTIME	long	RRR	1 <= num	N/A
TA_MSG_LRPID	long	RRR	1 <= num	N/A
TA_MSG_LSPID	long	RRR	1 <= num	N/A
TA_MSG_QBYTES	long	RRR	1 <= num	N/A

Table 56 TM_MIB(5): T_MSG Class Definition Attribute Table

Attribute ¹	Туре	Permissions	Values	Default
TA_MSG_QNUM	long	RRR	$1 \le num$	N/A
TA_MSG_RTIME	long	RRR	1 <= num	N/A
TA_MSG_STIME	long	RRR	1 <= num	N/A
(k)—GET key field				

¹All attributes in the T MSG class are local attributes.

Attribute Semantics

TA LMID: LMID

Logical machine identifier.

TA_MSGID: 1 <= num

UNIX system message queue identifier. Limitation: This is a UNIX system-specific attribute that may not be returned if the platform on which the application is being run is not UNIX-based.

TA_STATE:

GET: "{ACTive}"

A GET operation will retrieve run-time information for the selected T_MSG object(s). The following state indicates the meaning of a TA_STATE returned in response to a GET request.

ACTive T_MSG object active. This corresponds exactly to the related T_MACHINE object being active.

SET:

SET operations are not permitted on this class.

TA CURTIME: 1 <= num

Current time, in seconds, since 00:00:00 UTC, January 1, 1970, as returned by the time(2) system call on T_MSG:TA_LMID. This attribute can be used to compute elapsed time from the T_MSG:TA_?TIME attribute values.

TA_MSG_CBYTES: 1 <= num

Current number of bytes on the queue.

TA_MSG_CTIME: 1 <= num

Time of the last msgctl(2) operation that changed a member of the msqid_ds structure associated with the queue.

TA MSG LRPID: 1 <= num

Process identifier of the last process that read from the queue.

TA_MSG_LSPID: 1 <= num

Process identifier of the last process that wrote to the queue.

TA_MSG_QBYTES: 1 <= num

Maximum number of bytes allowed on the queue.

TA_MSG_ONUM: 1 <= num

Number of messages currently on the queue.

TA_MSG_RTIME: 1 <= num

Time since the last read from the queue.

TA MSG STIME: 1 <= num

Time since the last write to the queue.

Limitations

This class is UNIX system-specific and may not be supported in non-UNIX implementations of Oracle Tuxedo system.

T NETGROUP Class Definition

Overview

The T_NETGROUP class represents application attributes of network groups. Network groups are groups of LMIDs which can communicate over the TA_NADDR network addresses defined in the T_NETMAP class.

Attribute Table

Table 57 TM MIB(5): T NETGROUP Class Definition Attribute Table

Attribute	Туре	Permissions	Values	Default
TA_NETGROUP(r)(*)	string	rU	string[130]	"DEFAULTNET"
TA_NETGRPNO(r)(*)	long	rU	$1 \le num \le 8192$	N/A
TA_STATE(k)	string	rw-rr	GET: "VAL" SET: "{NEW INV}"	N/A N/A
TA_NETPRIO(*)	long	rwyrw	$1 \le num \le 8,192$	100

⁽k)-GET key field

Attribute Semantics

TA_NETGROUP: string[1..30]

Logical name of the network group. A group name is a string of printable characters and cannot contain a point sign, comma, colon, or newline.

TA_NETGRPNO: 1 <= num <= 8192

Group identifier associated with network group.

TA STATE:

A GET operation will retrieve configuration information for the selected T_NETGROUP object(s). The following states indicate the meaning of a TA_STATE returned in response to a GET request.

VALid T_NETGROUP object is defined and inactive. Note that this is the only valid state for this class. NETGROUPs are never ACTive.

```
SET: "{NEW | INValid}"
```

a SET operation will update configuration information for the selected T_NETGROUP object. The following states indicate the meaning of a TA_STATE set in a SET request. States not listed may not be set.

⁽r)—required field for object creation (SET TA_STATE NEW)

^{(*)—}GET/SET key, one or more required for SET operations

NEW	Create T_NETGROUP object for application. State change allowed only when in the INValid state. Successful return leaves the object in the VALid state.
unset	Modify an existing $\texttt{T}_{\texttt{NETGROUP}}$ object. Only allowed in the VALid state. Successful return leaves the object state unchanged.
INValid	Delete T_NETGROUP object from application. State change allowed only when in the VALid state and only if there are no objects in the T_NETMAP class which have this network group object as a key. Successful return leaves the object in the INValid state.

TA_NETPRIO: 1 <= num < 8,192

The priority band for this network group. All network groups of equivalent band priority will be used in parallel. If all network circuits of a certain priority are torn down by the administrator or by network conditions, the next lower priority circuit is used. Retries of the higher priority are attempted.

Note: In Oracle Tuxedo release 6.4, parallel data circuits are prioritized by network group number (NETGRPNO) within priority group number. In future releases, a different algorithm may be used to prioritize parallel data circuits.

Limitations

None.

T NETMAP Class Definition

Overview

The T_NETMAP class associates TA_LMIDs from the T_MACHINE class in the TM_MIB to a TA_NETGROUP object from the T_NETGROUP class. In other words, this class contains assignments of logical machines to network groups. A TA_LMID may be included in many TA_NETGROUP groups. When one LMID connects to another LMID, the Bridge process determines the subset of network groups to which the two LMIDs belong. When the pair of LMIDs are in several common groups, they are sorted in descending TA_NETPRIO order (TA_NETGRPNO is the secondary sort key). The Network groups with the same TA_NETPRIO will flow network data in parallel. Should a networking error prevent data from flowing through all the highest priority group(s), only then

the next lower priority network group(s) are used for network traffic (*failover*). All network groups with a higher priority than the ones flowing data are retried periodically. Once a network connection is established with a higher TA_NETPRIO value, no further data is scheduled for the lower priority one. Once the lower priority connection is drained, it is disconnected in an orderly fashion (*failback*).

Attribute Table

Table 58 TM_MIB(5): T_NETMAP Class Definition Attribute Table

g ru g ru g RW g rw-rr	LMID GET: "VAL" SET: "{NEW INV}	N/A N/A N/A N/A
g RW	GET: "VAL" SET: "{NEW INV}	N/A
	SET: "{NEW INV}	
g rw-rr-		} " N/A
g rw-rr-	string[1 256] 1	
	5011119[1250]	w //
g rw-rr-	string[0256] ¹	w #
rw-rr-	1 <= num <= 65,53	5 1
g rwxrwx	"{0 40 56 128	s}" ² "0"
g rwxrwx	"{0 40 56 128	3}" 2 "128"
	g rwxrwx	g rwxrwx "{0 40 56 128

¹ Maximum string length for this attribute is 78 bytes for Oracle Tuxedo 8.0 or earlier.

Attribute Semantics

TA_NETGROUP: string[1..30]

This is the name of the associated network group found in the T_NETGROUP class.

TA_LMID: LMID

The logical machine name for the T_MACHINE class (in TM_MIB) for this network mapping.

² Link-level encryption value of 40 bits is provided for backward compatibility.

TA_STATE:

GET: "{VALid}"

A GET operation will retrieve run-time information for the selected T_NETMAP object(s). The following states indicate the meaning of a TA_STATE returned in response to a GET request.

VALID T_NETMAP object is defined. Note that this is the only valid state for this class. Network mappings are never ACTive.

SET: "{NEW | INValid}"

A SET operation will update configuration information for the selected T_NETMAP object. The following states indicate the meaning of a TA_STATE set in a SET request. States not listed cannot be set.

NEW	Create T_NETMAP object for application. State change allowed only when in the INValid state. Successful return leaves the object in the VALid state.
unset	Modify an existing ${\tt T_NETMAP}$ object. Successful return leaves the object state unchanged.
INValid	Deletes the given network mapping. If any network links were active as a result of the mapping, they will be disconnected. This disconnection may cause a state change in T_BRIDGE objects (in TM_MIB) associated with the network links.

TA_NADDR: string[1..256] (up to 78 bytes for Oracle Tuxedo 8.0 or earlier)

Specifies the complete network address to be used by the Bridge process placed in the logical machines as its listening address. The listening address for a Bridge is the means by which one Bridge process is contacted by others that are participating in the application, that is, if the LAN option is set in the T_DOMAIN: TA_OPTIONS attribute value.

If string has the form "0xhex-digits", it must contain an even number of valid hex digits. These forms are translated internally into a character array containing the hexadecimal representations of the string specified.

For TCP/IP addresses one of the following formats is used as shown in Table 59.

Table 59 Ipv4 and IPv6 Address Formats

IPv4	IPv6
//IP:port	//[IPv6 address]:port
//hostname:port_number	//hostname:port_number
//#.#.#.#:port_number	Hex format is not supported

TA_FADDR: string[0..256] (up to 78 bytes for Oracle Tuxedo 8.0 or earlier)

Specifies the complete network address to which local processes such as tmboot, tmloadcf, and Bridge and can bind before making an outbound connection. This address must be a TCP/IP address. This attribute, along with the TA_FRANGE attribute, determines the range of TCP/IP ports to which a process attempts to bind before making an outbound connection. If this attribute is set to the NULL or empty string, the operating system randomly chooses a local port with which to bind.

If string has the form "0xhex-digits", it must contain an even number of valid hex digits. These forms are translated internally into a character array containing the hexadecimal representations of the string specified.

For TCP/IP addresses, one of the following formats is used as shown in Table 60.

Table 60 Ipv4 and IPv6 Address Formats

IPv4	IPv6
//IP:port	//[IPv6 address]:port
//hostname:port_number	//hostname:port_number
//#.#.#.#:port_number	Hex format is not supported

TA_FRANGE: 1<= num <= 65,535

Specifies the range of TCP/IP ports to which local processes attempt to bind before making an outbound connection. The TA_FADDR attribute specifies the base address of the range.

TA_MINENCRYPTBITS: "{0 | 40 | 56 | 128}"

Specifies the minimum level of encryption required when a network link is being established. 0 means no encryption, while 40, 56, and 128 specify the encryption key length (in bits). If this minimum level of encryption cannot be met, link establishment fails. The default is 0.

Note: The link-level encryption value of 40 bits is provided for backward compatibility.

Limitation: Modifications to this attribute will not effect established network links.

TA_MAXENCRYPTBITS: "{0 | 40 | 56 | 128}"

Specifies the maximum level of encryption allowed when a link is being established. 0 means no encryption, while 40, 56, and 128 specify the encryption length (in bits). The default is 128.

Note: The link-level encryption value of 40 bits is provided for backward compatibility.

Limitation: Modifications to this attribute will not effect established network links.

When 128-bit encryption is licensed, TA_MAXENCRYPTBITS defaults to 128. When 56-bit encryption is licensed, the default is 56. When no encryption is licensed, the default is 0 bits. Note that when Bridge processes connect, they negotiate to the highest common TA_MAXENCRYPTBITS.

Limitations

None.

T_QUEUE Class Definition

Overview

The T_QUEUE class represents run-time attributes of queues in an application. These attribute values identify and characterize allocated Oracle Tuxedo system request queues associated with servers in a running application. They also track statistics related to application workloads associated with each queue object.

Note that when a GET operation with the MIB_LOCAL flag is performed in a multi-machine application, multiple objects will be returned for each active queue—one object for each logical machine where local attribute values are collected.

Attribute Table

Table 61 TM_MIB(5): T_QUEUE Class Definition Attribute Table

Attribute	Туре	Permissions	Values	Default
TA_RQADDR(*)	string	RRR	string[130]	N/A
TA_SERVERNAME(k)	string	RRR	string[178]	N/A
TA_STATE(k)	string	RRR	GET: "{ACT MIG SUS PAR}" SET: N/A	N/A N/A
TA_GRACE	long	RRR	$0 \le num$	N/A
TA_MAXGEN	long	RRR	1 <= num < 256	N/A
TA_RCMD	string	RRR	string[0256] ¹	N/A
TA_RESTART	string	RRR	"{Y N}"	N/A
TA_CONV	string	RRR	"{Y N}"	N/A
TA_LMID(k)	string	RRR	LMID	N/A
TA_RQID	long	RRR	1 <= num	N/A
TA_SERVERCNT	long	RRR	$1 \le num \le 8,192$	N/A
T_QUEUE Class:LOCAL	Attributes			
TA_TOTNQUEUED	long	R-XR-XR	$0 \le num$	N/A
TA_TOTWKQUEUED	long	R-XR-XR	$0 \le num$	N/A
TA_SOURCE(k)	string	RRR	LMID	N/A
TA_NQUEUED	long	RRR	$0 \le num$	N/A
TA_WKQUEUED	long	RRR	0 <= num	N/A

 $^{^{1}}$ Maximum string length for this attribute is 78 bytes for Oracle Tuxedo 8.0 or earlier.

Attribute Semantics

TA_RQADDR: string[1..30]

Symbolic address of the request queue. Servers with the same <code>T_SERVER:TA_RQADDR</code> attribute value are grouped into a Multiple Server Single Queue (MSSQ) set. Attribute values returned with a <code>T_QUEUE</code> object apply to all active servers associated with this symbolic queue address.

TA_SERVERNAME: string[1..78]

Full pathname of the server executable file. The server identified by TA_SERVERNAME is running on the machine identified by the T_QUEUE:TA_LMID attribute. When specified as a key field on a GET operation, this attribute may specify a relative pathname; all appropriate full pathnames will be matched.

TA_STATE:

GET: "{ACTive | MIGrating | SUSpended | PARtitioned}"

A GET operation will retrieve run-time information for the selected $\texttt{T_QUEUE}$ object(s). The $\texttt{T_QUEUE}$ class does not address configuration information directly. Configuration related attributes discussed here must be set as part of the related $\texttt{T_SERVER}$ objects. The following states indicate the meaning of a $\texttt{TA_STATE}$ returned in response to a GET request.

ACTive	At least one server associated with this $\ensuremath{\mathtt{T}}$ _QUEUE object is active.
MIGrating	The server(s) associated with this T_QUEUE object is currently in the MIGrating state. See the T_SERVER class for more details on this state. This state is ACTive equivalent for the purpose of determining permissions.
SUSpended	The server(s) associated with this T_QUEUE object is currently in the SUSpended state. See the T_SERVER class for more details on this state. This state is ACTive equivalent for the purpose of determining permissions.
PARtitioned	The server(s) associated with this T_QUEUE object is currently in the PARtitioned state. See the T_SERVER class for more details on this state. This state is ACTive equivalent for the purpose of determining permissions.

SET:

A SET operation will update run-time information for the selected \texttt{T}_QUEUE object. State changes are not allowed when updating \texttt{T}_QUEUE object information. Modification of an existing \texttt{T}_QUEUE object is allowed only when the object is in the ACTive state.

TA GRACE: 0 <= num

The period of time, in seconds, over which the <code>T_QUEUE:TA_MAXGEN</code> limit applies. This attribute is meaningful only for restartable servers, that is, if the <code>T_QUEUE:TA_RESTART</code> attribute is set to "Y". A value of 0 for this attribute indicates that a server should always be restarted

TA MAXGEN: 1 <= num < 256

Number of generations allowed for restartable servers (T_QUEUE:TA_RESTART == "Y") associated with this queue over the specified grace period (T_QUEUE:TA_GRACE). The initial activation of each server counts as one generation and each restart also counts as one.

TA_RCMD: string[0..256] (up to 78 bytes for Oracle Tuxedo 8.0 or earlier)

Application specified command to be executed in parallel with the system restart of application servers associated with this queue.

TA_RESTART: "{Y | N}"

Servers associated with this queue are restartable ("Y") or non-restartable ("N").

TA_CONV: "{Y | N}"

Servers associated with this queue are conversational-based ("Y'') or request/response-based ("N'').

TA_LMID: LMID

Logical machine on which servers associated with this queue are active.

TA_RQID: 1 <= num

UNIX system message queue identifier.

Limitation: This is a UNIX system specific attribute that may not be returned if the platform on which the application is being run is not UNIX-based.

TA_SERVERCNT: 1 <= num < 8,192

Number of active servers associated with this queue.

TA_TOTNQUEUED: $0 \le num$

The sum of the queue lengths of this queue while it has been active. This sum includes requests enqueued to and processed by servers that are no longer active on the queue. Each

time a new request is assigned to the queue, the sum is incremented by the length of the queue immediately before the new request is enqueued.

Limitation: If the T_DOMAIN:TA_LDBAL attribute is "N" or the T_DOMAIN:TA_MODEL attribute is "MP", TA_TOTNQUEUED is not returned. In the same configuration, updates to this attribute are ignored. Consequently, when this attribute is returned TA_LMID and TA_SOURCE have the same value.

TA_TOTWKQUEUED: $0 \le num$

The sum of the workloads enqueued to this queue while it has been active. This sum includes requests enqueued to and processed by servers that are no longer active on the queue. Each time a new request is assigned to the queue, the sum is incremented by the workload on the queue immediately before the new request is enqueued.

Limitation: If the T_DOMAIN:TA_LDBAL attribute is "N" or the T_DOMAIN:TA_MODEL attribute is "MP", TA_TOTWKQUEUED is not returned. In the same configuration, updates to this attribute are ignored. Consequently, when this attribute is returned TA_LMID and TA_SOURCE have the same value.

TA_SOURCE: LMID

Logical machine from which local attribute values are retrieved.

TA_NQUEUED: $0 \le num$

Number of requests currently enqueued to this queue from the TA_SOURCE logical machine. This value is incremented at enqueue time and decremented when the server dequeues the request.

Limitation: If the T_DOMAIN:TA_LDBAL attribute is "N" or the T_DOMAIN:TA_MODEL attribute is "MP", TA_NQUEUED is not returned. Consequently, when this attribute is returned TA_LMID and TA_SOURCE have the same value.

TA WKOUEUED: $0 \le num$

Workload currently enqueued to this queue from the TA_SOURCE logical machine. If the T_DOMAIN:TA_MODEL attribute is set to SHM and the T_DOMAIN:TA_LDBAL attribute is set to "Y", the TA_WKQUEUED attribute reflects the application-wide workload enqueued to this queue. However, if TA_MODEL is set to MP and TA_LDBAL is set to "Y", this attribute reflects the workload enqueued to this queue from the TA_SOURCE logical machine during a recent timespan. This attribute is used for load balancing purposes. So as to not discriminate against newly started servers, this attribute value is zeroed out on each machine periodically by the BBL.

Limitations

None.

T_ROUTING Class Definition

Overview

The T_ROUTING class represents configuration attributes of routing specifications for an application. These attribute values identify and characterize application data-dependent routing criteria with respect to field names, buffer types, and routing definitions.

Attribute Table

Table 62 TM_MIB(5): T_ROUTING Class Definition Attribute Table

Attribute	Туре	Permissions	Values	Default
TA_ROUTINGNAME(r)(*)	string	ru-rr	string[115]	N/A
TA_ROUTINGTYPE(r)	string	ru-rr	SERVICE or FACTORY	"SERVICE"
TA_BUFTYPE(r)(*)	string	ru-rr	string[1256]	N/A ¹
TA_FIELD(r)(k)(*)	string	ru-rr	string[130], string[1254] if TA_TYPE=SERVICE	N/A ¹
TA_FIELDTYPE	string	ru-rr	[char short long float double string]	"string"
TA_FIELDTYPE(r) (factory-based routing only)	string	rw-rr	string[130]	N/A
TA_RANGES(r)	carray	rw-rr	carray[12048]	N/A
TA_TYPE	string	ru-rr	string[115]	"SERVICE"
TA_STATE(k)	string	rw-rr	GET: "VAL" SET: "{NEW INV}"	N/A N/A

⁽r)—required field for object creation (SET TA_STATE NEW)

^{(*)—}GET/SET key, one or more required for SET operations

¹TA_BUFTYPE applies only to ATMI data-dependent routing criteria. TA_FIELDTYPE applies only to CORBA factory-based routing criteria. The specified u (uniqueness) permission applies

only in the relevant case. That is: the combination of TA_ROUTINGNAME, TA_TYPE and TA_BUFTYPE must be unique for TA_TYPE=SERVICE, and TA_ROUTINGNAME, TA_TYPE and TA_FIELD must be unique for TA_TYPE=FACTORY.

The TA_TYPE attribute determines the permissible attributes for the TA_ROUTING object. TYPE=SERVICE corresponds to ATMI data-dependent routing criteria. TYPE=FACTORY corresponds to CORBA factory-based routing. The default is SERVICE. SET operations are assumed to be for data-dependent routing if no TA_TYPE is specified. Specification of TA_FIELDTYPE is invalid for data-dependent routing. Specification of TA_BUFTYPE is invalid for factory-based routing.

Attribute Semantics

TA_ROUTINGNAME: string[1..15]
Routing criteria name.

TA_ROUTINGTYPE: type

Specifies the routing type. The default is TYPE=SERVICE to ensure that existing UBBCONFIG files used in ATMI environments continue to work properly. Use TYPE=FACTORY if you are implementing factory-based routing for a CORBA interface.

TA_BUFTYPE: "type1[:subtype1[,subtype2...]][;type2[:subtype3[,...]]] ..."

List of types and subtypes of data buffers for which this routing entry is valid. A maximum of 32 type/subtype combinations are allowed. The types are restricted to the following:

FML, FML32, XML, VIEW, VIEW32, X_C_TYPE, and X_COMMON. No subtype can be specified for types FML, FML32, or XML; subtypes are required for types VIEW, VIEW32, X_C_TYPE, and X_COMMON ("*" is not allowed). Note that subtype names should not contain semicolon, colon, comma, or asterisk characters. Duplicate type/subtype pairs cannot be specified for the same routing criteria name; more than one routing entry can have the same criteria name as long as the type/subtype pairs are unique. If multiple buffer types are specified for a single routing entry, the data types of the routing field for each buffer type must be the same.

TA_FIELD: string[1..30]

The routing field name. When TA_TYPE=FACTORY, this is assumed to be a field that is specified in an NVList parameter to PortableServer::POA::create _reference_with_criteria for an interface that has this factory routing criteria associated with it. See section on factory-based routing for more details.

When TA_TYPE=SERVICE, the TA_FIELD field is assumed to be an FML or FML32 buffer, XML buffer, view field name (character length 254) that is identified in an FML field table (using the environment variables FLDTBLDIR and FIELDTBLS *or* FLDTBLDIR32 and FIELDTBLS32), or an FML view table (using the environment variables VIEWDIR and VIEWFILES *or* VIEWDIR32 and VIEWFILES32), respectively. This information is used to get the associated field value for data-dependent routing while sending a message.

For an XML buffer type, TA_FIELD contains either: a routing element type (or name) or a routing element attribute name.

The syntax of the TA_FIELD attribute for an XML buffer type is as follows:

```
"root_element[/child_element][/child_element][/. . .][/@attribute_name]"
```

The element is assumed to be an XML document or datagram element type. Indexing is not supported. Therefore, the Oracle Tuxedo system recognizes only the first occurrence of a given element type when processing an XML buffer for data-dependent routing. This information is used to get the associated element content for data-dependent routing while sending a message. The content must be a string encoded in UTF-8.

The attribute is assumed to be an XML document or datagram attribute of the defined element. This information is used to get the associated attribute value for data-dependent routing while sending a message. The value must be a string encoded in UTF-8.

The combination of element name and attribute name may contain up to 30 characters.

The type of the routing field can be specified by the TA_FIELDTYPE attribute.

```
TA_FIELDTYPE: "{char | short | long | float | double | string}"
```

The type of the routing field specified in the TA_FIELD attribute. The type can be char, short, long, float, double, or string; only one type is allowed. This attribute is used only for routing XML buffers. The default type of the routing field is string.

TA_FIELDTYPE (factory-based routing only)

Routing field type. This field is only valid if TA_TYPE=FACTORY. Valid types are: SHORT, LONG, FLOAT, DOUBLE, CHAR, STRING. Specification of this attribute is only valid for factory-based routing criteria.

```
TA_RANGES: carray[1..2048]
```

The ranges and associated server groups for the routing field. The format of <code>string</code> is a comma-separated, ordered list of range/group name pairs. A range/group name pair has the following format:

```
lower[-upper]:group
```

nust be less than or equal to upper. To embed a single quote in a character string value, it must be preceded by two backslashes (for example, 'O\\'Brien'). The value MIN can be used to indicate the minimum value for the data type of the associated field on the machine. The value MAX can be used to indicate the maximum value for the data type of the associated field on the machine. Thus, "MIN--5" is all numbers less than or equal to -5, and "6-MAX" is all numbers greater than or equal to 6.

The meta-character "*" (wildcard) in the position of a range indicates any values not covered by the other ranges previously seen in the entry; only one wildcard range is allowed per entry and it should be last (ranges following it will be ignored).

The routing field can be of any data type supported in FML. A numeric routing field must have numeric range values, and a string routing field must have string range values.

String range values for string, carray, and character field types must be placed inside a pair of single quotes and cannot be preceded by a sign. Short and long integer values are a string of digits, optionally preceded by a plus or minus sign. Floating point numbers are of the form accepted by the C compiler or atof(3): an optional sign, then a string of digits optionally containing a decimal point, then an optional e or E followed by an optional sign or space, followed by an integer.

The group name indicates the associated group to which the request is routed if the field matches the range. A group name of "*" indicates that the request can go to any group where a server offers the desired service.

Limitation: Attribute values greater than 256 bytes in length will disable interoperability with Oracle Tuxedo release 4.2.2 and earlier.

TA_STATE:

GET: "{VALid}"

A GET operation will retrieve configuration information for the selected T_ROUTING object(s). The following state indicates the meaning of a TA_STATE returned in response to a GET request. States not listed will not be returned.

VALid T_ROUTING object is defined. Note that this is the only valid state for this class. Routing criteria are never ACTive; rather, they are associated through the configuration with service names and are acted upon at run-time to provide data-dependent routing. This state is INActive equivalent for the purpose of permissions checking.

SET: "{NEW | INValid}"

A SET operation will update configuration information for the selected T_ROUTING object. The following states indicate the meaning of a TA_STATE set in a SET request. States not listed may not be set.

NEW	Create T_ROUTING object for application. State change allowed only when in the INValid state. Successful return leaves the object in the VALid state.
unset	Modify an existing T_ROUTING object. This combination is not allowed in the INValid state. Successful return leaves the object state unchanged.
INValid	Delete T_ROUTING object for application. State change allowed only when in the VALid state. Successful return leaves the object in the INValid state.

TA TYPE

Routing criteria type. Valid values are "FACTORY" or "SERVICE". "FACTORY" specifies that the routing criteria applies to factory-based routing for a CORBA interface. The specification of TYPE=FACTORY is mandatory for a factory-based routing criteria. "SERVICE" specifies that the routing criteria applies to data-dependent routing for an ATMI service. Default is "SERVICE". Specification of this attribute is optional for data-dependent routing criteria. Note that the type specified affects the validity and possible values for other fields defined for this MIB class. These are noted for each field. TA_TYPE is required for SET operations for factory-based routing criteria.

Limitations

None.

T SERVER Class Definition

Overview

The T_SERVER class represents configuration and run-time attributes of servers within an application. These attribute values identify and characterize configured servers as well as provide run-time tracking of statistics and resources associated with each server object. Information returned will always include fields that are common among all contexts of a server. In addition, for those servers that are not defined to the system as multicontexted (that is, those for which the value of TA_MAXDISPATCHTHREADS is 1), this class includes information about the server's context. For those servers that are defined to the system as multicontexted, placeholder values are reported for per-context attributes. Per-context attributes can always be found as part of the T_SERVERCTXT class. The T_SERVERCTXT class is defined even for single-contexted servers.

The TA_CLTLMID, TA_CLTPID, TA_CLTREPLY, TA_CMTRET, TA_CURCONV, TA_CURREQ, TA_CURRSERVICE, TA_LASTGRP, TA_SVCTIMEOUT, TA_TIMELEFT, and TA_TRANLEV attributes are specific to each server dispatch context. All other attributes are common to all server dispatch contexts.

Attribute Table

Table 63 TM_MIB(5): T_SERVER Class Definition Attribute Table

Attribute	Type	Permissions	Values	Default
TA_SRVGRP(r)(*)	string	ru-rr	string[130]	N/A
TA_SRVID(r)(*)	long	ru-rr	$1 \le num \le 30,001$	N/A
TA_SERVERNAME(k)(r)	string	rw-rr	string[178]	N/A
TA_GRPNO(k)	long	rrr	$1 \le num \le 30,000$	N/A
TA_STATE(k)	string	rwxr-xr	GET: "{ACT INA MIG CLE RES SUS PAR DEA}"	N/A
			SET: "{NEW INV ACT INA DEA}"	N/A
TA_BASESRVID	long	rrr	$1 \le num \le 30,001$	N/A
TA_CLOPT	string	rwyrr	string[01024]	"-A"
TA_ENVFILE	string	rwyrr	string[0256] ²	w //
TA_GRACE	long	rwyrr	0 <= num	86,400
TA_MAXGEN	long	rwyrr	1 <= num < 256	1
TA_MAX	long	rwxrr	$1 \le num \le 1,001$	1
TA_MIN	long	rwyrr	$1 \le num \le 1,001$	1
TA_MINDISPATCHTHREADS	long	rwyrr	$1 \le num \le 1,000$	1
TA_MAXDISPATCHTHREADS	long	rwyrr	$0 \le num \le 1,000$	0
TA_THREADSTACKSIZE	long	rwyrr	$0 \le num \le 2147483647$	0
TA_CURDISPATCHTHREADS	long	R-XR-XR	$0 \le num$	N/A

Table 63 TM_MIB(5): T_SERVER Class Definition Attribute Table (Continued)

Attribute	Type	Permissions	Values	Default
TA_HWDISPATCHTHREADS	long	R-XR-XR	$0 \le num$	N/A
TA_NUMDISPATCHTHREADS	long	R-XR-XR	$0 \le num$	N/A
TA_RCMD	string	rwyrr	string[0256] ²	W #
TA_RESTART	string	rwyrr	"{Y N}"	N
TA_SEQUENCE(k)	long	rwxrr	$1 \le num \le 10,000$	>= 10,000
TA_SYSTEM_ACCESS	string	rwyrr	"{FASTPATH PROTECTED}"	(1)
TA_CONV(k)	string	rw-rr	" {Y N} "	"N"
TA_REPLYQ	string	rw-rr	" {Y N} "	"N"
TA_RPPERM	long	rw-rr	$0001 \le num \le 0777$	(1)
TA_RQADDR(k)	string	rw-rr	string[030]	<i>"GRPNO.</i> SRVID"
TA_RQPERM	long	rw-rr	$0001 \le num \le 0777$	(1)
TA_LMID(k)	string	RRR	LMID	N/A
TA_GENERATION	long	RRR	1 <= num < 32,768	N/A

Table 63 TM_MIB(5): T_SERVER Class Definition Attribute Table (Continued)

Attribute	Type	Permissions	Values	Default
TA_PID(k)	long	RRR	1 <= num	N/A
TA_RPID	long	RRR	1 <= num	N/A
TA_RQID	long	RRR	1 <= num	N/A
TA_TIMERESTART	long	RRR	1 <= num	N/A
TA_TIMESTART	long	RRR	1 <= num	N/A
TA_SEC_PRINCIPAL_NAME	string	rwxrr	string[0511]	w #
TA_SEC_PRINCIPAL_LOCATION	string	rwxrr	string[01023]	w //
TA_SEC_PRINCIPAL_PASSVAR	string	rwxrr	string[031]	W #
TA_SICACHEENTRIESMAX	string	rw-rr	{"0"-"32767" "DEFAULT"}	"DEFAULT"
T_SERVER Class: LOCAL Attrib	utes			
TA_NUMCONV	long	R-XR-XR	0 <= num	N/A
TA_NUMDEQUEUE	long	R-XR-XR	0 <= num	N/A
TA_NUMENQUEUE	long	R-XR-XR	0 <= num	N/A
TA_NUMPOST	long	R-XR-XR	0 <= num	N/A
TA_NUMREQ	long	R-XR-XR	0 <= num	N/A
TA_NUMSUBSCRIBE	long	R-XR-XR	0 <= num	N/A
TA_NUMTRAN	long	R-XR-XR	0 <= num	N/A
TA_NUMTRANABT	long	R-XR-XR	0 <= num	N/A
TA_NUMTRANCMT	long	R-XR-XR	$0 \le num$	N/A
TA_TOTREQC	long	R-XR-XR	$0 \le num$	N/A
TA_TOTWORKL	long	R-XR-XR	0 <= num	N/A
TA_CLTLMID	string	RRR	LMID	N/A

Table 63 TM MIB(5): T SERVER Class Definition Attribute Table (Continued)

Attribute	Туре	Permissions	Values	Default
TA_CLTPID	long	RRR	1 <= num	N/A
TA_CLTREPLY	string	RRR	"{Y N}"	N/A
TA_CMTRET	string	RRR	"{COMPLETE LOGGED}"	N/A
TA_CURCONV	long	RRR	0 <= num	N/A
TA_CUROBJECTS	long	RRR	0 <= <i>num</i>	N/A
TA_CURINTERFACE	string	RRR	string[0128]	N/A
TA_CURREQ	long	RRR	$0 \le num$	N/A
TA_CURRSERVICE	string	RRR	string[0127]	N/A
TA_CURTIME	long	RRR	1 <= num	N/A
TA_LASTGRP	long	RRR	$1 \le num \le 30,000$	N/A
TA_SVCTIMEOUT	long	RRR	$0 \le num$	N/A
TA_TIMELEFT	long	RRR	$0 \le num$	N/A
TA_TRANLEV	long	RRR	$0 \le num$	N/A

⁽k)—GET key field

Attribute Semantics

TA_SRVGRP: string[1..30]

Logical name of the server group. Server group names cannot contain an asterisk (*), comma, or colon.

TA_SRVID: 1 <= num < 30,001

Unique (within the server group) server identification number.

⁽r)—required field for object creation (SET TA_STATE NEW)

^{(*)—}GET/SET key, one or more required for SET operations

¹ Defaults to value set for this attribute in the T_DOMAIN class.

² Maximum string length for this attribute is 78 bytes for Oracle Tuxedo 8.0 or earlier.

TA_SERVERNAME: string[1..78]

Name of the server executable file. The server identified by TA_SERVERNAME will run on the machine(s) identified by the T_GROUP:TA_LMID attribute for this server's server group. If a relative pathname is given, the search for the executable file is done first in TA_APPDIR, then in TA_TUXDIR/bin, then in /bin and /usr/bin, and then in path, where path is the value of the first PATH= line appearing in the machine environment file, if one exists. Note that the attribute value returned for an active server will always be a full pathname. The values for TA_APPDIR and TA_TUXDIR are taken from the appropriate T_MACHINE object. See the discussion of the T_MACHINE:TA_ENVFILE attribute for a more detailed discussion of how environment variables are handled.

TA_GRPNO: $1 \le num \le 30,000$

Group number associated with this server's group.

TA_STATE:

GET: "{ACTive | INActive | MIGrating | CLEaning | REStarting | SUSpended | EXIting | PARtitioned | DEAd}"

A GET operation will retrieve configuration and run-time information for the selected T_SERVER object(s). The following states indicate the meaning of a TA_STATE returned in response to a GET request.

ACTive	T_SERVER object defined and active. This is not an indication of whether the server is idle or busy. An active server with a non 0-length TA_CURRSERVICE attribute should be interpreted as a busy server, that is, one that is processing a service request.
INActive	T_SERVER object defined and inactive.
MIGrating	T_SERVER object defined and currently in a state of migration to the server group's secondary logical machine. The secondary logical machine is the one listed in T_GROUP:TA_LMID attribute that does not match the T_GROUP:TA_CURLMID attribute. This state is ACTive equivalent for the purpose of determining permissions.
CLEaning	T_SERVER object defined and currently being cleaned up by the system after an abnormal death. Note that restartable servers may enter this state if they exceed TA_MAXGEN starts/restarts within their TA_GRACE period. This state is ACTive equivalent for the purpose of determining permissions.

REStarting	T_SERVER object defined and currently being restarted by the system after an abnormal death. This state is ACTive equivalent for the purpose of determining permissions.
SUSpended	T_SERVER object defined and currently suspended pending shutdown. This state is ACTive equivalent for the purpose of determining permissions.
PARtitioned	T_SERVER object defined and active; however, the machine where the server is running is currently partitioned from the T_DOMAIN:TA_MASTER site. This state is ACTive equivalent for the purpose of determining permissions.
EXIting	T_SERVER object defined and currently pending on exit(). This state is ACTive equivilent for the purpose of determining permissions
DEAd	T_SERVER object defined, identified as active in the bulletin board, but currently not running due to an abnormal death. This state will exist only until the BBL local to the server notices the death and takes action (REStarting CLEaning). Note that this state will only be returned if the MIB_LOCAL TA_FLAGS value is specified and the machine where the server was running is reachable. This state is ACTive equivalent for the purpose of determining permissions.

SET: "{NEW | INValid | ACTive | INActive | DEAd}"

A SET operation will update configuration and run-time information for the selected $\texttt{T_SERVER}$ object. The following states indicate the meaning of a $\texttt{TA_STATE}$ set in a SET request. States not listed may not be set.

NEW	Create T_SERVER object for application. State change allowed only when in the INValid state. Successful return leaves the object in the INActive state.
unset	Modify an existing T_SERVER object. This combination is allowed only when in the ACTive or INActive state. Successful return leaves the object state unchanged.

INValid	Delete T_SERVER object for application. State change allowed only when in the INActive state. Successful return leaves the object in the INValid state.
ACTive	Activate the T_SERVER object. State change allowed only when in the INActive state. (Servers in the MIGrating state must be restarted by setting the T_GROUP:TA_STATE to ACTive.) For the purpose of determining permissions for this state transition, the active object permissions are considered (that is,xxx). Successful return leaves the object in the ACTive state. The TMIB_NOTIFY TA_FLAG value should be used when activating a server if status on the individual server is required.
INActive	Deactivate the T_SERVER object. State change allowed only when in the ACTive state. Successful return leaves the object in the INActive state. The TMIB_NOTIFY TA_FLAG value should be used when deactivating a server if status on the individual server is required.
DEAd	Deactivate the T_SERVER object by sending the server a SIGTERM signal followed by a SIGKILL signal if the server is still running after the appropriate timeout interval (see TA_MIBTIMEOUT in MIB(5)). Note that by default, a SIGTERM signal will cause the server to initiate orderly shutdown and the server will become inactive even if it is restartable. If a server is processing a long running service or has chosen to disable the SIGTERM signal, SIGKILL may be used and will be treated by the system as an abnormal termination. State change allowed only when in the ACTive or SUSpended state. Successful return leaves the object in the INActive, CLEaning or REStarting state.

TA_BASESRVID: 1 <= num < 30,001

Base server identifier. For servers with a TA_MAX attribute value of 1, this attribute will always be the same as TA_SRVID. However, for servers with a TA_MAX value greater than 1, this attribute indicates the base server identifier for the set of servers configured identically.

TA_CLOPT: string[0..1024]

Command line options to be passed to server when it is activated. See reference page servopts (5) for details. Limitation: Run-time modifications to this attribute will not affect a running server.

TA_ENVFILE: string[0..256] (up to 78 bytes for Oracle Tuxedo 8.0 or earlier)

Server specific environment file. See T_MACHINE:TA_ENVFILE for a complete discussion of how this file is used to modify the environment. Limitation: Run-time modifications to this attribute will not affect a running server.

TA_GRACE: 0 <= num

The period of time, in seconds, over which the <code>T_SERVER:TA_MAXGEN</code> limit applies. This attribute is meaningful only for restartable servers, that is, if the <code>T_SERVER:TA_RESTART</code> attribute is set to "Y". When a restarting server would exceed the <code>TA_MAXGEN</code> limit but the <code>TA_GRACE</code> period has expired, the system resets the current generation (<code>T_SERVER:TA_GENERATION</code>) to 1 and resets the initial boot time (<code>T_SERVER:TA_TIMESTART</code>) to the current time. A value of 0 for this attribute indicates that a server should always be restarted.

Note that servers sharing a request queue (that is, equal values for T_SERVER:TA_RQADDR) should have equal values for this attribute. If they do not, the first server activated will establish the run-time value associated with all servers on the queue.

Limitation: Run-time modifications to this attribute will affect a running server and all other active servers with which it is sharing a request queue. However, only the selected server's configuration parameter is modified. Thus, the behavior of the application depends on the order of boot in subsequent activations unless the administrator ensures that all servers sharing a queue have the same value for this attribute.

TA MAXGEN: 1 <= num < 256

Number of generations allowed for a restartable server (T_SERVER:TA_RESTART == "Y") over the specified grace period (T_SERVER:TA_GRACE). The initial activation of the server counts as one generation and each restart also counts as one. Processing after the maximum generations is exceeded is discussed above with respect to TA_GRACE.

Note that servers sharing a request queue (that is, equal values for T_SERVER:TA_RQADDR) should have equal values for this attribute. If they do not, the first server activated will establish the run-time value associated with all servers on the queue.

Limitation: Run-time modifications to this attribute will affect a running server and all other active servers with which it is sharing a request queue. However, only the selected server's configuration parameter is modified. Thus, the behavior of the application depends on the order of boot in subsequent activations unless the administrator ensures that all servers sharing a queue have the same value for this attribute.

TA_MAX: 1 <= num < 1.001

Maximum number of occurrences of the server to be booted. Initially, tmboot() boots T_SERVER:TA_MIN objects of the server, and additional objects may be started

individually (by starting a particular server ID) or through automatic spawning (conversational servers only). Run-time modifications to this attribute will affect all running servers in the set of identically configured servers (see TA_BASESRVID above) as well as the configuration definition of the server.

TA_MIN: 1 <= num < 1,001

Minimum number of occurrences of the server to be booted by. If a <code>T_SERVER:TA_RQADDR</code> is specified and <code>TA_MIN</code> is greater than 1, the servers will form an MSSQ set. The server identifiers for the servers will be <code>T_SERVER:TA_SRVID</code> up to <code>TA_SRVID</code> + <code>T_SERVER:TA_MAX-1</code>. All occurrences of the server will have the same sequence number, as well as any other server parameters.

Limitation: Run-time modifications to this attribute will not affect a running server.

TA MINDISPATCHTHREADS: 1 <= num < 1.000

Specifies the number of server dispatch threads started on initial server boot. This attribute is effective only if the server has been built with the buildserver -t command.

The separate dispatcher thread that is used when ${\tt TA_MAXDISPATCHTHREADS} > 1$ is not counted as part of the ${\tt TA_MINDISPATCHTHREADS}$ value. It is required that ${\tt TA_MINDISPATCHTHREADS} <= {\tt TA_MAXDISPATCHTHREADS}$ is not specified, the default is 0.

Limitation: Run-time modifications to this attribute will not affect a running server.

TA_MAXDISPATCHTHREADS: 0 <= num < 1,000

Specifies the maximum number of concurrently dispatched threads which each server process may spawn. This attribute is effective only if the server has been built with the buildserver -t command.

If TA_MAXDISPATCHTHREADS > 1, a separate dispatcher thread is used and does not count against this limit. It is required that TA_MINDISPATCHTHREADS <= TA_MAXDISPATCHTHREADS. If TA_MAXDISPATCHTHREADS is not specified, the default is

Limitation: Run-time modifications to this attribute will not affect a running server.

TA_THREADSTACKSIZE: 0 <= num <= 2147483647

Size of the stack created for each dispatch thread in a multithreaded server. This option has an effect on the server only when a value greater than 1 is specified for TA MAXDISPATCHTHREADS.

If this attribute is not specified or if the value specified is 0, a default thread stack size is used. If the value specified is bigger than 0 and less than a minimum thread stack size, the

minimum thread stack size is used. If the value specified is bigger than that minimum thread stack size, value specified is used.

The default size used is the operating system default size unless that value is known to be insufficient for a multithreaded Oracle Tuxedo application, in which case the Oracle Tuxedo default size is used. The purpose of the minimum thread stack size is to allow customer to specify less thread stack size than Tuxedo default thread stack size. Currently, the Oracle Tuxedo default thread stack size is 1,024,000, and minimum thread stack size is 100,000.

Note that if the thread stack size is exceeded, the server will core dump.

Limitation: Run-time modifications to this attribute will not affect a running server.

TA CURDISPATCHTHREADS: 0 <= num

Current number of active service dispatch threads for this server.

TA HWDISPATCHTHREADS: 0 <= num

Highest number of active service dispatch threads created for this server since its last restart. This number may differ from the number of service calls, since an administrator may specify parameters that control the caching of idle service threads.

TA NUMDISPATCHTHREADS: 0 <= num

Total number of active service dispatch threads for this server since its last restart.

TA_RCMD: string[0..256] (up to 78 bytes for Oracle Tuxedo 8.0 or earlier)

Application specified command to be executed in parallel with the system restart of an application server.

Note that servers sharing a request queue (that is, equal values for T_SERVER:TA_RQADDR) should have equal values for this attribute. If they do not, the first server activated will establish the run-time value associated with all servers on the queue.

Limitation: Run-time modifications to this attribute will affect a running server and all other active servers with which it is sharing a request queue. However, only the selected server's configuration parameter is modified. Thus, the behavior of the application depends on the order of boot in subsequent activations unless the administrator ensures that all servers sharing a queue have the same value for this attribute.

Note: If you choose to do redirection or piping on a Windows 2003 system, you must use one of the following methods:

• Do redirection or piping from within a command file or script.

• To do redirection from within the queue manager administration program, precede the command with cmd. For example: cmd /c ipconfig > out.txt

• If you choose to create a binary executable, you must allocate a console within the binary executable using the Windows AllocConsole() API function

TA_RESTART: "{Y | N}"

Restartable ("Y") or non-restartable ("N") server. If server migration is specified for this server group (T_DOMAIN:TA_OPTIONS/MIGRATE attribute and T_GROUP:TA_LMID attribute with alternate site), TA_RESTART must be set to "Y".

Note that servers sharing a request queue (that is, equal values for T_SERVER:TA_RQADDR) should have equal values for this attribute. If they do not, the first server activated will establish the run-time value associated with all servers on the queue.

Limitation: Run-time modifications to this attribute will affect a running server and all other active servers with which it is sharing a request queue. However, only the selected server's configuration parameter is modified. Thus, the behavior of the application depends on the order of boot in subsequent activations unless the administrator ensures that all servers sharing a queue have the same value for this attribute.

TA_SEQUENCE: 1 <= num < 10,000

Specifies when this server should be booted (tmboot (1)) or shutdown (tmshutdown (1)) relative to other servers. T_SERVER objects added without a TA_SEQUENCE attribute specified or with an invalid value will have one generated for them that is 10,000 or more and is higher than any other automatically selected default. Servers are booted by tmboot() in increasing order of sequence number and shutdown by tmshutdown() in decreasing order. Run-time modifications to this attribute affect only tmboot() and tmshutdown() and will affect the order in which running servers may be shutdown by a subsequent invocation of tmshutdown().

TA_SYSTEM_ACCESS: "{FASTPATH | PROTECTED}"

Mode used by Oracle Tuxedo system libraries within this server process to gain access to Oracle Tuxedo system's internal tables. See the ${\tt T_DOMAIN:TA_SYSTEM_ACCESS}$ attribute for a complete discussion of this attribute.

Limitations: (1) Run-time modifications to this attribute will not affect a running server. (2) Setting TA_SYSTEM_ACCESS to PROTECTED may not be effective for multithreaded servers because it is possible that while one thread is executing Oracle Tuxedo code, which means it is attached to the bulletin board, another thread might be executing user code. The Oracle Tuxedo system cannot prevent such situations.

TA_CONV: "{Y | N}"

Conversational server ("Y") or request/response server ("N").

TA_REPLYQ: "{Y | N}"

Allocate a separate reply queue for the server (TA_REPLYQ == "Y"). MSSQ servers that expect to receive replies should set this attribute to "Y".

Note: If you choose to do redirection or piping on a Windows 2003 system, you must use one of the methods listed in the description of the TA_RCMD attribute.

TA RPPERM: 0001 <= num <= 0777

UNIX system permissions for the server's reply queue. If a separate reply queue is not allocated (T_SERVER:TA_REPLYQ == "N"), TA_RPPERM is ignored.

Note: If you choose to do redirection or piping on a Windows 2003 system, you must use one of the methods listed in the description of the TA_RCMD attribute.

TA_RQADDR: string[0..30]

Symbolic address of the request queue for the server. Specifying the same TA_RQADDR attribute value for more than one server is the way Multiple Server, Single Queue (MSSQ) sets are defined. Servers with the same TA_RQADDR attribute value must be in the same server group.

TA ROPERM: 0001 <= num <= 0777

UNIX system permissions for the server's request queue.

Limitation: This is a UNIX system specific attribute that may not be returned if the platform on which the application is being run is not UNIX-based.

TA LMID: LMID

Current logical machine on which the server is running.

TA GENERATION: 1 <= num < 32,768

Generation of the server. When a server is initially booted via tmboot (1) or activated through the TM_MIB(5), its generation is set to 1. Each time the server dies abnormally and is restarted, its generation is incremented. Note that when T_SERVER:TA_MAXGEN is exceeded and T_SERVER:TA_GRACE has expired, the server will be restarted with the generation reset to 1.

TA PID: 1 <= num

UNIX system process identifier for the server. Note that this may not be a unique attribute since servers may be located on different machines allowing for duplication of process identifiers.

Limitation: This is a UNIX system specific attribute that may not be returned if the platform on which the application is being run is not UNIX-based.

TA RPID: 1 <= num

UNIX system message queue identifier for the server's reply queue. If a separate reply queue is not allocated (T_SERVER:TA_REPLYQ == "N"), the TA_RPID value will be the same as T_SERVER:TA_ROID.

Limitation: This is a UNIX system specific attribute that may not be returned if the platform on which the application is being run is not UNIX-based.

TA ROID: 1 <= num

UNIX system message queue identifier for the server's request queue. If a separate reply queue is not allocated (T_SERVER:TA_REPLYQ == "N") the TA_RQID value will be the same as T_SERVER:TA_RPID.

Limitation: This is a UNIX system specific attribute that may not be returned if the platform on which the application is being run is not UNIX-based.

TA_TIMERESTART: 1 <= num

Time, in seconds, since 00:00:00 UTC, January 1, 1970, as returned by the time(2) system call on T SERVER: TA LMID, when the server was last started or restarted.

TA_TIMESTART: 1 <= num

Time, in seconds, since 00:00:00 UTC, January 1, 1970, as returned by the time(2) system call on <code>T_SERVER:TA_LMID</code>, when the server was first started. Restarts of the server do not reset this value; however, if <code>T_SERVER:TA_MAXGEN</code> is exceeded and <code>T_SERVER:TA_GRACE</code> is expired, this attribute will be reset to the time of the restart.

TA_SICACHEENTRIESMAX: {"0"-"32767" | "DEFAULT"}

The number of service and interface cache entries kept on this machine. A value of "0" implies that service caching is not used on this machine. If the value is "DEFAULT", the value for this server will come from the corresponding T_MACHINE class entry.

TA_SEC_PRINCIPAL_NAME: string[0..511]

Security principal name identification string to be used for authentication purposes by an application running Oracle Tuxedo 7.1 or later software. This attribute may contain a maximum of 511 characters (excluding the terminating NULL character). The principal name specified for this attribute becomes the identity of the system processes running on this server.

TA_SEC_PRINCIPAL_NAME can be specified at any of the following four levels in the configuration hierarchy: T_DOMAIN class, T_MACHINE class, T_GROUP class, and T_SERVER class. A principal name at a particular configuration level can be overridden at

a lower level. If TA_SEC_PRINCIPAL_NAME is not specified at any of these levels, the principal name for the application defaults to the TA_DOMAINID string for this domain.

Note that TA_SEC_PRINCIPAL_NAME is one of a trio of attributes, the other two being TA_SEC_PRINCIPAL_LOCATION and TA_SEC_PRINCIPAL_PASSVAR. The latter two attributes pertain to opening decryption keys during application booting for the system processes running in an Oracle Tuxedo 7.1 or later application. When only TA_SEC_PRINCIPAL_NAME is specified at a particular level, the system sets each of the other two attributes to a NULL (zero length) string.

TA_SEC_PRINCIPAL_LOCATION: string[0..1023]

Location of the file or device where the decryption (private) key for the principal specified in TA_SEC_PRINCIPAL_NAME resides. This attribute may contain a maximum of 1023 characters (excluding the terminating NULL character).

TA_SEC_PRINCIPAL_LOCATION can be specified at any of the following four levels in the configuration hierarchy: T_DOMAIN class, T_MACHINE class, T_GROUP class, and T_SERVER class. When specified at any of these levels, this attribute must be paired with the TA_SEC_PRINCIPAL_NAME attribute; otherwise, its value is ignored. (TA_SEC_PRINCIPAL_PASSVAR is optional; if not specified, the system sets it to a NULL—zero length—string.)

TA_SEC_PRINCIPAL_PASSVAR: string[0..31]

Variable in which the password for the principal specified in TA_SEC_PRINCIPAL_NAME is stored. This attribute may contain a maximum of 31 characters (excluding the terminating NULL character).

TA_SEC_PRINCIPAL_PASSVAR can be specified at any of the following four levels in the configuration hierarchy: T_DOMAIN class, T_MACHINE class, T_GROUP class, and T_SERVER class. When specified at any of these levels, this attribute must be paired with the TA_SEC_PRINCIPAL_NAME attribute; otherwise, its value is ignored. (TA_SEC_PRINCIPAL_LOCATION is optional; if not specified, the system sets it to a NULL—zero length—string.)

During initialization, the administrator must provide the password for each of the decryption keys configured with TA_SEC_PRINCIPAL_PASSVAR. The system automatically encrypts the password entered by the administrator and assigns each encrypted password to the associated password variable.

TA NUMCONV: $0 \le num$

Number of conversations initiated by this server via tpconnect().

TA_NUMDEQUEUE: 0 <= num

Number of dequeue operations initiated by this server via tpdequeue().

TA_NUMENQUEUE: 0 <= num

Number of enqueue operations initiated by this server via tpenqueue().

TA NUMPOST: $0 \le num$

Number of postings initiated by this server via tppost().

TA_NUMREQ: $0 \le num$

Number of requests made by this server via tpcall() or tpacall().

TA NUMSUBSCRIBE: 0 <= num

Number of subscriptions made by this server via tpsubscribe().

TA_NUMTRAN: $0 \le num$

Number of transactions begun by this server since its last (re)start.

TA NUMTRANABT: $0 \le num$

Number of transactions aborted by this server since its last (re)start.

TA NUMTRANCMT: $0 \le num$

Number of transactions committed by this server since its last (re)start.

TA_TOTREQC: 0 <= num

Total number of requests completed by this server. For conversational servers (T_SERVER:TA_CONV == "Y"), this attribute value indicates the number of completed incoming conversations. This is a run-time attribute that is kept across server restart but is lost at server shutdown.

TA_TOTWORKL: 0 <= num

Total workload completed by this server. For conversational servers (T_SERVER:TA_CONV == "Y"), this attribute value indicates the workload of completed incoming conversations. This is a run-time attribute that is kept across server restart but is lost at server shutdown.

TA CLTLMID: LMID

Logical machine for the initiating client or server.

This field element is also contained in the T_SERVERCTXT class, both for single-context servers and for multicontext servers.

The initiating client or server is the process that made the service request on which the server is currently working. The value in this field has meaning only for single-context servers. In multicontext servers, a NULL string is returned as a placeholder.

TA_CLTPID: 1 <= num

UNIX system process identifier for the initiating client or server.

This field element is also contained in the T_SERVERCTXT class, both for single-context servers and for multicontext servers.

The value in this field has meaning only for single-context servers; in multicontexted servers 0 is returned as a placeholder.

Limitation: This is a UNIX system-specific attribute that may not be returned if the platform on which the application is being run is not UNIX-based.

TA_CLTREPLY: "{Y | N}"

The initiating client or server is expecting a reply ("Y") or is not expecting a reply ("N").

This field element is also contained in the T_SERVERCTXT class, both for single-context servers and for multi-context servers.

The value in this field has meaning only for single-context servers; in multicontexted servers a NULL string is returned as a placeholder.

TA_CMTRET: "{COMPLETE | LOGGED}"

Setting of the TP_COMMIT_CONTROL characteristic for this server.

This field element is also contained in the T_SERVERCTXT class, both for single-context servers and for multi-context servers.

See the description of the ATMI function call tpscmt() for details on this characteristic. The value in this field has meaning only for single-context servers; in multicontext servers a NULL string is returned as a placeholder.

TA CURCONV: $0 \le num$

Number of conversations initiated by this server via tpconnect() that are still active. For multicontext servers, this field represents the total for all server contexts. Values for individual server contexts can be found in the T_SERVERCTXT class.

TA_CUROBJECTS: $0 \le num$

The number of entries in use in the bulletin board object table for this server. Scope is local.

TA_CURINTERFACE: string[0..128]

The interface name of the interface currently active in this server. Scope is local.

TA_CURREQ: $0 \le num$

Number of requests initiated by this server via tpcall() or tpacall() that are still active. For multicontext servers, this field represents the total for all server contexts. Values for individual server contexts can be found in the T_SERVERCTXT class.

TA_CURRSERVICE: string[0..127]

Service name that the server is currently working on, if any.

This field element is also contained in the T_SERVERCTXT class, both for single-context servers and for multicontext servers.

The value in this field has meaning only for single-context servers; in multicontext servers 0 is returned as a placeholder.

TA CURTIME: 1 <= num

Current time, in seconds, since 00:00:00 UTC, January 1, 1970, as returned by the time(2) system call on T_SERVER:TA_LMID. This attribute can be used to compute elapsed time from the T_SERVER:TA_TIMESTART and T_SERVER:TA_TIMERESTART attribute values.

TA_LASTGRP: 1 <= num < 30,000

Server group number (T_GROUP:TA_GRPNO) of the last service request made or conversation initiated from this server outward.

This field element is also contained in the T_SERVERCTXT class, both for single-context servers and for multicontext servers.

The value in this field has meaning only for single-context servers; in multicontexted servers 0 is returned as a placeholder.

TA_SVCTIMEOUT: $0 \le num$

Time left, in seconds, for this server to process the current service request, if any.

This field element is also contained in the T_SERVERCTXT class, both for single-context servers and for multicontext servers.

A value of 0 for an active service indicates that no timeout processing is being done. See T_SERVICE:TA_SVCTIMEOUT for more information. The value in this field has meaning only for single-context servers; in a multicontext server 0 is returned as a placeholder.

TA_TIMELEFT: 0 <= num

Time left, in seconds, for this server to receive the reply for which it is currently waiting before it will time out.

This field element is also contained in the T_SERVERCTXT class, both for single-context servers and for multicontext servers.

This timeout may be a transactional timeout or a blocking timeout.

The value in this field has meaning only for single-context servers; in a multicontext server 0 is returned as a placeholder.

TA_TRANLEV: $0 \le num$

Current transaction level for this server.

This field element is also contained in the T_SERVERCTXT class, both for single-context servers and for multicontext servers.

0 indicates that the server is not currently involved in a transaction. The value in this field has meaning only for single-context servers; in multicontext servers 0 is returned as a placeholder.

Limitations

None.

T_SERVERCTXT Class Definition

Overview

The T_SERVERCTXT class represents configuration and run-time attributes of individual server dispatch contexts within an application. This class is defined for both single-context and multi-context servers. For single-context servers, the values in this class are repeated as part of the T_SERVER class. The attributes in the T_SERVERCTXT class are read-only.

These attribute values provide run-time tracking of statistics and resources associated with each server dispatch context.

Attribute Table

Table 64 TM MIB(5): T SERVERCTXT Class Definition Attribute Table

Attribute ¹	Туре	Permissions	Values	Default
TA_SRVGRP(k)	string	rrr	string[130]	N/A
TA_SRVID(k)	long	rrr	1 <= num < 30,001	N/A
TA_CONTEXTID(k)	long	rrr	-2 <= num < 30,000	N/A
TA_CLTLMID	string	rrr	LMID	N/A

Table 64 TM MIB(5): T SERVERCTXT Class Definition Attribute Table

Attribute ¹	Туре	Permissions	Values	Default
TA_CLTPID	long	rrr	1 <= num	N/A
TA_CLTREPLY	string	rrr	" {Y N} "	N/A
TA_CMTRET	string	RRR	"{COMPLETE LOGGED}"	N/A
TA_CURCONV	long	rrr	0 <= num	N/A
TA_CURREQ	long	rrr	0 <= num	N/A
TA_CURRSERVICE	string	rrr	string[0127]	N/A
TA_LASTGRP	long	rrr	1 <= num <30,000	N/A
TA_SVCTIMEOUT	long	rrr	0 <= num	N/A
TA_TIMELEFT	long	rrr	$0 \le num$	N/A
TA_TRANLEV	long	rrr	$0 \le num$	N/A
(k)—GET key field				

¹All attributes in the T_SERVERCTXT class are local attributes.

Attribute Semantics

TA_SRVGRP: string[1..30]

Logical name of the server group. Server group names cannot contain an asterisk (*), comma, or colon.

TA SRVID: 1 <= num < 30,001

Unique (within the server group) server identification number.

TA_CONTEXTID: $0 \le num \le 30000$

Identifier of this particular server context.

TA CLTLMID: LMID

Logical machine for the initiating client or server. The initiating client or server is the process that made the service request that the server is currently working on.

TA_CLTPID: 1 <= num

UNIX system process identifier for the initiating client or server.

Limitation: This is a UNIX system-specific attribute that may not be returned if the platform on which the application is being run is not UNIX-based.

TA_CLTREPLY: "{Y | N}"

The initiating client or server is expecting a reply ("Y") or is not expecting a reply ("N").

TA_CMTRET: "{COMPLETE | LOGGED}"

Setting of the TP_COMMIT_CONTROL characteristic for this server. See the description of the Oracle Tuxedo ATMI function tpscmt (3c) for details on this characteristic.

TA_CURCONV: $0 \le num$

Number of conversations initiated by this server via tpconnect() that are still active.

TA CURREO: 0 <= num

Number of requests initiated by this server via tpcall() or tpacall() that are still active.

TA_CURRSERVICE: string[0..127]

Service name that the server is currently working on, if any.

TA_LASTGRP: 1 <= num < 30,000

Server group number (T_GROUP:TA_GRPNO) of the last service request made or conversation initiated from this server outward.

TA SVCTIMEOUT: $0 \le num$

Time left, in seconds, for this server to process the current service request, if any. A value of 0 for an active service indicates that no timeout processing is being done. See T SERVICE: TA SUCTIMEOUT for more information.

TA_TIMELEFT: 0 <= num

Time left, in seconds, for this server to receive the reply for which it is currently waiting before it will timeout. This timeout may be a transactional timeout or a blocking timeout.

TA TRANLEV: 0 <= num

Current transaction level for this server. 0 indicates that the server is not currently involved in a transaction.

Limitations

None

T SERVICE Class Definition

Overview

The T_SERVICE class represents configuration attributes of services within an application. These attribute values identify and characterize configured services. A T_SERVICE object provides activation time configuration attributes for services not specifically configured as part of the T_SVCGRP class. Run-time information about services active in the application is provided solely through the T_SVCGRP class. Run-time updates to the T_SERVICE class are usually not reflected in active T_SVCGRP objects (TA_ROUTINGNAME is the exception).

Both the T_SERVICE class and the T_SVCGRP class define activation time attribute settings for service names within the application. When a new service is activated (advertised), either due to initial activation of a server or due to a call to tpadvertise(), the following hierarchy exists for determining the attribute values to be used at service startup time.

- 1. If a matching configured T_SVCGRP object exists (matching service name and server group), the attributes defined in that object are used to initially configure the advertised service.
- 2. Otherwise, if a matching configured T_SERVICE object exists (matching service name), the attributes defined in that object are used to initially configure the advertised service.
- 3. Otherwise, if any configured T_SVCGRP objects are found with matching TA_SERVICENAME attribute values, the first one found is used to initially configure the advertised service.
- 4. If none of the preceding cases is used, the system defaults for service attributes are used to initially configure the advertised service.

The specification of configuration attributes for application services is completely optional, that is, services advertised by servers as they are activated will take on the established default service attribute values if configured values are not available (see above for a description of how attribute values are identified at service activation time). Service names to be offered by a server are built in at run time (see buildserver(1)) and may be overridden by the command-line options specified for a server object (see T_SERVER:TA_CLOPT and servopts(5)).

Attribute Table

Table 65 TM_MIB(5): T_SERVICE Class Definition Attribute Table

Attribute	Туре	Permissions	Values	Default
TA_SERVICENAME(r)(*)	string	ru-rr	string[1127]	N/A
TA_STATE(k)	string	rw-rr	GET: "{ACT INA}" SET: "{NEW INV}"	N/A N/A
TA_AUTOTRAN	string	rwyrr	"{Y N}"	"N"
TA_LOAD	long	rwyrr	$1 \le num \le 32,768$	50
TA_PRIO	long	rwyrr	$1 \le num \le 101$	50
TA_BLOCKTIME	long	rwyrr	$0 \le num \le 32,768$	0
TA_SVCTIMEOUT	long	rwyrr	0 <= num	0
TA_TRANTIME	long	rwyrr	0 <= num	30
TA_BUFTYPE	string	rw-rr	string[1256]	"ALL"
TA_ROUTINGNAME	string	rwxrr	string[015]	w #
TA_SIGNATURE_REQUIRED	string	rwxrr	" {Y N} "	"N"
TA_ENCRYPTION_REQUIRED	string	rwxrr	" {Y N} "	"N"
TA_BUFTYPECONV	string	rwyrr	XML2FML, XML2FML32, NOCONVERT	NOCONVE RT
TA_AFFINITYROLE	string	rwxrr	BEGIN, END, NONE	NONE
TA_AFFINITYSCOPE	string	rwxrr	MACHINE, GROUP, SERVER	SERVER
TA_AFFINITYSTRICT	string	rwxrr	MANDATORY, PRECEDENT	MANDATO RY

⁽k)—GET key field

⁽r)—required field for object creation (SET TA_STATE NEW)

^{(*)—}GET/SET key, one or more required for SET operations

Attribute Semantics

TA_SERVICENAME: string[1..127]
Service name.

TA_STATE:

GET: "{ACTive | INActive}"

A GET operation will retrieve configuration information for the selected T_SERVICE object(s). The following states indicate the meaning of a TA_STATE returned in response to a GET request.

ACTive	T_SERVICE object is defined and at least one T_SVCGRP object with a matching TA_SERVICENAME value is active.
INActive	T_SERVICE object is defined and no T_SVCGRP object with a matching TA_SERVICENAME value is active.

SET: "{NEW | INValid}"

A SET operation will update configuration information for the selected T_SERVICE object. The following states indicate the meaning of a TA_STATE set in a SET request. States not listed may not be set.

NEW	Create T_SERVICE object for application. State change allowed only when in the INValid state. Successful return leaves the object in the INActive state. Limitation: Unconfigured services may still be active by virtue of a server advertising them. In this case, the creation of a new T_SERVICE object is not allowed.
unset	Modify an existing $T_SERVICE$ object. This combination is not allowed in the INValid state. Successful return leaves the object state unchanged.
INValid	Delete T_SERVICE object for application. State change allowed only when in the INActive state. Successful return leaves the object in the INValid state.

TA_AUTOTRAN: "{Y | N}"

Automatically begin a transaction ("Y") when a service request message is received for this service if the request is not already in transaction mode. Limitation: Run-time updates to this attribute are not reflected in active T_SVCGRP objects.

TA_LOAD: 1 <= num < 32,768

This T_SERVICE object imposes the indicated load on the system. Service loads are used for load balancing purposes, that is, queues with higher enqueued workloads are less likely to be chosen for a new request. Service loads have meaning only if the T DOMAIN:TA LDBAL attribute value is set to "Y".

Limitation: Run-time updates to this attribute are not reflected in active T_SVCGRP objects.

TA_PRIO: 1 <= num < 101

This T_SERVICE object has the indicated dequeuing priority. If multiple service requests are waiting on a queue for servicing, the higher priority requests will be serviced first.

Limitation: Run-time updates to this attribute are not reflected in active T_SVCGRP objects.

TA_BLOCKTIME:
$$0 \le num \le 32,768$$

Blocktime limit, in seconds, indicating the minimum amount of time a blocking API call will delay before timing out for a particular service. This attribute lets the client know that (after a specified time in seconds), no reply has been received by the server while the service request is still processing.

If not specified, the default is 0 which indicates that the system-wide BLOCKTIME value specified in the UBBCONFIG RESOURCES section is used for the service.

Limitations: Run-time updates to this attribute are not reflected in active \mathbb{T}_SVCGRP objects.

TA SVCTIMEOUT: 0 <= num

Time limit (in seconds) for processing requests for this service name. Servers processing service requests for this service will be abortively terminated (kill -9) if they exceed the specified time limit in processing the request. A value of 0 for this attribute indicates that the service should not be abortively terminated.

Limitations: Run-time updates to this attribute are not reflected in active T_SVCGRP objects. This attribute value is not enforced on Oracle Tuxedo release 4.2.2 sites or earlier.

TA_TRANTIME: 0 <= num

Transaction timeout value in seconds for transactions automatically started for this <code>T_SERVICE</code> object. Transactions are started automatically when a request not in transaction mode is received and the <code>T_SERVICE:TA_AUTOTRAN</code> attribute value for the service is "y".

Limitation: Run-time updates to this attribute are not reflected in active T_SVCGRP objects.

TA_BUFTYPE: "type1[:subtype1[,subtype2]...]][:type2[:subtype3[,...]]]..."

List of types and subtypes of data buffers accepted by this service. Up to 32 type/subtype combinations are allowed. Types of data buffers provided with the Oracle Tuxedo system are FML and FML32 (for FML buffers), XML (for XML buffers), VIEW, VIEW32, X_C_TYPE, or X_COMMON (for FML views), STRING (for NULL terminated character arrays), and CARRAY or X_OCTET (for a character array that is neither encoded nor decoded during transmission). Of these types, only VIEW, VIEW32, X_C_TYPE, and X_COMMON have subtypes. A VIEW subtype gives the name of the particular VIEW expected by the service. Application types and subtypes can also be added (see tuxtypes(5)). For a buffer type that has subtypes, "*" can be specified for the subtype to indicate that the service accepts all subtypes for the associated buffer type.

A single service can only interpret a fixed number of buffer types, namely those found in its buffer type switch (see tuxtypes (5)). If the TA_BUFTYPE attribute value is set to ALL, that service accepts all buffer types found in its buffer type switch.

A type name can be 8 characters or less in length and a subtype name can be 16 characters or less in length. Note that type and subtype names should not contain semicolon, colon, comma, or asterisk characters.

Limitation: This attribute value represents the buffer types that must be supported by each and every instance of an application service with this service name. Since this attribute value is processed at service activation time, updates to this attribute are allowed only when there are no active T_SVCGRP objects with matching service names.

TA_ROUTINGNAME: string[0..15]

This <code>T_SERVICE</code> object has the indicated routing criteria name. Active updates to this attribute will be reflected in all associated <code>T_SVCGRP</code> objects.

TA_SIGNATURE_REQUIRED: "{Y | N}"

If set to "Y", every instance of this service requires a digital signature on its input message buffer. If not specified, the default is "N". This attribute applies only to applications running Oracle Tuxedo 7.1 or later software.

TA_SIGNATURE_REQUIRED can be specified at any of the following four levels in the configuration hierarchy: T_DOMAIN class, T_MACHINE class, T_GROUP class, and T_SERVICE class. Setting SIGNATURE_REQUIRED to "Y" at a particular level means that signatures are required for all processes running at that level or below.

TA_ENCRYPTION_REQUIRED: "{Y | N}"

If set to "Y", every instance of this service requires an encrypted input message buffer. If not specified, the default is "N". This attribute applies only to applications running Oracle Tuxedo 7.1 or later software.

TA_ENCRYPTION_REQUIRED can be specified at any of the following four levels in the configuration hierarchy: T_DOMAIN class, T_MACHINE class, T_GROUP class, and T_SERVICE class. Setting TA_ENCRYPTION_REQUIRED to Y at a particular level means that encryption is required for all processes running at that level or below.

TA_BUFTYPECONV:string[XML2FML32, XML2FML, NOCONVERT]

Converts an input XML buffer to an FML/FML32 buffer before being delivered to the service and converts the output FML/FML32 buffer to an XML buffer before being returned.

The XML2FML32 value initiates XML to FML32 conversion. The XML2FML value initiates XML to FML conversion. The NOCONVERT value indicates no conversion takes place.

Limitation: Run-time updates to this attribute are not reflected in active T_SVCGRP objects.

TA AFFINITYROLE

The TA_AFFINITYROLE parameter allows you to configure the ATMI services session role on the server-side affinity. The specific roles are: BEGIN, END and NONE. The default value is NONE.

BEGIN

If an affinity client that is not involved in a previous session calls a service using BEGIN, a new session is initiated and the corresponding affinity context is created on the client-side. If the client *is* involved in a previous session, the service role is treated as NONE.

END

When an affinity client involved in a previous session calls a service using END, the session is terminated and the corresponding client-side affinity context is cleared. If the client is not involved in a previous session, the service role is treated as NONE.

NONE

Services using NONE are dispatched accordingly depending on the session type and if they are involved in a previous session.

TA AFFINITYSCOPE

The TA_AFFINITYSCOPE parameter defines three affinity scopes: MACHINE, GROUP and SERVER. The default is SERVER.

MACHINE

A specific Oracle Tuxedo machine where a service using BEGIN is invoked.

GROUP

A specific Oracle Tuxedo group in where a service using BEGIN is invoked.

SERVER

A specific Oracle Tuxedo server where a service using BEGIN is invoked.

TA AFFINITYSTRICT

The TA_AFFINITYSTRICT parameter defines two strictness levels: MANDATORY and PRECEDENT. If TA AFFINITYSTRICT is not set, the default value is MANDATORY.

MANDATORY

All consequent requests must be dispatched to service entries in the current affinity scope until the session is closed explicitly or implicitly. If no service entries in the scope are found, the request fails using TPENOENT.

PRECEDENT

All consequent requests try to dispatch to service entries in the current affinity scope until the session is closed explicitly or implicitly. If no service entries in this scope are found, the request tries to dispatch to service entries out of the scope.

For the precedent affinity scope, if all candidate service entries are cleared from BB (perhaps caused by unexpected termination of ATMI servers) after the session started, requests to the service may be dispatched to service entries out of the current affinity scope. You can use PRECEDENT to implement failover.

Limitations

None.

T_SVCGRP Class Definition

Overview

The T_SVCGRP class represents configuration and run-time attributes of services/groups within an application. These attribute values identify and characterize configured services/groups, and provide run-time tracking of statistics and resources associated with each object.

Both the T_SERVICE class and the T_SVCGRP class define activation time attribute settings for service names within the application. When a new service is activated (advertised), either due to

initial activation of a server or due to a call to tpadvertise(), the following hierarchy exists for determining the attribute values to be used at service startup time.

- 1. If a matching configured T_SVCGRP object exists (matching service name and server group), the attributes defined in that object are used to initially configure the advertised service.
- 2. Otherwise, if a matching configured T_SERVICE object exists (matching service name), the attributes defined in that object are used to initially configure the advertised service.
- 3. Otherwise, if any configured T_SVCGRP objects are found with matching TA_SERVICENAME attribute values, the first one found is used to initially configure the advertised service.
- 4. If none of the preceding cases is used, the system defaults for service attributes are used to initially configure the advertised service.

The specification of configuration attributes for application services is completely optional, that is, services advertised by servers as they are activated will take on the established default service attribute values if configured values are not available (see above for a description of how attribute values are identified at service activation time). Service names to be offered by a server are built in at run time (see buildserver(1)) and may be overridden by the command-line options specified for a server object (see T_SERVER:TA_CLOPT and servopts(5)).

Once a T_SVCGRP object is active, it is represented solely by the T_SVCGRP class. A particular service name/group name combination may have more than one associated T_SVCGRP class at run time if there are multiple servers within the group offering the service.

Attribute Table

Table 66 TM MIB(5): T SVCGRP Class Definition Attribute Table

Attribute	Туре	Permissions	Values	Default
TA_SERVICENAME(r)(*)	string	ru-rr	string[1127]	N/A
TA_SRVGRP(r)(*)	string	ru-rr	string[130]	N/A
TA_GRPNO(k)	long	rrr	1 <= num < 30,000	N/A
TA_STATE(k)	string	rwxr-xr	GET: "{ACT INA SUS PAR}" SET: "{NEW INV ACT INA SUS}"	N/A N/A
TA_AUTOTRAN	string	rwxr-xr	"{Y N}"	"N"
TA_LOAD	long	rwxr-xr	1 <= num < 32,768	50

Table 66 TM_MIB(5): T_SVCGRP Class Definition Attribute Table

Attribute	Туре	Permissions	Values	Default
TA_PRIO	long	rwxr-xr	1 <= num < 101	50
TA_BLOCKTIME	long	rwyrr	$0 \le num \le 32,768$	0
TA_SVCTIMEOUT	long	rwyr-yr	0 <= num	0
TA_TRANTIME	long	rwxr-xr	0 <= num	30
TA_LMID(k)	string	RRR	LMID	N/A
TA_RQADDR(*)	string	RRR	string[130]	N/A
TA_SRVID(*)	long	RRR	$1 \le num \le 30,001$	N/A
TA_SVCRNAM	string	R-XR-XR	string[1127]	(2)
TA_BUFTYPE	string	rr	string[1256]	N/A
TA_ROUTINGNAME	string	rrr	string[015]	N/A
TA_SVCTYPE(k)	string	rrr	"{APP CALLABLE SYSTEM}"	"APP"
TA_AFFINITYROLE	string	rwxrr	BEGIN, END, NONE	NONE
TA_AFFINITYSCOPE	string	rwxrr	MACHINE, GROUP, SERVER	SERVER
TA_AFFINITYSTRICT	string	rwxrr	MANDATORY, PRECEDENT	MANDAT ORY
T_SVCGRP Class: LOCAL	Attributes			
TA_NCOMPLETED	long	R-XR-XR	0 <= num	N/A
TA_NQUEUED	long	RRR	$0 \le num \le 32,768$	N/A

^{(*)—}GET/SET key, one or more required for SET operations¹

¹SET operations on this class must specify sufficient key fields to uniquely identify the object being addressed. If the object is active, it may be necessary to augment the TA_SERVICENAME and TA_SRVGRP key fields with either TA_RQADDR or TA_SRVID. Modifications to an active object will affect that object and the related configuration record but not other active objects that

may have derived their run-time attributes from the same configuration record. ²If nothing is specified for this attribute, it defaults to TA_SERVICENAME.

Attribute Semantics

TA_SERVICENAME: string[1..127]

Service name.

TA_SRVGRP: string[1..30]

Server group name. Server group names cannot contain an asterisk (*), comma, or colon. The hierarchy of the search for service attributes to be used at service activation time is described in the previous T_SVCGRP OVERVIEW section.

TA_GRPNO: 1 <= num < 30,000

Server group number.

TA_STATE:

GET: "{ACTive | INActive | SUSpended | PARtitioned}"

A GET operation will retrieve configuration and run-time information for the selected T_SVCGRP object(s). The following states indicate the meaning of a TA_STATE returned in response to a GET request.

ACTive	T_SVCGRP object is active within the server identified by the returned values for the TA_SRVGRP and TA_SRVID attributes. Attribute values returned indicate the current run-time instance of the service and may not be reflected in the configuration instance if temporary updates have been performed.
INActive	T_SVCGRP object is defined and inactive.
SUSpended	T_SVCGRP object defined, active, and currently suspended. This service is not available for access by the application in this state. This state is ACTive equivalent for the purpose of determining permissions.
PARtitioned	T_SVCGRP object defined, active, and currently partitioned from the master site of the application. This service is not available for access by the application in this state. This state is ACTive equivalent for the purpose of determining permissions.

SET: "{NEW | INValid | ACTive | INActive | SUSpended}"

A SET operation will update configuration and run-time information for the selected T_SVCGRP object. Note that run-time modifications to a service object may affect more than one active server. The following states indicate the meaning of a TA_STATE set in a SET request. States not listed may not be set.

NEW	Create T_SVCGRP object for application. State change allowed only when in the INValid state. Successful return leaves the object in the INActive state.
	Limitation: Unconfigured services may still be active by virtue of a server advertising them. In this case, the service class state is ACTive and cannot be updated.
unset	Modify an existing T_SVCGRP object. This combination is not allowed in the INValid state. Successful return leaves the object state unchanged.
INValid	Delete T_SVCGRP object for application. State change allowed only when in the INActive state. Successful return leaves the object in the INValid state.
ACTive	Activate (advertise) the T_SVCGRP object. State change allowed only when in the INActive, SUSpended or INValid states. Either TA_SRVID or TA_RQADDR must be specified with this state change. For the purpose of determining permissions for this state transition, the active object permissions are considered (that is,xxx). Successful return leaves the object in the ACTive state. Limitation: State change not permitted for service names (TA_SERVICENAME) beginning with the reserved string "."

INActive	Deactivate the T_SVCGRP object. State change allowed only when in the SUSpended state. Successful return leaves the object in either the INActive (configured entries) or INValid (unconfigured entries) state.
	Limitation: State change not permitted for service names (TA_SERVICENAME) beginning with the reserved string "."
SUSpended	Suspend the T_SVCGRP object. State change allowed only when in the ACTive state. Successful return leaves the object in the SUSpended state.
	Limitation: State change not permitted for service names (TA_SERVICENAME) beginning with the reserved string "_".

TA_AUTOTRAN: "{Y | N}"

Automatically begin a transaction ("Y") when a service request message is received for this service if the request is not already in transaction mode.

TA_LOAD: 1 <= num < 32,768

This T_SVCGRP object imposes the indicated load on the system. Service loads are used for load balancing purposes, that is, queues with higher enqueued workloads are less likely to be chosen for a new request.

TA PRIO: 1 <= num < 101

This T_SVCGRP object has the indicated dequeuing priority. If multiple service requests are waiting on a queue for servicing, the higher priority requests will be serviced first.

TA_BLOCKTIME: $0 \le num \le 32,768$

Blocktime limit (in seconds) indicating the minimum amount of time a blocking ATMI call will block before timing out for this service name. The per service blocktime is applicable only when receiving a reply to the service.

If not specified, the default is 0 which indicates that the system-wide BLOCKTIME value specified in the UBBCONFIG RESOURCES section is used for the service.

TA SVCTIMEOUT: 0 <= num

Time limit (in seconds) for processing requests for this service name. Servers processing service requests for this service will be abortively terminated (kill -9) if they exceed the specified time limit in processing the request. A value of 0 for this attribute indicates that the service should not be abortively terminated.

Limitation: This attribute value is not enforced on Oracle Tuxedo release 4.2.2 sites or earlier.

TA TRANTIME: $0 \le num$

Transaction timeout value in seconds for transactions automatically started for this T_SVCGRP object. Transactions are started automatically when a request not in transaction mode is received and the T_SVCGRP:TA_AUTOTRAN attribute value for the service is "Y".

TA LMID: LMID

Current logical machine on which an active server offering this service is running.

TA_RQADDR: string[1..30]

Symbolic address of the request queue for an active server offering this service. See T_SERVER:TA_RQADDR for more information on this attribute.

TA_SRVID: 1 <= num < 30,001

Unique (within the server group) server identification number for an active server offering this service. See T_SERVER:TA_SRVID for more information on this attribute.

TA_SVCRNAM: string[1..127]

Function name within the associated server assigned to process requests for this service. On a SET request, the server must be able to map the function name to a function using its symbol table to successfully advertise the service. In some situations (for example, direct calls to tpadvertise() by the server), the function name for an ACTive service object will not be known and the string "?" will be returned as the attribute value.

Limitation: This attribute may only be set along with a state change from INActive to ACTive.

TA_BUFTYPE: string[1..256]

Configured buffer types accepted by this service.

Limitation: This attribute is settable only via the corresponding T_SERVICE class object.

TA_ROUTINGNAME: string[0..15]

Routing criteria name.

Limitation: This attribute is settable only via the corresponding T_SERVICE class object.

TA_SVCTYPE: "{APP | CALLABLE | SYSTEM}"

Type of service. APP indicates an application defined service name. CALLABLE indicates a system provided callable service. SYSTEM indicates a system provided and system callable service. SYSTEM services are not available to application clients and servers for direct access. Note that when used as a GET key field, a delimited list ("| delimiter") may be used

to retrieve multiple types of service group entries on one request. By default, only APP services are retrieved.

Number of requests currently enqueued to this service. This attribute is incremented at enqueue time and decremented when the server dequeues the request. Limitation: This attribute is returned only when the T_DOMAIN:TA_LDBAL attribute value is set to "Y".

TA_AFFINITYROLE

The TA_AFFINITYROLE parameter allows you to configure the ATMI services session role on the server-side affinity. The specific roles are: BEGIN, END and NONE. The default value is NONE.

BEGIN

If an affinity client that is not involved in a previous session calls a service using BEGIN, a new session is initiated and the corresponding affinity context is created on the client-side. If the client *is* involved in a previous session, the service role is treated as NONE.

END

When an affinity client involved in a previous session calls a service using END, the session is terminated and the corresponding client-side affinity context is cleared. If the client is not involved in a previous session, the service role is treated as NONE.

NONE

Services using NONE are dispatched accordingly depending on the session type and if they are involved in a previous session.

TA AFFINITYSCOPE

The TA_AFFINITYSCOPE parameter defines three affinity scopes: MACHINE, GROUP and SERVER. The default is SERVER.

MACHINE

A specific Oracle Tuxedo machine where a service using BEGIN is invoked.

GROUP

A specific Oracle Tuxedo group in where a service using BEGIN is invoked.

SERVER

A specific Oracle Tuxedo server where a service using BEGIN is invoked.

TA AFFINITYSTRICT

The TA_AFFINITYSTRICT parameter defines two strictness levels: MANDATORY and PRECEDENT. If TA_AFFINITYSTRICT is not set, the default value is MANDATORY.

MANDATORY

All consequent requests must be dispatched to service entries in the current affinity scope until the session is closed explicitly or implicitly. If no service entries in the scope are found, the request fails using TPENOENT.

PRECEDENT

All consequent requests try to dispatch to service entries in the current affinity scope until the session is closed explicitly or implicitly. If no service entries in this scope are found, the request tries to dispatch to service entries out of the scope.

For the precedent affinity scope, if all candidate service entries are cleared from BB (perhaps caused by unexpected termination of ATMI servers) after the session started, requests to the service may be dispatched to service entries out of the current affinity scope. You can use PRECEDENT to implement failover.

TA NCOMPLETED: $0 \le num$

Number of service requests completed with respect to the retrieved ACTive or SUSpended object since it was activated (advertised).

Limitation: This attribute is returned only when the T_DOMAIN:TA_LDBAL attribute value is set to "Y".

TA_NQUEUED: $0 \le num \le 32,768$

Number of requests currently enqueued to this service. This attribute is incremented at enqueue time and decremented when the server dequeues the request.

Limitation: This attribute is returned only when the T_DOMAIN:TA_LDBAL attribute value is set to "Y".

Limitations

None.

T TLISTEN Class Definition

Overview

The T_TLISTEN class represents run-time attributes of the Oracle Tuxedo system listener processes for a distributed application.

Attribute Table

Table 67 TM_MIB(5): T_TLISTEN Class Definition Attribute Table

Attribute	Туре	Permissions	Values	Default
TA_LMID(k)	string	RRR	LMID	N/A
TA_STATE(k)	string	RRR	GET: "{ACT INA}"	N/A
			SET: N/A	N/A
(k)—GET key field				

Attribute Semantics

TA_LMID: LMID

Logical machine identifier.

TA_STATE:

GET: "{INActive | ACTive}"

A GET operation will retrieve run-time information for the selected $\texttt{T_TLISTEN}$ object(s). The following states indicate the meaning of a $\texttt{TA_STATE}$ returned in response to a GET request.

INActive	T_TLISTEN object not active.
ACTive	T_TLISTEN object active.

SET:

SET operations are not permitted on this class. This attribute is settable only via the corresponding T_SERVICE class object.

Limitations

This class is not available through the tpadmcall() interface.

T_TLOG Class Definition

Overview

The T_TLOG class represents configuration and run-time attributes of transaction logs. This class allows the user to manipulate logs within an application, that is, create, destroy, migrate, and so on.

Attribute Table

Table 68 TM_MIB(5): T_TLOG Class Definition Attribute Table

Attribute ¹	Type	Permissions	Values	Default
TA_LMID(*)	string	rrr	LMID	N/A
TA_STATE(k)	string	r-xr-xr	GET: "{ACT INA WAR}" SET: "WAR"	N/A N/A
TA_TLOGCOUNT	long	r-xr-xr	1 <= num	N/A
TA_TLOGINDEX	long	r-xr-xr	$0 \le num$	N/A
TA_GRPNO(k)	long	rrr	1 <= num < 30,000	(2)
TA_TLOGDATA	string	r-xr-xr	string[1256]	(2)
(k)—GET key field (*)—GET/SET key, one or more required for SET operations				

¹ All attributes in the T_TLOG class are local attributes

Attribute Semantics

TA_LMID: LMID

Transaction log logical machine identifier.

² One or more TA_GRPNO and TA_TLOGDATA attribute values may be returned with each object of the T_TLOG class. The attribute values for each of these attributes belonging to the particular object are the TA_TLOGCOUNT number of occurrences beginning with the TA_TLOGINDEX.

TA_STATE:

GET: "{ACTive | INActive | WARmstart}"

A GET operation will retrieve log configuration and run-time information for the selected <code>T_TLOG</code> object(s). The following states indicate the meaning of a <code>TA_STATE</code> returned in response to a <code>GET</code> request.

ACTive	The transaction log exists and is actively logging commit records for transactions coordinated on the site. This corresponds to the associated T_MACHINE object being active.
INActive	The transaction log exists but is currently inactive. This state corresponds to the associated T_MACHINE object being inactive and can only be returned if the site has a tlisten(1) process running; otherwise, the site is unreachable and a object will not be returned.
WARmstart	The transaction log exists, is currently active, and is marked for warmstart processing. Warmstart processing will occur when the next server group is started on the site. This state is ACTive equivalent for the purposes of determining permissions.

SET: "{WARmstart}"

A SET operation will update log configuration and run-time information for the selected <code>T_TLOG</code> object. The following states indicate the meaning of a <code>TA_STATE</code> set in a SET request. States not listed may not be set.

unset	Modify T_TLOG object. Allowed only when in the ACTive state. Successful return leaves the object state unchanged. The only object modifications permitted on this class are additions to the transaction log. In this case, TA_TLOGINDEX and TA_TLOGCOUNT indicate the objects of TA_TLOGDATA to be added.
WARmstart	Initiate warmstart for the T_TLOG object. State change allowed only when in the ACTive state. Successful return leaves the object in the WARmstart state.

TA_TLOGCOUNT: 1 <= num

Number of transaction log data records (TA_TLOGDATA) counted, retrieved, or to be added. This attribute is ignored for SET operations with a state change indicated. For valid SET operations with no state change, this attribute indicates the number of log records to be added to an active transaction log. A GET operation with neither TA_GRPNO nor TA_TLOGDATA specified returns a count of in-use log records. A GET operation with only TA_GRPNO set will return a count of in use log records with a coordinator group matching the indicated group. A GET operation with only TA_TLOGDATA set ("") will return a count of in use log records and populate arrays of TA_TLOGDATA and TA_GRPNO attribute values corresponding to the in use log records. A GET operation with both TA_GRPNO and TA_TLOGDATA set ("") will return a count of in use log records with a coordinator group matching the indicated group and populate arrays of TA_TLOGDATA and TA_GRPNO attribute values corresponding to the in use log records.

TA TLOGINDEX: 0 <= num

Index of the first object specific attribute values (TA_GRPNO and TA_TLOGDATA) corresponding to this object.

TA_GRPNO: 1 <= num < 30,000

Transaction coordinator's group number.

TA_TLOGDATA: string[1..256]

Formatted transaction log entry. This attribute value should not be interpreted directly. Rather, it should be used solely as a means of migrating log records as part of server group migration.

Limitations

None

T TRANSACTION Class Definition

Overview

The $\tau_{\text{TRANSACTION}}$ class represents run-time attributes of active transactions within the application.

Attribute Table

Table 69 TM_MIB(5): T_TRANSACTION Class Definition Attribute Table

Attribute ¹	Type	Permissions	Values	Default
TA_COORDLMID(k)	string	RRR	LMID	N/A
TA_LMID(k)	string	RRR	LMID	N/A
TA_TPTRANID(*)	string	RRR	string[178]	N/A
TA_XID(*)	string	RRR	string[178]	N/A
TA_STATE(k)	string	R-XR-XR	GET: "{ACT ABY ABD COM REA DEC SUS}"	N/A
			SET: "ABD"	N/A
TA_TIMEOUT	long	RRR	1 <= num	N/A
TA_GRPCOUNT	long	RRR	1 <= num	N/A
TA_GRPINDEX	long	RRR	$0 \le num$	N/A
TA_GRPNO	long	RRR	$1 \le num \le 30,000$	(2)
TA_GSTATE	long	R-XR-XR	GET: "PREP PABT PCOM"	N/A
			SET:"{HCO HAB}"	N/A

⁽k)-GET key field

Attribute Semantics

TA_COORDLMID: LMID

Logical machine identifier of the server group responsible for coordinating the transaction.

^{(*)—}GET/SET key, one or more required for SET operations

¹ All attributes in the T_TRANSACTION class are local attributes.

 $^{^2}$ One or more TA_GRPNO and TA_GSTATE attribute values may be returned with each object of the T_TRANSACTION class. The attribute values for each of these attributes belonging to the particular object are the TA_GRPCOUNT number of occurrences beginning with the TA_GRPINDEX.

TA_LMID: LMID

Retrieval machine logical machine identifier. Note that transaction attributes are primarily kept local to a site and coordinated via common transaction identifiers by transaction management servers (TMSs).

TA_TPTRANID: string[1..78]

Transaction identifier as returned from tpsuspend() mapped to a string representation. The data in this field should not be interpreted directly by the user except for equality comparison.

TA_XID: string[1..78]

Transaction identifier as returned from tx_info() mapped to a string representation. The data in this field should not be interpreted directly by the user except for equality comparison.

TA_STATE:

GET: "{ACTive | ABortonlY | ABorteD | COMcalled | REAdy | DECided | SUSpended}"

A GET operation will retrieve run-time information for the selected T_TRANSACTION object(s). The following states indicate the meaning of a TA_STATE returned in response to a GET request. Note that distinct objects pertaining to the same global transaction (equivalent transaction identifiers) may indicate differing states. In general, the state indicated on the coordinator's site (TA_COORDLMID) indicates the true state of the transaction. The exception is when a non-coordinator site notices a condition that transitions the transaction state to ABortonly. This transition will eventually be propagated to the coordinator site and result in the rollback of the transaction, but this change may not be immediately reflected on the coordinator site. All states are ACTive equivalent for the purpose of determining permissions.

PREPrepare	Indicates that the transaction group contains servers that have called xa_end (TMSUSPEND) during the course of transactional work and that commit processing is beginning. This state will exist until either all servers that called xa_end (TMSUSPEND) have caused a call to xa_end (TMSUCESS), at which point the group state will become READy, or until one of the target servers does a rollback of the transaction at which point the group state will become either PostABorT or ABorteD.
PostABorT	Indicates that a server called xa_end (TPFAIL) and that the TMS has not yet called xa_rollback(). (that is, that other servers that had called xa_end (TMSUSPEND) are being notified by the TMS in order to clean up their associated CORBA objects.
PostCOMmit	Not yet implemented.

SET: "{ABorteD}"

A SET operation will update run-time information for the selected T_TRANSACTION object. The following states indicate the meaning of a TA_STATE set in a SET request. States not listed may not be set.

Modify an existing T_TRANSACTION object. This combination is allowed only when in the REAdy state and only for the purpose of updating an individual group's state (see TA_GSTATE below). Successful return leaves the object state unchanged. Abort the T_TRANSACTION object for the application. State change allowed only when in the ACTive, ABortonly, or COMcalled states. Successful return leaves the object in the ABorteD state.

TA_TIMEOUT: 1 <= num

Time left, in seconds, before the transaction will timeout on the retrieval site. Note that this attribute value is returned only when the transaction state (TA_STATE) is ACTIVE.

TA_GRPCOUNT: 1 <= num

Number of groups identified as participants in the transaction by the information returned from the retrieval site.

TA GRPINDEX: 1 <= num

Index of the first group specific attribute values (TA_GRPNO and TA_GSTATE) corresponding to this object.

TA GRPNO: 1 <= num < 30.000

Group number of the participating group.

TA_GSTATE:

GET: "{ACTIVE | ABORTED | READONLY | READY | HCOMMIT | HABORT | DONE}"

A GET operation will retrieve run-time information for the selected

T_TRANSACTION object(s) pertaining to the indicated group. The following states indicate the meaning of a TA_GSTATE returned in response to a GET request. States not listed will not be returned. Note that distinct objects pertaining to the same global transaction (equivalent transaction identifiers) may indicate differing states for individual groups. In general, the state indicated on the group's site indicates the true state of the group's participation in the transaction. The exception is when the coordinator site determines that the transaction should abort and sets each participant group state to ABORTED. This transition will be propagated to the group's site and result in the rollback of the group's work in the transaction but may not be reflected immediately.

-	
ACTive	The transaction is active in the indicated group.
ABorteD	The transaction has been identified for rollback and rollback has been initiated for the indicated group.
ReaDOnly	The group has successfully completed the first phase of two-phase commit and has performed only read operations on the resource manager, thus making it unnecessary to perform the second phase of commit for this group.
REAdy	The group has successfully completed the first phase of two-phase commit and is ready to be committed.
HCOmmit	The group has been heuristically committed. This may or may not agree with the final resolution of the transaction.

HABort	The group has been heuristically rolled back. This may or may not agree with the final resolution of the transaction.
DONe	This group has completed the second phase of the two-phase commit.

SET: "{HCOmmit | HABort}"

A SET operation will update run-time information for the first group in the originating request within the selected T_TRANSACTION object. The following states indicate the meaning of a TA_GSTATE set in a SET request. States not listed may not be set. State transitions are allowed only when performed within the object representing the group's site (TA_LMID).

2200202	transaction. State change allowed only when TA_GSTATE is REAdy, TA_STATE is REAdy, and the indicated group is not on the coordinator's site. Successful return leaves the object in the HCOmmit state.
HABort	Heuristically rollback the group's work as part of the indicated transaction. State change allowed only when TA_GSTATE is ACTIVE OF READY, TA_STATE is READY, and the indicated group is not on the coordinator's site. Successful return leaves the object in the HABORT state.

Heuristically commit the group's work as part of the indicated

Limitations

None.

HCOmmit

T_ULOG Class Definition

Overview

The T_ULOG class represents run-time attributes of userlog() files within an application.

Attribute Table

Table 70 TM_MIB(5): T_ULOG Class Definition Attribute Table

Attribute ¹	Туре	Permissions	Values	Default
TA_LMID(k)	string	RRR	LMID	(2)
TA_PMID(x)	string	RRR	string[130]	(2)
TA_MMDDYY(k)	long	RRR	mmddyy	Current date
TA_STATE	string	RRR	GET: "ACT"	N/A
			SET: N/A	N/A
TA_ULOGTIME(k)	long	RRR	hhmmss	000000
TA_ENDTIME(k)	long	KKK	hhmmss	235959
TA_ULOGLINE(k)	long	RRR	1 <= num	1
TA_ULOGMSG(x)	string	RRR	string[1256]	N/A
TA_TPTRANID(k)	string	RRR	string[178]	N/A
TA_XID(k)	string	RRR	string[178]	N/A
TA_PID(k)	long	RRR	1 <= num	N/A
TA_THREADID	integer	rrr	$0 \le num$	NA
TA_CONTEXTID(k)	long	rrr	-2 <= num < 30,000	N/A
TA_SEVERITY(x)	string	RRR	string[130]	N/A
TA_ULOGCAT(x)	string	RRR	string[130]	N/A
TA_ULOGMSGNUM(k)	long	RRR	1 <= num	N/A
TA_ULOGPROCNM(x)	string	RRR	string[130]	N/A
(k)—GET key field (x)—regular expression	GET key fiel	d		

¹ All attributes in the T_ULOG class are local attributes.

² TA_LMID is a required field used by the system to determine which application log file should be accessed. It is not used to restrict returned records to only those generated from processes running on the indicated machine. In cases where multiple machines share a log file via a networked filesystem, multiple TA_LMID values may be returned even though a specific value has been provided as a *key* field. For the same reasons, TA_PMID is not considered in directing the request to a particular machine, but is used in determining which records should be returned. In this capacity, it may be useful to leverage TA_PMID as a regular expression key field.

Attribute Semantics

TA LMID: LMID

Retrieval machine logical machine identifier.

TA_PMID: string[1..30]

Physical machine identifier.

TA_MMDDYY: mmddyy

Date of user log file found or to be accessed.

TA_STATE:

GET: "{ACTive}"

A GET operation will retrieve run-time information for the selected T_ULOG object(s). The following states indicate the meaning of a TA_STATE returned in response to a GET request.

ACTive The object returned reflects an existing user log file on the indicated logical machine.

SET:

SET operations are not permitted on this class.

TA ULOGTIME: hhmmss

The time of the user log message represented by this object. The value of this attribute is formed by multiplying the hour by 10,000, adding to that the minute multiplied by 100, and finally adding in the seconds. When used as a key field, this attribute represents the start of the time range to be accessed for messages.

TA ENDTIME: hhmmss

The latest time to be considered in a GET operation when accessing this userlog file.

TA_ULOGLINE: 1 <= num

The line number of the user log message returned/requested within the user log file. When used as a key field for retrieval, this value indicates the starting line within the log file.

TA_ULOGMSG: string[1..256]

The entire text of the user log message as it appears in the user log file.

TA_TPTRANID: string[1..78]

Transaction identifier as returned from tpsuspend(). The data in this field should not be interpreted directly by the user except for equality comparison. Messages not associated with transactions will retrieve a 0-length string as the value for this attribute.

TA_XID: string[1..78]

Transaction identifier as returned from tx_info(). The data in this field should not be interpreted directly by the user except for equality comparison. Messages not associated with transactions will retrieve a 0-length string as the value for this attribute.

TA PID: 1 <= num

Process identifier of the client or server that generated the user log message.

TA_THREADID: $0 \le num$

Identifier for the thread that wrote this user log message.

TA_CONTEXTID: $-2 \le num \le 30,000$

Identifier for this particular application association.

TA_SEVERITY: string[1..30]

Severity of message, if any.

TA_ULOGCAT: string[1..30]

Catalog name from which the message was derived, if any.

TA_ULOGMSGNUM: 1 <= num

Catalog message number, if the message was derived from a catalog.

TA_ULOGPROCNM: string[1..30]

Process name of the client or server that generated the user log message.

Limitations

Retrievals may be done only if the associated T_MACHINE object is also ACTive.

Retrievals for this class must be directed, that is, the TA_LMID attribute must be specified.

Retrievals of log records written by Workstation clients are available only if the log file used by

the client is shared with one of the machines defined in the T_MACHINE class for the application. Otherwise, these log records are unavailable through this class.

Retrievals on this class which cannot be completely satisfied will always return a TA_MORE value of 1 indicating only that more information may be available for the originating request.

TM_MIB(5) Additional Information

Diagnostics

There are two general types of errors that may be returned to the user when interfacing with TM_MIB(5). First, any of the three ATMI verbs (tpcall(), tpgetrply(), and tpdequeue()) used to retrieve responses to administrative requests may return any error defined for them. These errors should be interpreted as described on the appropriate reference pages.

If, however, the request is successfully routed to a system service capable of satisfying the request and that service determines that there is a problem handling the request, failure may be returned in the form of an application level service failure. In these cases, tpcall() and tpcall() will return an error with tpgetrply() set to TPESVCFAIL and return a reply message containing the original request along with TA_ERROR, TA_STATUS, and TA_BADFLD fields further qualifying the error as described below. When a service failure occurs for a request forwarded to the system through the TMQFORWARD(5) server, the failure reply message will be enqueued to the failure queue identified on the original request (assuming the -d option was specified for TMQFORWARD).

When a service failure occurs during processing of an administrative request, the FML32 field TA_STATUS is set to a textual description of the failure, and the FML32 field TA_ERROR is set to indicate the cause of the failure as indicated below. All error codes are guaranteed to be negative.

other

Other error return codes generic to any component MIB are specified in the MIB (5) reference page. These error codes are guaranteed to be mutually exclusive with any TM_MIB (5) specific error codes defined here.

The following diagnostic codes are returned in TA_ERROR to indicate successful completion of an administrative request. These codes are guaranteed to be non-negative.

other

Other return codes generic to any component MIB are specified in the MIB(5) reference page. These return codes are guaranteed to be mutually exclusive with any TM_MIB(5) specific return codes defined here.

Interoperability

The header files and field tables defined in this reference page are available on Oracle Tuxedo release 6.1 and later. Fields defined in these headers and tables will not be changed from release to release. New fields may be added which are not defined on the older release site. Access to the AdminAPI is available from any site with the header files and field tables necessary to build a request.

If sites of differing releases, both greater than or equal to Oracle Tuxedo release 6.1, are interoperating, information on the older site is available for access and update as defined in the MIB reference page for that release and may be a subset of the information available in the later release.

Portability

The existing FML32 and ATMI functions necessary to support administrative interaction with Oracle Tuxedo system MIBs, as well as the header file and field table defined in this reference page, are available on all supported native and workstation platforms.

Examples

This section contains a sequence of code fragments that configure, activate, query, and deactivate a two node application using both <code>tpadmcall()</code> and <code>tpcall()</code>. Variable names are used in places where reasonable values for a local environment are required, for example, <code>TUXCONFIG</code> is a two element array of character pointers with each element identifying the full pathname of the <code>TUXCONFIG</code> file on that machine.

Field Tables

The field table tpadm must be available in the environment to have access to attribute field identifiers. This can be done at the shell level as follows:

```
$ FIELDTBLS=tpadm
$ FLDTBLDIR=${TUXDIR}/udataobj
$ export FIELDTBLS FLDTBLDIR
```

Header Files

The following header files are included.

```
#include <atmi.h>
#include <fml32.h>
#include <tpadm.h>
```

Libraries

```
${TUXDIR}/lib/libtmib.a, ${TUXDIR}/lib/libqm.a,
${TUXDIR}/lib/libtmib.so.<rel>,
${TUXDIR}/lib/libtmib.lib
```

The libraries must be linked manually when using buildclient. The user must use: -L\${TUXDIR}/lib -ltmib -lqm

Initial Configuration

The following code creates and populates an FML32 buffer that is then passed to tpadmcall() for processing. This example also shows interpretation of tpadmcall() return codes. The request shown creates the initial configuration for the application.

```
/* Allocate and initialize the buffer */
ibuf = (FBFR32 *)tpal loc("FML32", NULL, 4000);
obuf = (FBFR32 *)tpalloc("FML32", NULL, 4000);
/* Set MIB(5) attributes defining request type */
Fchg32(ibuf, TA_OPERATION, 0, "SET", 0);
Fchg32(ibuf, TA_CLASS, 0, "T_DOMAIN", 0);
Fchg32(ibuf, TA_STATE, 0, "NEW", 0);
/* Set TM_MIB(5) attributes to be set in T_DOMAIN class object */
Fchq32(ibuf, TA_OPTIONS, 0, "LAN, MIGRATE", 0);
Fchq32(ibuf, TA_IPCKEY, 0, (char *)&ipckey, 0);
Fchg32(ibuf, TA_MASTER, 0, "LMID1", 0);
Fchg32(ibuf, TA_MODEL, 0, "MP", 0);
/* Set TM MIB(5) attributes for TA MASTER T_MACHINE class object */
Fchg32(ibuf, TA_LMID, 0, "LMID1", 0);
Fchg32(ibuf, TA_PMID, 0, pmid[0], 0);
Fchg32(ibuf, TA_TUXCONFIG, 0, tuxconfig[0], 0);
Fchg32(ibuf, TA_TUXDIR, 0, tuxdir[0], 0);
Fchg32(ibuf, TA_APPDIR, 0, appdir[0], 0);
Fchg32(ibuf, TA_ENVFILE, 0, envfile[0], 0);
Fchg32(ibuf, TA_ULOGPFX, 0, ulogpfx[0], 0);
Fchq32(ibuf, TA_BRIDGE, 0, "/dev/tcp", 0);
Fchg32(ibuf, TA_NADDR, 0, naddr[0], 0);
Fchg32(ibuf, TA_NLSADDR, 0, nlsaddr[0], 0);
/* Perform the action via tpadmcall() */
if (tpadmcall(ibuf, obuf, 0) 0) {
fprintf(stderr, "tpadmcall failed: %s\n", tpstrerror(tperrno));
```

```
/* Additional error case processing */
}
```

Add Second Machine

The following code reuses the buffers allocated in the previous section to build a request buffer. The request shown below adds a second machine to the configuration established earlier.

```
/* Clear the request buffer */ Finit32(ibuf, Fsizeof32(ibuf));
/* Set MIB(5) attributes defining request type */
Fchg32(ibuf, TA_OPERATION, 0, "SET", 0);
Fchq32(ibuf, TA_CLASS, 0, "T_MACHINE", 0);
Fchg32(ibuf, TA_STATE, 0, "NEW", 0);
/* Set TM_MIB(5) attributes to be set in T_MACHINE class object */
Fchg32(ibuf, TA_LMID, 0, "LMID2", 0);
Fchg32(ibuf, TA_PMID, 0, pmid[1], 0);
Fchg32(ibuf, TA_TUXCONFIG, 0, tuxconfig[1], 0);
Fchg32(ibuf, TA_TUXDIR, 0, tuxdir[1], 0);
Fchg32(ibuf, TA_APPDIR, 0, appdir[1], 0);
Fchg32(ibuf, TA_ENVFILE, 0, envfile[1], 0);
Fchg32(ibuf, TA_ULOGPFX, 0, ulogpfx[1], 0);
Fchg32(ibuf, TA_BRIDGE, 0, "/dev/tcp", 0);
Fchg32(ibuf, TA_NADDR, 0, naddr[1], 0);
Fchg32(ibuf, TA_NLSADDR, 0, nlsaddr[1], 0);
tpadmcall(...) /* See earlier example for detailed error processing */
```

Make Second Machine Backup Master

The existing buffers are again reused to identify the newly configured second machine as the backup master site for this application.

```
/* Clear the request buffer */ Finit32(ibuf, Fsizeof32(ibuf));
/* Set MIB(5) attributes defining request type */
Fchg32(ibuf, TA_OPERATION, 0, "SET", 0);
Fchg32(ibuf, TA_CLASS, 0, "T_DOMAIN", 0);
/* Set TM_MIB(5) T_DOMAIN attributes changing *
Fchg32(ibuf, TA_MASTER, 0, "LMID1,LMID2", 0);
```

```
tpadmcall(...); /* See earlier example for detailed error processing */
```

Add Two Server Groups

Reuse the buffers to generate two requests, each adding one server group to the configured application. Note how the second request simply modifies the necessary fields in the existing input buffer.

```
/* Clear the request buffer */ Finit32(ibuf, Fsizeof32(ibuf));

/* Set MIB(5) attributes defining request type */
Fchg32(ibuf, TA_OPERATION, 0, "SET", 0);
Fchg32(ibuf, TA_CLASS, 0, "T_GROUP", 0);
Fchg32(ibuf, TA_STATE, 0, "NEW", 0);

/* Set TM_MIB(5) attributes defining first group */
Fchg32(ibuf, TA_SRVGRP, 0, "GRP1", 0);
Fchg32(ibuf, TA_GRPNO, 0, (char *)&grpno[0], 0);
Fchg32(ibuf, TA_LMID, 0, "LMID1,LMID2", 0);

tpadmcall(...); /* See earlier example for detailed error processing */

/* Set TM_MIB(5) attributes defining second group */
Fchg32(ibuf, TA_SRVGRP, 0, "GRP2", 0);
Fchg32(ibuf, TA_GRPNO, 0, (char *)&grpno[1], 0);
Fchg32(ibuf, TA_LMID, 0, "LMID2,LMID1", 0);

tpadmcall(...); /* See earlier example for detailed error processing */

tpadmcall(...); /* See earlier example for detailed error processing */
```

Add One Server Per Group

Reuse the allocated buffers to add one server per group to the configured application.

```
/* Clear the request buffer */ Finit32(ibuf, Fsizeof32(ibuf));
/* Set MIB(5) attributes defining request type */
Fchg32(ibuf, TA_OPERATION, 0, "SET", 0);
Fchg32(ibuf, TA_CLASS, 0, "T_SERVER", 0);
Fchg32(ibuf, TA_STATE, 0, "NEW", 0);
```

```
/* Set TM_MIB(5) attributes defining first server */
Fchg32(ibuf, TA_SRVGRP, 0, "GRP1", 0);
Fchg32(ibuf, TA_SRVID, 0, (char *)&srvid[0], 0);
Fchg32(ibuf, TA_SERVERNAME, 0, "ECHO", 0)

tpadmcall(...); /* See earlier example for detailed error processing */
/* Set TM_MIB(5) attributes defining second server */
Fchg32(ibuf, TA_SRVGRP, 0, "GRP2", 0);
Fchg32(ibuf, TA_SRVID, 0, (char *)&srvid[1], 0);

tpadmcall(...); /* See earlier example for detailed error processing */
```

Add Routing Criteria

Add a routing criteria definition. Note that routing criteria may be dynamically added to a running application using a similar operation via the tpcall() interface.

```
/* Clear the request buffer */ Finit32(ibuf, Fsizeof32(ibuf));

/* Set MIB(5) attributes defining request type */
Fchg32(ibuf, TA_OPERATION, 0, "SET", 0);
Fchg32(ibuf, TA_CLASS, 0, "T_ROUTING", 0);
Fchg32(ibuf, TA_STATE, 0, "NEW", 0);

/* Set TM_MIB(5) attributes defining routing criteria */
Fchg32(ibuf, TA_ROUTINGNAME, 0, "ECHOROUTE", 0);
Fchg32(ibuf, TA_BUFTYPE, 0, "FML", 0);
Fchg32(ibuf, TA_FIELD, 0, "LONG_DATA", 0);
Fchg32(ibuf, TA_RANGES, 0, "MIN-100:GRP1,100-MAX:GRP2", 26);

tpadmcall(...); /* See earlier example for detailed error processing */
```

Add Service Definition

Define a service object that maps the advertised service name to the routing criteria defined above.

```
/* Clear the request buffer */ Finit32(ibuf, Fsizeof32(ibuf));
/* Set MIB(5) attributes defining request type */
```

```
Fchg32(ibuf, TA_OPERATION, 0, "SET", 0);
Fchg32(ibuf, TA_CLASS, 0, "T_SERVICE", 0);
Fchg32(ibuf, TA_STATE, 0, "NEW", 0);

/* Set TM_MIB(5) attributes defining service entry */
Fchg32(ibuf, TA_SERVICENAME, 0, "ECHO", 0);
Fchg32(ibuf, TA_ROUTINGNAME, 0, "ECHOROUTE", 0);

tpadmcall(...); /* See earlier example for detailed error processing */
```

Activate Master Site Admin

Activate the master site administrative processes (DBBL, BBL, Bridge) by setting the T_DOMAIN class object state to ACTIVE.

```
/* Clear the request buffer */ Finit32(ibuf, Fsizeof32(ibuf));

/* Set MIB(5) attributes defining request type */
Fchg32(ibuf, TA_OPERATION, 0, "SET", 0);
Fchg32(ibuf, TA_CLASS, 0, "T_DOMAIN", 0);
Fchg32(ibuf, TA_STATE, 0, "ACT", 0);

tpadmcall(...); /* See earlier example for detailed error processing */
```

Switch to Active Application Administration

Now that the application is active, we need to join the application and make our AdminAPI requests via the tpcall() interface.

```
/* Now that the system is active, join it as the administrator */ tpinfo =
(TPINIT *)tpalloc("TPINIT", NULL, TPINITNEED(0));
sprintf(tpinfo->usrname, "appadmin");
sprintf(tpinfo->cltname, "tpsysadm");
if (tpinit(tpinfo) < 0) {
  fprintf(stderr, "tpinit() failed: %s\n", tpstrerror(tperrno));
  /* Additional error case processing */
}

/* Reinitialize buffers as typed buffers */
Finit32(ibuf, Fsizeof32(ibuf));
Finit32(obuf, Fsizeof32(obuf));</pre>
```

Activate Rest of Application

Activate the remaining portions of the application. Note that the administrative user may request unsolicited notification messages be sent just before and just after the attempted boot of each server by setting the TMIB_NOTIFY flag in the TA_FLAGS attribute of the request. This example shows handling of an error return from tpcall().

```
/* Clear the request buffer */ Finit32(ibuf, Fsizeof32(ibuf));
/* Set MIB(5) attributes defining request type */
Fchq32(ibuf, TA OPERATION, 0, "SET", 0);
Fchq32(ibuf, TA_CLASS, 0, "T_MACHINE", 0);
Fchg32(ibuf, TA_STATE, 0, "RAC", 0);
/* Set TM MIB(5) attributes identifying machine */
Fchg32(ibuf, TA_LMID, 0, "LMID1", 0);
/* Invoke the /AdminAPI and interpret results */
if (tpcall(".TMIB", (char *)ibuf, 0, (char **)&obuf, &olen, 0) < 0) {
fprintf(stderr, "tpcall failed: %s\n", tpstrerror(tperrno));
if (tperrno == TPESVCFAIL) {
Fget32(obuf, TA_ERROR, 0, (char *)&ta_error, NULL);
ta_status = Ffind32(obuf, TA_STATUS, 0, NULL);
fprintf(stderr, "Failure: %ld, %s\n",
ta_error, ta_status);
/* Additional error case processing */
```

Query Server Status

Generate a query on the status of one of the activated servers.

```
/* Clear the request buffer */ Finit32(ibuf, Fsizeof32(ibuf));
/* Set MIB(5) attributes defining request type */
Fchg32(ibuf, TA_OPERATION, 0, "GET", 0);
Fchg32(ibuf, TA_CLASS, 0, "T_SERVER", 0);
flags = MIB_LOCAL;
Fchg32(ibuf, TA_FLAGS, 0, (char *)&flags, 0);
```

```
/* Set TM_MIB(5) attributes identifying machine */
Fchg32(ibuf, TA_SRVGRP, 0, "GRP1", 0);
Fchg32(ibuf, TA_SRVID, 0, (char *)&srvid[0], 0);
tpcall(...); /* See earlier example for detailed error processing */
```

Deactivate Application

Deactivate the application by setting the state of each machine to INACTIVE. Note that the TMIB_NOTIFY flag could be used with this operation also.

```
/* Clear the request buffer */ Finit32(ibuf, Fsizeof32(ibuf));
 /* Shutdown Remote Machine First */
 /* Set MIB(5) attributes defining request type */
Fchg32(ibuf, TA_OPERATION, 0, "SET", 0);
Fchg32(ibuf, TA_CLASS, 0, "T_MACHINE", 0);
Fchg32(ibuf, TA_LMID, 0, "LMID2", 0);
Fchq32(ibuf, TA_STATE, 0, "INA", 0);
 tpcall(....); /* See earlier example for detailed error processing */
 /* And now application servers on master machine *
 flags = TMIB_APPONLY;
 Fchg32(ibuf, TA_FLAGS, 0, (char *)&flags, 0);
 Fchg32(ibuf, TA_LMID, 0, "LMID1", 0);
 tpcall(...); /* See earlier example for detailed error processing */
 /* Terminate active application access */
 tpterm();
 /* Finally, shutdown the master admin processes */
Finit32(ibuf, Fsizeof32(ibuf));
Fchg32(ibuf, TA_OPERATION, 0, "SET", 0);
Fchg32(ibuf, TA_CLASS, 0, "T_DOMAIN", 0);
Fchg32(ibuf, TA_STATE, 0, "INA", 0);
 tpadmcall(...); /* See earlier example for detailed error processing */
```

Files

```
${TUXDIR}/include/tpadm.h, ${TUXDIR}/udataobj/tpadm
```

See Also

```
tpacall(3c), tpalloc(3c), tpcall(3c), tpdequeue(3c), tpenqueue(3c),
tpgetrply(3c), tprealloc(3c), Introduction to FML Functions, Fadd, Fadd32(3fml),
Fchg, Fchg32(3fml), Ffind, Ffind32(3fml), MIB(5), WS_MIB(5)
```

Setting Up an Oracle Tuxedo Application

Administering an Oracle Tuxedo Application at Run Time

Programming an Oracle Tuxedo ATMI Application Using C

Programming an Oracle Tuxedo ATMI Application Using FML

TMFFNAME(5)

Synopsis

Server that runs the FactoryFinder and supporting NameManager services.

Syntax

Description

TMFFNAME is a server provided by Oracle Tuxedo that runs the FactoryFinder and supporting NameManager services which maintain a mapping of application-supplied names to object references.

Parameters

```
-A Advertise all services built into the server

-F FactoryFinder service

-N Slave NameManager service; this is the default.

-M Master NameManager service

-f filename Location of FactoryFinder import/export file
```

The FactoryFinder service is a CORBA-derived service that provides client applications with the ability to find application factories that correspond to application-specified search criteria. Consult the *Oracle Tuxedo CORBA Programming Reference* for a complete description on the FactoryFinder API and *Creating CORBA Server Applications* for a description of registering and unregistering factories. The FactoryFinder service is the "default" service if no services are specified in the **CLOPT**.

The NameManager service is an Oracle Tuxedo-specific service that maintains a mapping of application-supplied names to object references. One usage of this service is to maintain the application factory name-to-object reference list. The NameManager service can be booted with

an -M option that designates a Master role. If the -M option is not specified, the NameManager is assumed to be a Slave. Slave NameManagers obtain updates from the Master. Only one Master NameManager can be specified in an application.

The master NameManager can be configured to make factory objects residing in remote domains accessible in the local domain. It can also be configured to make factory objects residing in the local domain accessible from remote domains. Either or both of these configuration options can be specified in the FactoryFinder Domains configuration file, factory_finder.ini.

The location of the factory_finder.ini file is specified with the -f command-line option for the master NameManager. If the -f option is specified and the factory_finder.ini file is not found, the initialization of the master NameManager fails. If the -f option is not specified, only locally registered factory objects are accessible to the local application, and none of the local factory objects are accessible to applications in remote domains.

Note: It is possible to boot one or more TMFFNAME processes running the same service. To provide increased reliability, at least two NameManager services must be configured, preferably on different machines.

Interoperability

The TMFFNAME servers run on Oracle Tuxedo version 4.0 software and later.

Notes

If there are less than two NameManager services configured in the application's <code>UBBCONFIG</code> (TMFFNAME -N), the server terminates itself during boot and writes an error message to the user log.

If a Master NameManager service is not configured in the application's UBBCONFIG file and is running when a Slave NameManager service starts, the server terminates itself during boot and writes an error message to the user log. Additionally, if the Master is down, registration and unregistration of factories is disabled until the Master restarts.

If a TMSYSEVT server is not configured in the application's UBBCONFIG file and is not running when a NameManager service is being started, the server terminates itself during boot and writes an error message to the user log.

If a NameManager service is not configured in the application's UBBCONFIG file and a FactoryFinder service is being started, the server terminates itself during boot and writes an error message to the user log.

If running an MP configuration, all name managers (TMFFNAME -N) should configured to boot before any slave event service servers (TMSYSEVT -S). The master TMSYSEVT must still be booted

before any name managers. If slave TMSYSEVT booted before name managers, a slave name manager could miss update events sent by the master name manager, this can result in some clients seeing NoFactory exceptions when trying to find a factory, or the factory finder returning a factory object which is no longer registered (resulting in NO_IMPLEMENT or other exceptions when invoked on), or unexpected load balancing behavior.

If a slave name manager was shutdown and boot again, and if any customer written CORBA servers that register (or unregister) a factory are booting (or shutting down), then either boot (or shutdown) the customer written servers first or wait for the longest polling interval set on all the slave TMSYSEVT's. Default for those with no -p option is 30 seconds.

Example

See Also

factory_finder.ini(5), TMSYSEVT(5), UBBCONFIG(5), userlog(3c), "TP Framework" in Oracle Tuxedo CORBA Programming Reference.

TMIFRSVR(5)

Name

The Interface Repository server

Synopsis

```
TMIFRSVR SRVGRP="identifier" SRVID="number" RESTART=Y GRACE=0 CLOPT="[servopts options] -- [-f repository_file_name]"
```

Description

The TMIFRSVR server is a server provided by Oracle for accessing the Interface Repository. The API is a subset of the CORBA-defined Interface Repository API. For a description of the Interface Repository API, see *Oracle Tuxedo CORBA Programming Reference*.

Parameter

```
[-f repository_file_name]
```

Interface Repository filename. This file must have been generated previously using the idl2ir command. If this parameter is not specified, the default repository filename repository.ifr located in the application directory (APPDIR) for the machine is used. If the repository file cannot be read, the server fails to boot.

Examples

```
*SERVERS

#This server uses the default repository TMIFRSVR

SRVGRP="IFRGRP" SRVID=1000 RESTART=Y GRACE=0

#This server uses a non-default repository TMIFRSVR

SRVGRP="IFRGRP" SRVID=1001 RESTART=Y GRACE=0

CLOPT="-- -f /nfs/repository.ifr"
```

See Also

```
ir2id1(1), UBBCONFIG(5), servopts(5)
```

TMMETADATA(5)

Name

TMMETADATA - Tuxedo service metadata repository server

Synopsis

```
TMMETADATA SRVGRP="identifier" SRVID="number"

CLOPT="[-A] [servopts options] -- -f repository_file [-r] [-o filename]
```

Description

TMMETADATA is a Tuxedo system server that processes requests to retrieve and/or update Tuxedo service metadata repository information.

TMMETADATA provides and supports just one service, .TMMETAREPOS, which uses FML32 input and output buffers similar to those used by the Tuxedo MIB. The TMMETADATA FML32 buffer format is described in MIB(5).

Note: Metadata information retrieval and updating are handled through a service independent from .TMIB in order to avoid burdening the BBL with metadata request processing overhead since the metadata repository is stored separately from the Tuxedo configuration.

The CLOPT option is a string of command link options that is passed to TMMETADATA when it is booted. The following run-time parameters are recognized by TMMETADATA:

- -f
 This option is mandatory and specifies the location of the metadata *repository_file*.
- If this option is specified, TMMETADATA only allows retrieve information requests from the metadata repository and disallows any metadata repository update requests. The TMMETADATA default permissions setting is read/write.
- Used for Service Contract Discovery. This option specifies the name of the text file to store recognized pattern. When set, patterns are output to this file instead of to the metadata repository. If TMMETDATA is "read only" using "-r", "-o"must be specified if service contract discovery is required. The file format is compliant with metadata repository input file specifications.

For more information, see Configuring Service Contract Discovery in the Oracle SALT Administration Guide.

Limitation

Because TMMETADATA provides only one service, .TMMETAREPOS, multiple TMMETADATA servers running on a particular Tuxedo domain must all be configured for the same permission access. That is, they either should all be read only or they should all be read and write.

Each TMMETADATA server must be configured to access the same metadata repository file or an exact copy of the file to provide consistent request results. Therefore, it is strongly recommended that a stable version of the metadata repository is made available for multiple TMMETADATA server access.

Interoperability

TMMETADATA must run on a Tuxedo 9.0 release or later.

Tuxedo Jolt Repository

If invoked on a Tuxedo Jolt repository file with the -r option, TMMETADATA can read and return records from that file just as it would for a Tuxedo metadata repository file.

If invoked on a Tuxedo Jolt repository file without the -r option, TMMETADATA fails upon server initialization.

Example(s)

Listing 6 Single TMMETADATA Server Configuration

```
*SERVERS
```

```
TMMETADATA SRVGRP=ADMIN1 SRVID=137 RESTART=Y MAXGEN=5

GRACE=3600 CLOPT="-A -- -f /usr/tuxadmin/METAREPOS"
```

Listing 7 Multiple TMMETADATA Server Configuration

```
*SERVERS

TMMETADATA SVRGRP=ADMIN1 SVRID=101 RESTART=N

CLOPT="-A -- -f /usr/tuxadmin/metarepos1 -r"

TMMETADATA SVRGRP=ADMIN1 SVRID=102 RESTART=Y MAXGEN=5

GRACE=3600 CLOPT="-A -- -f /usr/tuxadmin/metarepos1 -r"

TMMETADATA SVRGRP=ADMIN1 SVRID=103 RESTART=Y MAXGEN=5

GRACE=3600 CLOPT="-A -- -f /usr/tuxadmin/metarepos1 -r"
```

See Also

tpgetrepos(3c), tpsetrepos(3c), MIB(5).

Configuring Service Contract Discovery

in the Oracle SALT Administration Guide

TMQFORWARD(5)

Name

TMQFORWARD—Message Forwarding server

Synopsis

```
TMQFORWARD SRVGRP="identifier" SRVID="number" REPLYQ=N CLOPT="
[-A] [servopts options] -- -q queuename[,queuename...]
[-t trantime] [-i idletime] [-b timeout] [-e] [-d] [-n] [-f delay] "
```

Description

The message forwarding server is an Oracle Tuxedo system-supplied server that forwards messages that have been stored using tpenqueue() for later processing. The application administrator enables automated message processing for the application servers by specifying this server as an application server in the SERVERS section.

The location, server group, server identifier and other generic server related parameters are associated with the server using the already defined configuration file mechanisms for servers. The following is a list of additional command-line options that are available for customization.

```
-q queuename[,queuename...]
```

Used to specify the names of one or more queues/services for which this server forwards messages. Queue and service names are strings limited to 127 characters. This option is required.

-t trantime

Used to indicate the transaction timeout value used on tpbegin() for transactions that dequeue messages and forward them to application servers. If not specified, the default is 60 seconds.

-i idletime

Used to indicate the amount of time (in seconds) that the server remains idle after draining the queue(s) that it is reading. A negative value indicates an amount of time in milliseconds. For example if you specify -i -10, the idle time will be 10 milliseconds.

If a value of zero is specified, the server will read the queue(s) continually, which can be inefficient if the queues do not continually have messages. If no value is specified, the default is 30 seconds.

-b timeout

-e

Used to limit nontransaction block waiting time, in seconds, for a forwarded service to complete. The -b option can only be used with the -f option.

Used to cause the server to exit if it finds no messages on the queue(s). This, combined with the threshold command associated with the queue(s), can be used to start and stop the TMQFORWARD server in response to fluctuations of messages that are enqueued.

Used to cause messages that result in service failure and have a reply message (non-zero in length) to be deleted from the queue after the transaction is rolled back. That is, the original request message is deleted from the queue—not put back on the queue—if the service fails *and* a reply message (non-zero in length) is received from the server.

The reply message is enqueued to the failure queue, if one is associated with the message and the queue exists. If the message is to be deleted at the same time as the retry limit configured for the queue is reached, the original request message is put into the error queue.

-n
Used to cause messages to be sent using the TPNOTRAN flag. This flag allows for forwarding to server groups that are not associated with a resource manager.

-f delay

Used to cause the server to forward the message to the service instead of using tpcall. The message is sent such that a reply is not expected from the service. The TMQFORWARD server does not block waiting for the reply from the service and can continue processing the next message from the queue. To throttle the system such that TMQFORWARD does not flood the system with requests, the <code>delay</code> numeric value can be used to indicate a delay, in seconds, between processing requests; use zero for no delay.

Messages are sent to a server providing a service whose name matches the queue name from which the message is read. The message priority is the priority specified when the message is enqueued, if set. Otherwise, the priority is the priority for the service, as defined in the configuration file, or the default (50).

Messages are dequeued and sent to the server within a transaction. If the service succeeds, the transaction is committed and the message is deleted from the queue. If the message is associated with a reply queue, any reply from the service is enqueued to the reply queue, along with the returned tpurcode. If the reply queue does not exist, the reply is dropped.

An application may be able to specify the quality of service for a reply to a message when the original message is enqueued. If a reply quality of service is not specified, the default delivery policy specified for the reply queue is used. Note that the default delivery policy is determined when the reply to a message is enqueued. That is, if the default delivery policy of the reply queue is modified between the time that the original message is enqueued and the reply to the message is enqueued, the policy used is the one in effect when the reply is finally enqueued.

If the service fails, the transaction is rolled back and the message is put back on the queue, up to the number of times specified by the retry limit configured for the queue. When a message is put back on the queue, the rules for ordering and dequeuing that applied when it was first put on the queue are (in effect) suspended for delay seconds; this opens up the possibility, for example, that a message of a lower priority may be dequeued ahead of the restored message on a queue ordered by priority.

If the -d option is specified, the message is deleted from the queue if the service fails and a reply message is received from the server, and the reply message (and associated tpurcode) are enqueued to the failure queue, if one is associated with the message and the queue exists. If the message is to be deleted at the same time as the retry limit for the queue is reached, the original request message is put into the error queue.

Any configuration condition that prevents TMQFORWARD from dequeuing or forwarding messages will cause the server to fail to boot. These conditions include the following:

- The SRVGRP must have TMSNAME set to TMS_QM.
- OPENINFO must be set to indicate the associated device and queue name.
- The SERVER entry must not be part of an MSSQ set.
- REPLYQ must be set to N.
- The -q option must be specified in the command-line options.
- The server must not advertise any services (that is, the -s option must not be specified).

Handling Application Buffer Types

As delivered, TMQFORWARD handles the standard buffer types provided with the Oracle Tuxedo system. If additional application buffer types are needed, a customized version of TMQFORWARD needs to be built using buildserver(1) with a customized type switch. See the description in Using the ATMI/Q Component.

The files included by the caller should include only the application buffer type switch and any required supporting routines. buildserver is used to combine the server object file,

\$TUXDIR/lib/TMQFORWARD.o, with the application type switch file(s), and link it with the needed Oracle Tuxedo system libraries. The following example provides a sample for further discussion.

buildserver -v -o TMQFORWARD -r TUXEDO/QM -f \${TUXDIR}/lib/TMQFORWARD.o -f
apptypsw.o

The buildserver options are as follows:

-17

Specifies that buildserver should work in verbose mode. In particular, it writes the cocommand to its standard output.

-o name

Specifies the filename of the output load module. The name specified here must also be specified in the SERVERS section of the configuration file. It is recommended that the name TMQFORWARD be used for consistency. The application specific version of the command can be installed in \$APPDIR it is booted instead of the version in \$TUXDIR/bin.

-r TUXEDO/OM

Specifies the resource manager associated with this server. The value TUXEDO/QM appears in the resource manager table located in \$TUXDIR/udataobj/RM and includes the library for the Oracle Tuxedo system queue manager.

-f \$TUXDIR/lib/TMQFORWARD.o

Specifies the object file that contains the TMQFORWARD service and should be specified as the first argument to the -f option.

-f firstfiles

Specifies one or more user files to be included in the compilation and/or link edit phases of buildserver. Source files are compiled using the either the cc command or the compilation command specified through the CC environment variable. These files must be specified after including the TMQFORWARD.o object file. If more than one file is specified, filenames must be separated by white space (space or tab) and the entire list must be enclosed in quotation marks. This option can be specified multiple times.

The -s option must not be specified to advertise services.

Portability

TMQFORWARD is supported as an Oracle Tuxedo system-supplied server on all supported server platforms.

Interoperability

TMQFORWARD may be run in an interoperating application, but it must run on an Oracle Tuxedo release 4.2 or later node.

Examples

```
*GROUPS # For Windows, :myqueue becomes ;myqueue

TMQUEUEGRP LMID=1mid GRPNO=1 TMSNAME=TMS_QM

OPENINFO="TUXEDO/QM:/dev/device:myqueue"

# no CLOSEINFO is required

*SERVERS # recommended values RESTART=Y GRACE=0

TMQFORWARD SRVGRP="TMQUEUEGRP" SRVID=1001 RESTART=Y GRACE=0

CLOPT=" -- -qservice1,service2" REPLYQ=N

TMQUEUE SRVGRP="TMQUEUEGRP" SRVID=1000 RESTART=Y GRACE=0

CLOPT="-s ACCOUNTING:TMQUEUE"
```

See Also

```
buildserver(1), tpdequeue(3c), tpenqueue(3c), servopts(5), TMQUEUE(5),
UBBCONFIG(5)
```

Setting Up an Oracle Tuxedo Application

Programming an Oracle Tuxedo ATMI Application Using C

TMQUEUE(5)

Name

TMQUEUE—Message Queue Manager

Synopsis

```
TMQUEUE

SRVGRP="identifier"

SRVID="number" CLOPT=" [-A][servopts options] -- [-t timeout]"
```

Description

The message queue manager is an Oracle Tuxedo system-supplied server that enqueues and dequeues messages on behalf of programs calling tpenqueue() and tpdequeue(), respectively. The application administrator enables message enqueuing and dequeuing for the application by specifying this server as an application server in the SERVERS section.

The location, server group, server identifier and other generic server related parameters are associated with the server using the already defined configuration file mechanisms for servers. The following additional command-line option is available for customization.

```
-t.timeout
```

Used to indicate the timeout to be used for queuing operations when not in transaction mode (for example, tpenqueue() or tpdequeue() are called when the caller is not in transaction mode or with the TPNOTRAN flag). This value also has an impact on dequeue requests with the TPQWAIT option since the operation will timeout and an error will be sent back to the requester based on this value. If not specified, the default is 30 seconds.

A TMQUEUE server is booted as part of an application to facilitate application access to its associated queue space; a queue space is a collection of queues.

Any configuration condition that prevents the TMQUEUE from enqueuing or dequeuing messages will cause the TMQUEUE to fail at boot time. The SRVGRP must have TMSNAME set to TMS_QM, and must have OPENINFO set to indicate the associated device and queue space name.

Queue Name for Message Submission

The tpenqueue() and tpdequeue() functions take a queue space name as their first argument. This name must be the name of a service advertised by TMQUEUE. By default, TMQUEUE only offers the service "TMQUEUE". While this may be sufficient for applications with only a single queue space, applications with multiple queue spaces may need to have different queue space names. Additionally, applications may wish to provide more descriptive service names that match the

queue space names. Advertising additional service names can be done using the standard server command line option, -s, as shown below in EXAMPLES. An alternative is to hard-code the service when generating a custom TMQUEUE program, as discussed in the following section.

While these methods (the server command line option or a customized server) may be used for static routing of messages to a queue space, dynamic routing may be accomplished using data-dependent routing. In this case, each TMQUEUE server would advertise the same service name(s) but a ROUTING field in the configuration file would be used to specify routing criteria based on the application data in the queued message. The routing function returns a GROUP based on the service name and application typed buffer data, which is used to direct the message to the service at the specified group (note that there can be only one queue space per GROUP, based on the OPENINFO string).

Handling Application Buffer Types

As delivered, TMQUEUE handles the standard buffer types provided with Oracle Tuxedo system. If additional application buffer types are needed, a customized version of TMQUEUE needs to be built using buildserver(1). See the description in *Using the ATMI/Q Component*.

The customization described in buildserver can also be used to hard-code service names for the server.

The files included by the caller should include only the application buffer type switch and any required supporting routines. buildserver is used to combine the server object file, \$TUXDIR/lib/TMQUEUE.o, with the application type switch file(s), and link it with the needed Oracle Tuxedo system libraries. The following example provides a sample for further discussion.

```
buildserver -v -o TMQUEUE -s qspacename: TMQUEUE -r TUXEDO/QM \ -f {TUXDIR}/lib/TMQUEUE.o -f apptypsw.o
```

The buildserver options are as follows:

-v

Specifies that buildserver should work in verbose mode. In particular, it writes the cc command to its standard output.

-o name

Specifies the filename of the output load module. The name specified here must also be specified in the SERVERS section of the configuration file. It is recommended that TMQUEUE be used for consistency.

```
-s gspacename, gspacename :TMOUEUE
```

Specifies the names of services that can be advertised when the server is booted (see servopts (5)). For this server, they will be used as the aliases for the queue space name

to which requests may be submitted. Spaces are not allowed between commas. The function name, TMQUEUE, is preceded by a colon. The -s option may appear several times.

-r TUXEDO/OM

Specifies the resource manager associated with this server. The value TUXEDO/QM appears in the resource manager table located in \$TUXDIR/udataobj/RM and includes the library for the Oracle Tuxedo system queue manager.

```
-f $TUXDIR/lib/TMQUEUE.o
```

Specifies the object file that contains the TMQUEUE service and should be specified as the first argument to the -f option.

-f firstfiles

Specifies one or more user files to be included in the compilation and/or link edit phases of buildserver. Source files are compiled using the either the cc command or the compilation command specified through the CC environment variable. These files must be specified after including the TMQUEUE.0 object file. If more than one file is specified, filenames must be separated by white space (space or tab) and the entire list must be enclosed in quotation marks. This option can be specified multiple times.

Portability

TMQUEUE is supported as an Oracle Tuxedo system-supplied server on all supported server platforms.

Interoperability

TMQUEUE may be run in an interoperating application, but it must run on an Oracle Tuxedo release 4.2 or later node.

Examples

```
*GROUPS
# For Windows, :myqueue becomes ;myqueue

TMQUEUEGRP1 GRPNO=1 TMSNAME=TMS_QM
    OPENINFO="TUXEDO/QM:/dev/device1:myqueue"
# For Windows, :myqueue becomes ;myqueue

TMQUEUEGRP2 GRPNO=2 TMSNAME=TMS_QM
    OPENINFO="TUXEDO/QM:/dev/device2:myqueue"

*SERVERS
# The queue space name, myqueue, is aliased as ACCOUNTING in this example

TMQUEUE SRVGRP="TMQUEUEGRP1" SRVID=1000 RESTART=Y GRACE=0
    CLOPT="-s ACCOUNTING:TMQUEUE"

TMQUEUE SRVGRP="TMQUEUEGRP2" SRVID=1000 RESTART=Y GRACE=0
    CLOPT="-s ACCOUNTING:TMOUEUE"
```

```
TMQFORWARD SRVGRP="TMQUEUEGRP1" SRVID=1001 RESTART=Y GRACE=0 REPLYQ=N
        CLOPT=" -- -qservice1"
TMQFORWARD SRVGRP="TMQUEUEGRP2" SRVID=1001 RESTART=Y GRACE=0 REPLYQ=N
        CLOPT=" -- -qservice1"
*SERVICES
ACCOUNTING ROUTING="MYROUTING"
*ROUTING
MYROUTING FIELD=ACCOUNT BUFTYPE="FML"
RANGES="MIN - 60000:TMQUEUEGRP1,60001-MAX:TMQUEUEGRP2"
```

In this example, two queues spaces are available. Both TMQUEUE servers offer the same services and routing is done via the ACCOUNT field in the application typed buffer.

See Also

```
buildserver(1), tpdequeue(3c), tpenqueue(3c), servopts(5), TMQFORWARD(5),
UBBCONFIG(5)
```

Setting Up an Oracle Tuxedo Application

Administering an Oracle Tuxedo Application at Run Time

Programming an Oracle Tuxedo ATMI Application Using C

TMSYSEVT(5)

Name

TMSYSEVT—System event reporting process

Synopsis

```
TMSYSEVT SRVGRP="identifier" SRVID="number"
[CLOPT="[-A] [servopts options]
[-- [-S] [-p poll-seconds] [-f control-file]]"]
```

Description

TMSYSEVT is an Oracle Tuxedo system provided server that processes event reports related to system failure or potential failure conditions. The event reports are filtered, and may trigger one or more notification actions.

Filtering and notification rules are stored in <code>control-file</code>, which defaults to \${APPDIR}/tmsysevt.dat. Control file syntax is defined in <code>EVENT_MIB(5)</code>; specifically, the attributes of the classes in <code>EVENT_MIB</code> can be set to activate subscriptions under the full range of notification rules.

It is possible to boot one or more secondary TMSYSEVT processes for increased availability. Additional servers must be booted with the -S command-line option, which indicates a "secondary" server.

When the EVENT_MIB (5) configuration is updated, the primary TMSYSEVT server writes to its control file. Secondary servers poll the primary server for changes and update their local control file if necessary. The polling interval is controlled by the -p option, and is 30 seconds by default.

Note: If you are setting up an MP configuration that includes more than one release of the Oracle Tuxedo system and you want to run the TMUSREVT and/or TMSYSEVT server, you must run these servers on the node with the highest available release of the system.

Interoperability

TMSYSEVT must run on an Oracle Tuxedo release 6.0 or later machine.

Notices

To migrate the primary TMSYSEVT server to another machine, the system administrator must provide a current copy of *control-file*. Each secondary TMSYSEVT server automatically maintains a recent copy.

TMSYSEVT needs access to the system's FML32 field table definitions for system events. FLDTBLDIR32 should include \$TUXDIR/udataobj, and FIELDTBLS32 should include evt_mib. These environment variables may be set in the machine's or server's environment file.

Example

```
*SERVERS

TMSYSEVT SRVGRP=ADMIN1 SRVID=100 RESTART=Y GRACE=900 MAXGEN=5
CLOPT="-A --"

TMSYSEVT SRVGRP=ADMIN2 SRVID=100 RESTART=Y GRACE=900 MAXGEN=5
CLOPT="-A -- -S -p 90"
```

See Also

```
tpsubscribe(3c), EVENTS(5), EVENT_MIB(5), TMUSREVT(5)
```

tmtrace(5)

Name

tmtrace—Run-time tracing facility

Description

The run-time tracing facility allows application administrators and developers to trace the execution of an Oracle Tuxedo application.

Run-time tracing is based on the notion of a *trace point*, which marks an interesting condition or transition during the execution of an application. Examples of trace points are the entry to an ATMI function such as tpcall, the arrival of an Oracle Tuxedo message, or the start of a transaction.

When a trace point is reached, the following things happen. First, a filter is applied to determine if the trace point is of interest. If so, a trace record is emitted to a receiver, which is a file or (in the future) a buffer. Finally, an action is triggered, such as aborting the process. Both the emission to a receiver and the trigger are optional, and neither takes place if the trace point does not pass the filter.

The filter, receiver, and trigger are specified in the trace specification, whose syntax is described below. The trace specification is initialized from the TMTRACE environment variable. The trace specification of a running process may be changed either as a trigger action or by using the changetrace command of tmadmin (1).

Trace points are classified into trace categories, enumerated below. Each trace point belongs to a single category. The filter describes the trace categories of interest, and minimal processing occurs for trace points that do not pass the filter.

Run-time tracing also provides the capability to dye the messages sent by a client to a server, and transitively by that server to other servers. If a process chooses to dye its messages, the dye is automatically passed by the originating process to all processes that directly or indirectly receive messages from the originating process. When a process receives a dyed message, it automatically turns on the atmi trace category and starts emitting trace records to the user log, if this was not being done already.

Dyeing can be explicitly turned on or off by the dye and undye triggers in the trace specification. Dyeing is also implicitly turned on when a dyed message is received, and implicitly turned off by tpreturn() and tpforward(). When it is implicitly turned off, the tracing specification in effect when dyeing was turned on is restored.

Trace Categories

The trace categories are:

atmi

Trace points for explicit application calls to the ATMI and TX interfaces, that is, calls to the tp and tx_ functions, and the invocation of application services There are a few exceptions. Implicit calls are printed in this category where some TX interfaces directly call ATMI interfaces, for the implicit call to tpinit when an ATMI call is done with first calling tpinit(), and for cases where tpreturn is called on error (to aid in debugging).

iatmi

Trace points for Implicit calls to the ATMI and TX interface. These trace points indicate all internal calls made while processing application requests and for administration. Setting this level implies the atmi level, that is, every call to an ATMI or TX interface is traced (both explicit and implicit).

хa

Trace points for every call to the XA interface (the interface between the Transaction Manager and a Resource Manager, for example, a database).

trace

Trace points related to the tracing feature itself, including message dyeing

Trace Specification

The trace specification is a string with the syntax filter-spec: receiver-spec[: trigger-spec] where filter-spec describes the trace categories to be examined or ignored, receiver-spec is the receiver of trace records, and the optional trigger-spec describes the action to be performed.

The NULL string is also a legal trace specification. It is the default for all Oracle Tuxedo processes if no other specification is supplied.

The strings on and off are also accepted: on is an alias for atmi:ulog:dye, and off is equivalent to: :undye.

Filter Specification

The filter specification, which is the first component of the trace specification, has the syntax:

```
[{+|-}][category]...
```

where *category* is one of the categories listed above. The symbol * can be used in place of *category* to denote all categories. The prefix + or - specifies that the following category is to be

added or subtracted from the set of categories currently in effect. If no category follows a + or -, the categories currently in effect are not modified.

An empty filter means that no categories are to be selected, which effectively disables tracing.

When a trace point occurs, its category is compared with the filter specification. If the category is included, the trace point is processed further—according to the receiver and trigger specifications. If the category is not included, no further processing of the trace point occurs.

Receiver Specification

A receiver is the entity to which a trace record is sent. There is at most one receiver of each trace record.

The receiver specification, which is the second component of the trace specification, has the syntax

```
[/regular-expression/]receiver
```

where the optional regular expression may be used to select a subset of the trace points that pass the filter. The regular expression is matched with the trace record. An empty receiver specification is also legal, in which case no trace records are emitted.

Legal receiver values are:

uloa

Outputs trace record information to the user log.

utrace

Outputs trace record information as defined by the user. The utrace receiver calls user-defined tputrace(3c) for atmi trace category records only. Users can customize trace record information and output location.

Trigger Specification

A trigger is an optional action performed after a trace record is emitted. At most one action is executed for each trace record that passes the filter.

The trigger specification, which is the optional third part of the trace specification, has the syntax:

```
[/regular-expression/]action
```

where the optional regular expression may be used to restrict the trigger so that it is executed only for a subset of the trace points that pass the filter. The regular expression is matched with the trace record.

The available actions are

abort

Terminate the process by calling abort().

ulog(message)

Write the *message* to the user log.

system(command)

Execute the *command* using system(3) (this is not supported for Windows clients); occurrences of %A are expanded to the value of trace record.

trace(trace-spec)

Reset the trace specification to the supplied trace-spec.

dye

Turn on message dyeing.

undye

Turn off message dyeing.

sleep(seconds)

Sleep the specified number of seconds (this is not supported for Windows clients).

Trace Records

A trace record is a string with the format:

```
cc:data
```

where cc is the first two characters of the trace category and data contains additional information about the trace point.

When a trace record appears in the user log, the line looks like this:

```
hhmmss.system-name!process-name.pid: TRACE:cc:data
```

Notices

Match patterns cannot be specified for the receiver and trigger for Workstation clients running on MAC platforms; the regular expressions will be ignored.

The tmadmin changetrace command cannot be used to affect the tracing level for Workstation clients.

Examples

To trace a client, as well as to trace all ATMI calls made by an application server on behalf of that client, set and export TMTRACE=on in the environment of the client. This specification will

cause all explicit ATMI trace points in the client to be logged and message dyeing to be turned on. Any application server process that performs a service on behalf of the client will automatically log all explicit ATMI trace points.

To see all client trace points, both explicit and implicit, for the previous example, set and export:

```
TMTRACE="*:ulog:dye:"
```

To trace service requests from a client as in the previous example, but restrict the tracing output from the client to the bare minimum of information about tpcall requests, set and export:

```
TMTRACE=atmi:/tpacall/ulog:dye
```

in the environment of the client. This specification will cause all tpacall invocations in the client to be logged and message dyeing to be turned on. Any application server process that performs a service on behalf of the client will automatically log all ATMI trace points. The client's identifier, which is included in the tpacall() trace record, can be correlated with the value of the TPSVCINFO parameter passed to any service routine invoked on the client's behalf.

To trace the invocations of all service requests performed by application servers, set:

```
TMTRACE=atmi:/tpservice/ulog
```

in the server *ENVFILE*s on all participating machines.

To enable run-time tracing of all trace categories throughout an application, with message dyeing turned on, set and export:

```
TMTRACE=*:ulog:dye
```

in the environment of all clients and in the machine *ENVFILE*s on all participating machines. This setting will probably produce an unmanageable amount of output because all processes, including the BBL and DBBL, will emit trace records.

To turn on ATMI tracing in all running servers in group GROUP1 after they are booted, invoke the changetrace command of tmadmin as follows:

```
changetrace -g GROUP1 on
```

Note that changetrace affects only currently-existing processes; it does not change the trace configuration of servers in group GROUP1 that have not yet been booted. (To set the default trace configuration of a server, set TMTRACE in its *ENVFILE*.)

To turn off tracing in all currently-running application processes, use change trace as follows:

```
changetrace -m all off
```

To cause the running server process whose identifier is 1 in group GROUP1 to abort when it executes tpreturn, specify the following to tmadmin:

```
changetrace -i 1 -g GROUP1 "atmi::/tpreturn/abort"
```

See Also

tmadmin(1), userlog(3c), tputrace(3c)

TMUSREVT(5)

Name

TMUSREVT—User event reporting process

Synopsis

```
TMUSREVT SRVGRP="identifier" SRVID="number"
[CLOPT="[-A] [servopts options]
[-- [-S] [-p poll-seconds] [-f control-file]]"]
```

Description

TMUSREVT is an Oracle Tuxedo system provided server that processes event report message buffers from tppost(3c), and acts as an EventBroker to filter and distribute them.

Filtering and notification rules are stored in <code>control-file</code>, which defaults to \${APPDIR}/tmusrevt.dat. Control file syntax is defined in <code>EVENT_MIB(5)</code>; specifically, the attributes of the classes in <code>EVENT_MIB</code> can be set to activate subscriptions under the full range of notification rules

It is possible to boot one or more secondary TMUSREVT processes for increased availability. Additional servers must be booted with the -S command-line option, which indicates a "secondary" server.

When the EVENT_MIB (5) configuration is updated, the primary TMUSREVT server writes to its control file. Secondary servers poll the primary server for changes and update their local control file if necessary. The polling interval is controlled by the -p option, and is 30 seconds by default.

Note: If you are setting up an MP configuration that includes more than one release of the Oracle Tuxedo system and you want to run the TMUSREVT and/or TMSYSEVT server, you must run these servers on the node with the highest available release of the system.

Interoperability

TMUSREVT must run on an Oracle Tuxedo release 6.0 or later machine.

Notices

To migrate the primary TMUSREVT server to another machine, the system administrator must provide a current copy of *control-file*. Each secondary TMUSREVT server automatically maintains a recent copy.

If tppost() will be called in transaction mode, all TMUSREVT server groups must have transactional capability (a TMS process).

The TMUSREVT server's environment variables must be set so that FML field tables and viewfiles needed for message filtering and formatting are available. They could be set in the machine's or server's environment file.

Example

```
*SERVERS
TMUSREVT SRVGRP=ADMIN1 SRVID=100 RESTART=Y MAXGEN=5 GRACE=3600 CLOPT="-A --"
TMUSREVT SRVGRP=ADMIN2 SRVID=100 RESTART=Y MAXGEN=5 GRACE=3600 CLOPT="-A -- -S -p 120"
```

See Also

```
tppost(3c), tpsubscribe(3c), EVENTS(5), EVENT_MIB(5), TMSYSEVT(5)
```

tperrno(5)

Name

tperrno—Oracle Tuxedo system error codes

Synopsis

#include <atmi.h>

Description

The numerical value represented by the symbolic name of an error condition is assigned to tperrno for errors that occur when executing an Oracle Tuxedo system library routine.

The name tperrno expands to a modifiable <code>lvalue</code> that has type int, the value of which is set to a positive error number by several Oracle Tuxedo system library routines. tperrno need not be the identifier of an object; it might expand to a modifiable <code>lvalue</code> resulting from a function call. It is unspecified whether tperrno is a macro or an identifier declared with external linkage. If a tperrno macro definition is suppressed to access an actual object, or if a program defines an identifier with the name tperrno, the behavior is undefined.

The reference pages for Oracle Tuxedo system library routines list possible error conditions for each routine and the meaning of the error in that context. The order in which possible errors are listed is not significant and does not imply precedence. The value of tperrno should be checked only after an error has been indicated; that is, when the return value of the component indicates an error and the component definition specifies that tperrno is set on error. An application that checks the value of tperrno must include the <atmi.h> header file.

The following list describes the general meaning of each error:

TPEABORT

A transaction could not commit because either the work performed by the initiator or by one or more of its participants could not commit.

TPEBADDESC

A call descriptor is invalid or is not the descriptor with which a conversational service was invoked.

TPEBLOCK

A blocking condition exists and TPNOBLOCK was specified.

TPEDIAGNOSTIC

The enqueuing of a message on the specified queue failed. The reason for failure can be determined by the diagnostic returned via ctl.

TPEEVENT

An event occurred; the event type is returned in revent.

TPEGOTSIG

A signal was received and TPSIGRSTRT was not specified.

TPEHAZARD

Due to some failure, the work done on behalf of the transaction could have been heuristically completed.

TPEHEURISTIC

Due to a heuristic decision, the work done on behalf of the transaction was partially committed and partially aborted.

TPEINVAL

An invalid argument was detected.

TPEITYPE

The type and subtype of the input buffer is not one of the types and subtypes that the service accepts.

TPELIMIT

The caller's request was not sent because the maximum number of outstanding requests or connections has been reached.

TPEMATCH

svcname is already advertised for the server but with a function other than func.

ТРЕМТВ

The administrative request failed. *outbuf* is updated and returned to the caller with FML32 fields indicating the cause of the error, as described in MIB(5) and TM_MIB(5).

TPENOENT

Cannot send to svc because it does not exist or is not the correct type of service.

TPEOS

An operating system error has occurred.

TPEOTYPE

The type and subtype of the reply are not known to the caller.

TPEPERM

A client cannot join an application because it does not have permission to do so or because it has not supplied the correct application password.

TPEPROTO

A library routine was called in an improper context.

TPERELEASE

When the TPACK is set and the target is a client from a prior release of the Oracle Tuxedo system that does not support the acknowledgment protocol.

TPERMERR

A resource manager failed to open or close correctly.

TPESVCERR

A service routine encountered an error either in tpreturn() or tpforward() (for example, bad arguments were passed).

TPESVCFAIL

The service routine sending the caller's reply called tpreturn() with TPFAIL. This is an application-level failure.

TPESYSTEM

An Oracle Tuxedo system error has occurred.

TPETIME

This error code indicates that either a timeout has occurred or a transactional ATMI function has been attempted, in spite of the fact that the current transaction is already marked rollback only.

If the caller is in transaction mode, then either the transaction is already rollback only or a transaction timeout has occurred. The transaction is marked abort-only. If the caller is not in transaction mode, a blocking timeout has occurred. (A blocking timeout cannot occur if TPNOBLOCK and/or TPNOTIME is specified.) In either case, no changes are made to *odata, its contents, or *olen.

If a transaction timeout has occurred, then, with one exception, any attempts to send new requests or receive outstanding replies will fail with TPETIME until the transaction has been aborted. The exception is a request that does not block, expects no reply, and is not sent on behalf of the caller's transaction (that is, tpacall() with TPNOTRAN, TPNOBLOCK, and TPNOREPLY set).

When a service fails inside a transaction, the transaction is put into the TX_ROLLBACK_ONLY state. This state is treated, for most purposes, as though it were

equivalent to a timeout. All further ATMI calls for this transaction (with the exception of those issued in the circumstances described in the previous paragraph) will fail with TPETIME.

TPETRAN

The caller cannot be placed in transaction mode.

Usage

Some routines do not have an error return value. Because no routine sets tperrno to zero, an application can set tperrno to zero, call a routine and then check tperrno again to see if an error has occurred.

See Also

See the ERRORS section of the individual Oracle Tuxedo library routines for a more detailed description of the meaning of the error codes returned by each routine.

tpurcode(5)

Name

tpurcode—Oracle Tuxedo system global variable for an application-specified return code

Synopsis

```
#include <atmi.h>
```

Description

tpurcode is a global variable defined in atmi.h. Its value is the same long integer used as the value of the rcode argument of tpreturn(). tpurcode may be used by the application to return additional information to the process that calls an application service. For details, see tpreturn().

Assigning meanings to values in tpurcode is the responsibility of the application.

Examples

Following are examples showing the use of tpurcode:

If you return the value myval through rcode in an application service:

```
.
.
tpreturn(TPSUCCESS, myval, rqst->data, 0L, 0);
.
.
```

Then the code in the client module might be as follows:

```
.
.
.
ret = tpcall("TOUPPER", (char *)sendbuf, 0, (char **)&rcvbuf, \ &rcvlen,
(long)0);
.
.
```

```
(void) fprintf(stdout, "Returned string is: %s\n", rcvbuf);
(void) fprintf(stdout, "Returned tpurcode is: %d\n", tpurcode);
```

If we call the sample client, simpcl, with the value of "My String," the output will look like this:

```
%simpcl "My String"
Returned string is: MY STRING
Returned tpurcode is: myval
```

The significance of myval must be defined by the application.

See Also

tpreturn(3c)

tuxenv(5)

Name

tuxenv—List of environment variables in the Oracle Tuxedo system.

Description

In order to compile application clients and servers, and run the Oracle Tuxedo system, it is important that the proper environment variables be set and exported. This reference page provides a list of the most frequently used variables.

The environment variables are grouped in the following sections:

- Operating System Variables
- Key Oracle Tuxedo System Variables
- Variables for Field Table Files and Viewfiles
- Filesystem and TLOG Variables
- Workstation Variables
- Oracle Tuxedo /Q Variables
- COBOL Variables
- Additional Miscellaneous Variables

Operating System Variables

CC

Standard C compiler for use by buildserver and other Oracle Tuxedo commands.

CFLAGS

Contains flags to be used by the C compiler.

EDITOR

Specifies the editor to be invoked by the Oracle Tuxedo system.

LANG

Used to set the locale for language specification. See nl_types (5).

LOGNAME

Specifies the username for use in error messages.

LD_LIBRARY_PATH

Must be set to the pathname for run-time shared libraries.

NLSPATH

Specifies the pathname for the message catalog. If not specified, a default path is used. See nlpaths (5).

PAGER

Specifies the paging command used for paging output in qmadmin(1), tmadmin(1). This overrides the system default (pg(1) on UNIX operating systems).

PATH

Contains pathnames to be searched for executables.

SHELL

The shell program to be invoked by the Oracle Tuxedo system.

TERM

Specifies terminal type, if a terminal is used.

TMPDIR

The pathname of a directory in which temporary files may be written. Temporary files may also be written to a location specific to an operating system, as specified with the tmpnam() function, which is called by the Oracle Tuxedo MIB and other Oracle Tuxedo code. When a call is made to tmpnam(), the Oracle Tuxedo system ignores the TMPDIR variable.

Note that for Oracle Tuxedo release 6.5 or earlier, the Oracle Tuxedo code responsible for transferring message files from clients to service queues would write a message file to the temporary location specified with the tmpnam() function if the service queue was too full to hold the message file; the code would then place the pathname of the temporary location on the service queue. For Oracle Tuxedo release 7.1 or later, this code operates just like it did in previous releases except that the temporary location, if needed, is the pathname of the directory specified by TMPDIR assuming that the variable is set; if TMPDIR is not set, the temporary location becomes the one specified by the underlying operating system.

TZ

On systems where the ANSI C mktime functions does not exist, TZ must be set to use the Oracle Tuxedo qp_mktime(3c) function.

More information on these variables is available in the UNIX system reference page environ(5).

Key Oracle Tuxedo System Variables

In general, the following environment variables should be set and exported:

APPDIR

Full pathname of the base directory for application files.

APP PW

May be used to specify a password for system clients that prompt for an application password (when security is on). Setting the password in a variable allows the password to be provided from a script, rather than demanding manual entry.

ENVFILE

This variable is used by tmloadcf(1). It customarily contains setting for other Oracle Tuxedo system environment variable, which are set automatically by the system.

TLOGDEVICE

The pathname for the transaction log. This should be the same as the TLOGDEVICE specified in the configuration file for the application.

TMUSEIPV6

Used to switch the IP version; $n \mid N$ is the default IPv4 value, $y \mid Y$ sets the IPv6 value. It can be set in the *MACHINES, *GROUPS, *SERVERS, sections of the UBBCONFIG, or it can be before booting Tuxedo. It can also be set for for /WS, CORBA and Jolt clients. In MP mode, you must set TMUSEIPV6 to $y \mid Y$ before executing tlisten on a slave machine.

Note: On a dual stack host, is possible that some components use IPv6 and some components use IPv4 in a Tuxedo domain.

TUXCONFIG

The pathname of the binary configuration file to be loaded by tmloadcf(1).

TIIXDTR

Specifies the base directory where the Oracle Tuxedo system software is installed.

ULOGPFX

Prefix of the filename of the central event log; default, ULOG.

TPMBENC

Specifies the code-set encoding name that the application server or client running Oracle Tuxedo 8.1 or later includes in an allocated MBSTRING typed buffer. When an application server or client process allocates and sends an MBSTRING buffer, the code-set encoding name defined in TPMBENC is automatically added as an attribute to the buffer and sent with the buffer data to the destination process.

When the application server or client process receives an MBSTRING buffer, and assuming another environment variable named TPMBACONV is set, the code-set encoding name defined in TPMBENC is automatically compared to the code-set encoding name in the received buffer; if the names are *not* the same, the MBSTRING buffer data is automatically converted to the encoding defined in TPMBENC before being delivered to the server or client process.

TPMBENC has no default value. For an application server or client using MBSTRING typed buffers, TPMBENC must be defined.

Note: TPMBENC is used in a similar way for FLD_MBSTRING fields in an FML32 typed buffer.

TPMBACONV

Specifies whether the application server or client running Oracle Tuxedo 8.1 or later automatically converts the data in a received MBSTRING buffer to the encoding defined in TPMBENC. By default, the automatic conversion is turned off, meaning that the data in the received MBSTRING buffer is delivered to the destination server or client process *as is*—no encoding conversion. Setting TPMBACONV to any non-NULL value, say Y (yes), turns on the automatic conversion.

Note: TPMBACONV is used in a similar way for FLD_MBSTRING fields in an FML32 typed buffer

URLENTITYCACHING

Specifies whether the application server or workstation machine running Oracle Tuxedo 8.1 or later software caches Document Type Definition (DTD), XML schema, and entity files; specifically, whether the Apache Xerces-C++ parser running on the application server or workstation machine caches the DTD and XML schema files when validation is required, or caches external entity files called out in the DTD. By default, the caching is turned on (Y). Setting URLENTITYCACHING to N (no) turns off the caching.

URLENTITYCACHEDIR

Applies only if URLENTITYCACHING=Y (yes) or is not set; for details, see the description of URLENTITYCACHING in this list.

Specifies the directory in which the application server or workstation machine running Oracle Tuxedo 8.1 or later software caches DTD, schema, and entity files; specifically, where the Apache Xerces-C++ parser running on the application server or workstation machine caches the DTD, XML schema, and entity files. The URLENTITYCACHEDIR variable specifies the absolute pathname for the cached files. If URLENTITYCACHEDIR is not specified, the default directory becomes URLEntityCachedir, which will be created in the current working directory of the application server or Workstation client process provided that the appropriate write permissions are set.

More information about these variables can be found in Programming an Oracle Tuxedo ATMI Application Using C, Setting Up an Oracle Tuxedo Application, and Administering an Oracle Tuxedo Application at Run Time.

Variables for Field Table Files and Viewfiles

The following environment variables are used by FML and VIEWS:

FIELDTBLS

Comma-separated list of field table files.

VIEWFILES

Comma-separated list of binary viewfiles.

FIDTRIDIR

Colon-separated list of directories to search for FIELDTBLS files.

VIEWDIR

Colon-separated list of directories to search for VIEWFILES files.

More information about these variables can be found in Setting Up an Oracle Tuxedo Application, Administering an Oracle Tuxedo Application at Run Time, Programming an Oracle Tuxedo ATMI Application Using C, and Programming an Oracle Tuxedo ATMI Application Using FML.

Filesystem and TLOG Variables

The following variables are used by the Oracle Tuxedo system filesystem and the transaction log.

FSCONFIG

The pathname for the Universal Device List.

FSMAXCOMMIT

Sets the maximum size of the commit buffer.

FSMAXUPDATE

Sets the size of the update list and the maximum number of updates.

FSMSGREP

Sets the message repetition interval.

FSOFFSET

Specifies an offset into the Universal Device List.

Workstation Variables

The following variables are used on Workstation client machines:

TMUSEIPV6

See Key Oracle Tuxedo System Variables on page 471.

TPMBENC

See Key Oracle Tuxedo System Variables on page 471.

TPMBACONV

See Key Oracle Tuxedo System Variables on page 471.

URLENTITYCACHING

See Key Oracle Tuxedo System Variables on page 471.

URLENTITYCACHEDIR

See Key Oracle Tuxedo System Variables on page 471.

WSINTOPPRE71

Determines whether the workstation machine running Oracle Tuxedo 7.1 or later software is allowed to interoperate with pre-release 7.1 Oracle Tuxedo applications. Setting the variable to Y (WSINTOPPRE71=Y) allows interoperability.

WSBUFFERS

The number of packets per application.

WSDEVICE

The network device to be used for network access. For Workstation clients in Oracle Tuxedo release 6.4 and higher, this variable is no longer required.

WSENVFILE

Pathname of a file containing Workstation client environment variables.

WSFADDR

The network address used by the Workstation client when connecting to other machines. This variable, along with the WSFRANGE variable, determine the range of TCP/IP ports to which a process attempts to bind before making an outbound connection.

WSFRANGE

The range of TCP/IP ports to which a native process attempts to bind before making an outbound connection. The WSFADDR variable specifies the base address of the range.

WSNADDR

The network address of the native site network listener

WSRPLYMAX

The maximum message size before a message is dumped to a file for transfer.

WSTYPE

The machine type of the workstation machine.

More information on these variables can be found in *Using the Oracle Tuxedo ATMI Workstation Component*.

Oracle Tuxedo /Q Variables

The following environment variable is used by Oracle Tuxedo /Q:

OMCONFIG

Sets the device where queue space is available to Oracle Tuxedo /Q.

ISSANE

Used to enable /Q to continue to work even though TMQFORWARD is terminated abnormally without holding locks. When this variable is set to yes/yes, if TMQFORWARD is shutdown abnormally, (for example, hung due to application server hanging), when shutdown request is sent to TMQFORWARD, and TMQFORWARD does not hold any /Q locks, the /Q can work normally and TMQFORWARD can be restarted later. Otherwise, if TMQFORWARD terminated abnormally, /Q will be marked as insane and must be restarted.

There is more information on this in *Using the ATMI /Q Component*.

COBOL Variables

The following environment variables are used with COBOL:

ALTCC

Specifies the compiler for use with COBOL compilations.

Note: If using Fujitsu's NetCOBOL compiler, you must set this variable to cobcc85, regardless of the platform.

ALTCFLAGS

Flags to be passed to the COBOL compiler.

Note: On a Windows system, the ALTCC and ALTCFLAGS environment variables are not applicable and setting them will produce unexpected results. You must compile your application first using a COBOL compiler and then pass the resulting object file to the buildclient (1) or buildserver (1) command.

COBCPY

Directories to be searched for COBOL Copy files.

Note: If using Fujitsu's NetCOBOL compiler, you may not set this variable. Refer to the NetCOBOL manuals for specific information about COBOL environment variables.

COBDIR

Specifies the directory where COBOL compiler software is located.

COBOPT

Contains command-line arguments for the COBOL compiler.

Note: If using Fujitsu's NetCOBOL compiler, you may not set this variable. Refer to the NetCOBOL manuals for specific information about COBOL environment variables.

TM ORB CLTMAXRTY

Used to specify the maximum time an ORB client should retry for a request. Valid values are the integers 0 through 32767. No setting or setting to 0 results in no retry limit. For other invalid values, system will reset interval value to 0 silently.

TM CBL IGNORE CONTEXT

This switch applies to COBOL application only. Context-flag is introduced after Tuxedo 6.5, which make Tuxedo 6.5 COBOL program to call TPINITIALIZE fail with TPEINVAL.

From Tuxedo 10.0, this environment variable is introduced. If it is set to "Y", existing Tuxedo 6.5 COBOL program will run correctly in Tuxedo 10.0 the multiple-context feature will not run. If you want to use multiple-context in a Tuxedo 10.0 COBOL program, you must disable TM_CBL_IGNORE_CONTEXT.

There is more information on these variables in the *Programming an Oracle Tuxedo ATMI Application Using COBOL*.

Additional Miscellaneous Variables

The following additional environment variables may be of use:

ALOGPFX

ALOGPFX=string_value

If environment ALOGPFX is not specified, the default \$APPDIR/access is used. The date "mmddyy" (month, day, year) is appended to the log filename prefix. The access log filename length should less then 255 characters.

ALOGRTNSIZE=numeric value

ALOGRTNSIZE=numeric value

Specifies the access log file size. If the file size is larger that the set file size, an additional access log file is created. The default file size is 2GB.

After turning ALOGRINSIZE on or off, you must reboot TUXEDO.MHSCACHE

Specifies the number of message catalog handles to keep open (Oracle Tuxedo system messages only). The default is 3.

PMID

In MP mode, can be used to specify the physical machine ID. In addition, in a high availability (HA) environment, PMID can be used to replace the machine name specified in the UBBCONFIG file with an alternate machine name. This allows for moving a master machine from master to backup in an HA cluster.

TAGENTLOG

Used to set the pathname for the tlisten(1) log.

тмсмрт,тмтт

Used to specify whether compression should be used on messages and to set thresholds for both local and remote messages. The syntax of the variable is:

```
TMCMPLIMIT=[remote_threshold[,local_threshold]]
```

A threshold is a number in the range 0 to MAXLONG. It sets the minimum byte size of a message on which data compression will be performed.

TMCMPPRFM

This variable sets the compression level for any process that picks it up. Valid values are the integers 1 through 9; 1 results in somewhat less compression that the higher levels, but takes place faster. An informational ULOG message is written when a process reads TMCMPPRFM.

TMNETLOAD

Used to establish load balancing over a network. The value is an arbitrary number of units to be added to the load factor of remote services. Use of this variable tends to force the use of a local service.

TMNOTHREADS

To turn off multithreaded processing, set this variable to yes. For applications that do not use threads, turning them off should significantly improve performance by reducing the amount of calls to mutexing functions.

TMSICACHEENTRIESMAX

Used to specify the amount of service and interface caching on a per-process basis. Valid values are the integers 0 through 32767. The value set for this variable will override any value in the UBBCONFIG file.

TM CPAU

For Windows platforms only, set environment variable TM_CPAU =YES before tuxipc is started; tuxipc creates an Oracle Tuxedo process that belongs to the user who initiated tmboot.

If tuxipc boots as a service, go to Start -> Control Panel -> System -> Advanced -> Environment Variables and set system variable TM_CPAU =YES via the GUI, and reboot the ORACLE ProcMGR service.

TM ENGINE TMSHMSEGSZ

Through this environment variable, Tuxedo 9.x allows you to adjust the maximum size of a shared memory segment accessible by Tuxedo to something other than the Tuxedo imposed default for the operating system. The Tuxedo system imposes a default shared memory segment maximum on its use of shared memory. This Tuxedo imposed limit can be lower than the maximum memory segment size tuned in the users kernel.

This environment variable should be set to the number of Mega-bytes that a shared memory segment should be set to. For example, if you want to set the segment size to 500MB, you would issue the following command in the tuxedo environment:

```
export TM ENGINE TMSHMSEGSZ=500
```

The logic is implemented such that the maximum shared memory segment used by Tuxedo will be set to 500 * (1024 * 1024) for a total of 524,288,000 bytes. If the environment variable is not set, then the Tuxedo default size for the given operating system will be used.

TM ICU COMPATIBILITY

This environment variable is used in MBSTRING codeset conversion to keep compatible with ICU standard. The default is GNU standard. TM_ICU_COMPATIBILITY can be set as follows:

```
export TM_ICU_COMPATIBILITY=yes
```

TM_GWT_OLDSECCHECK

This environment variable is for *old-style security check*. This should be set in the environment of GWTDOMAIN. This variable will not affect any other Tuxedo processes even if set for them. It is used to make interdomain transactional requests between Tuxedo 6.5 and other Tuxedo releases work when the Tuxedo domain running on Tuxedo 6.5 cannot upgrade to patch level 446.

Note: When the Tuxedo 6.5 domain is upgraded to patch level 446 or later, this environment variable should be removed.

If TM_GWT_OLDSECCHECK=Y, the old-style security check is used by GWTDOMAIN. This is necessary to interoperate with Tuxedo 6.5 patches before patchlev 446. However, this

implies weaker security. If TM_GWT_OLDSECCHECK=Y, the GWTDOMAIN process writes an informational ULOG message indicating that fact, when it receives the first incoming data/connection from the network.

If TM_GWT_OLDSECCHECK=N or if TM_GWT_OLDSECCHECK is *not* set, the latest security check is used. This implies that all the interoperating Tuxedo 6.5 domains should be at least at patchlev 446.

TM_LOG_ESYS

This environment variable is used to add detailed information to ULOG when TPSYSTEM error occurs. TM LOG ESYS is limited to ATMI calls and can be set as follows:

```
export TM_LOG_ESYS=all
export TM_LOG_ESYS=native
export TM_LOG_ESYS=native:ws
export TM_LOG_ESYS=native:ws:domain (same as "all")
```

Note: native=native ATMI calls, ws=workstation ATMI calls, domain=ATMI calls across a domain gateway.

TUX BLOCKLICIW

Used to help reduce the amount of error messages sent to the user log and event broker.

Note: User should set an arbitrary string to turn TUX_BLOCKLICIW on and unset to turn off.

TUX_BLOCKLICIW blocks the following error messages:

1) User Log:

CMDTUX_CAT:4749 WARN: Reached 100% of TUXEDO System Binary Licensed User Count

CMDTUX_CAT:4753 INFO: Reached 90% of TUXEDO System Binary Licensed User Count

CMDTUX_CAT:4729 WARN: Reached 100% of TUXEDO System Binary Licensed User Count

CMDTUX_CAT:4731 INFO: Reached 90% of TUXEDO System Binary Licensed User Count

2) Event Broker:

CMDTUX_CAT:4750 WARN: .SysLicenseWarn: Reached 100%% of TUXEDO System Binary Licensed User Count

CMDTUX_CAT:4754 INFO: .SysLicenseInfo: Reached 90%% of TUXEDO System Binary Licensed User Count

CMDTUX_CAT:4730 WARN: .SysLicenseWarn: Reached 100%% of TUXEDO System Binary Licensed User Count

CMDTUX_CAT:4732 INFO: .SysLicenseInfo: Reached 90%% of TUXEDO System Binary Licensed User Count

TUX_SSL_ENFORCECONSTRAINTS

UIMMEDSIGS

To override deferral of signals, set this variable to Y.

See Also

```
buildclient(1), buildserver(1), viewc, viewc32(1)
cc(1), environ(5) in a UNIX system reference manual
```

tuxtypes(5)

Name

tuxtypes—Buffer type switch; descriptions of buffer types provided by the Oracle Tuxedo system

Synopsis

Default Buffer Type Switch

```
/*
* The following definitions are specified in
* $TUXDIR/lib/tmtypesw.c
* /
#include <stdio.h>
#include <tmtypes.h>
/*
* Initialization of the buffer type switch.
struct tmtype_sw_t tm_typesw[] = {
     "CARRAY", /* type */
                 /* subtype */
                  /* dfltsize */
     NULL,
                  /* initbuf */
                 /* reinitbuf */
     NULL,
                  /* uninitbuf */
     NULL,
     NULL,
                 /* presend */
     NULL,
                  /* postsend */
     NULL,
                 /* postrecv */
     NULL,
                  /* encdec */
     NULL,
                 /* route */
     NULL,
                  /* filter */
     NULL,
                 /* format */
     NULL,
                  /* presend2 */
     NULL
                  /* multibyte code-set encoding conversion */
},
{
```

```
"STRING",
                     /* type */
      "*",
                      /* subtype */
      512,
                      /* dfltsize */
                      /* initbuf */
     NULL,
     NULL,
                      /* reinitbuf */
                      /* uninitbuf */
     NULL,
                      /* presend */
     _strpresend,
     NULL,
                      /* postsend */
                      /* postrecv */
     NULL,
     _strencdec,
                     /* encdec */
     NULL,
                      /* route */
     _sfilter,
                      /* filter */
                      /* format */
      _sformat,
     NULL,
                      /* presend2 */
                      /* multibyte code-set encoding conversion */
     NULL
},
{
                     /* type */
      "FML",
      "*",
                      /* subtype */
     1024,
                      /* dfltsize */
     finit,
                      /* initbuf */
     freinit,
                     /* reinitbuf */
     _funinit,
                      /* uninitbuf */
     _fpresend,
                     /* presend */
     fpostsend,
                      /* postsend */
      _fpostrecv,
                     /* postrecv */
     _fencdec,
                      /* encdec */
                      /* route */
     _froute,
                      /* filter */
      ffilter,
      fformat,
                      /* format */
     NULL,
                      /* presend2 */
     NULL
                       /* multibyte code-set encoding conversion */
},
{
                     /* type */
      "VIEW",
      "*",
                      /* subtype */
                      /* dfltsize */
     1024,
      _vinit,
                      /* initbuf */
```

```
_vreinit,
                    /* reinitbuf */
     NULL,
                     /* uninitbuf */
                     /* presend */
     _vpresend,
     NULL,
                      /* postsend */
     NULL,
                     /* postrecv */
     _vencdec,
                     /* encdec */
                     /* route */
     _vroute,
     _vfilter,
                     /* filter */
     _vformat,
                     /* format */
     NULL,
                     /* presend2 */
     NULL
                      /* multibyte code-set encoding conversion */
},
{
     /* XATMI - identical to CARRAY */
     "X_OCTET",
                    /* type */
     "*",
                      /* subtype */
                      /* dfltsize */
},
    /* XATMI - identical to VIEW */
     {'X','_','C','_','T','Y','P','E'},
                                         /* type */
     "*",
                     /* subtype */
     1024,
                    /* dfltsize */
     _vinit,
                     /* initbuf */
     _vreinit,
                     /* reinitbuf */
     NULL,
                      /* uninitbuf */
     _vpresend,
                    /* presend */
     NULL,
                     /* postsend */
     NULL,
                     /* postrecv */
                     /* encdec */
     _vencdec,
     _vroute,
                    /* route */
     _vfilter,
                     /* filter */
     _vformat,
                     /* format */
     NULL,
                      /* presend2 */
                      /* multibyte code-set encoding conversion */
     NULL
},
{
     /* XATMI - identical to VIEW */
     {'X','_','C','O','M','M','O','N'}, /* type */
```

```
"*",
                    /* subtype */
                     /* dfltsize */
     1024,
                     /* initbuf */
     _vinit,
                     /* reinitbuf */
     _vreinit,
     NULL,
                     /* uninitbuf */
                    /* presend */
     _vpresend,
                     /* postsend */
     NULL,
     NULL,
                     /* postrecv */
                     /* encdec */
     _vencdec,
     _vroute,
                     /* route */
     _vfilter,
                     /* filter */
     _vformat,
                     /* format */
                     /* presend2 */
     NULL,
     NULL
                      /* multibyte code-set encoding conversion */
},
{
     "FML32",
                     /* type */
     "*",
                     /* subtype */
     1024,
                     /* dfltsize */
                    /* initbuf */
     _finit32,
                     /* reinitbuf */
     freinit32,
     funinit32,
                     /* uninitbuf */
     _fpresend32,
                     /* presend */
     _fpostsend32,
                    /* postsend */
     fpostrecv32,
                     /* postrecv */
     _fencdec32,
                    /* encdec */
     _froute32,
                     /* route */
     ffilter32,
                     /* filter */
                     /* format */
     _fformat32,
                     /* presend2 */
     _fpresend232
     fmbconv32
                      /* multibyte code-set encoding conversion */
},
{
     "VIEW32",
                    /* type */
     "*",
                     /* subtype */
                     /* dfltsize */
     1024,
     _vinit32,
                     /* initbuf */
     _vreinit32,
                     /* reinitbuf */
```

```
NULL,
                      /* uninitbuf */
      _vpresend32,
                      /* presend */
                      /* postsend */
     NULL,
     NULL,
                      /* postrecv */
     _vencdec32,
                      /* encdec */
                      /* route */
     _vroute32,
     _vfilter32,
                      /* filter */
     _vformat32,
                      /* format */
     NULL,
                      /* presend2 */
     NULL
                      /* multibyte code-set encoding conversion */
},
{
                      /* type */
     "XML",
     "*",
                      /* subtype */
                      /* dfltsize */
     Ο,
                      /* initbuf */
     NULL,
                      /* reinitbuf */
     NULL,
                      /* uninitbuf */
     NULL,
                      /* presend */
     NULL,
     NULL,
                      /* postsend */
                      /* postrecv */
     NULL,
                      /* encdec */
     NULL,
     _xroute,
                      /* route */
                      /* filter */
     NULL,
     NULL,
                      /* format */
     NULL,
                      /* presend2 */
     NULL
                      /* multibyte code-set encoding conversion */
},
{
      "MBSTRING", /* type */
     "*",
                    /* subtype */
                     /* dfltsize */
                 /* initbuf */
     _mbsinit,
                    /* reinitbuf */
     NULL,
     NULL,
                    /* uninitbuf */
      _mbspresend, /* presend */
     NULL,
                    /* postsend */
     NULL,
                     /* postrecv */
```

```
NULL,
                  /* encdec */
     NULL,
                   /* route */
     NULL,
                   /* filter */
     NULL,
                   /* format */
     NULL,
                   /* presend2 */
     _mbsconv /* multibyte code-set encoding conversion */
},
{
}
};
struct tmtype_sw_t _TM_FAR *
_TMDLLENTRY
_tmtypeswaddr(void)
 return(tm_typesw);
}
```

Description

The following table lists the 11 buffer types provided by the Oracle Tuxedo system.

CARRAY	Character array (possibly containing NULL characters) that is neither encoded nor decoded during transmission
STRING	NULL-terminated character array
FML	FML fielded buffer
VIEW	C structure or FML view
X_OCTET	Equivalent to CARRAY; provided for XATMI compatibility
X_C_TYPE	Equivalent to VIEW; provided for XATMI compatibility
X_COMMON	Equivalent to VIEW; provided for XATMI compatibility

FML32	FML32 fielded buffer, using 32-bit identifiers and offsets
VIEW32	C structure or FML32 view, using 32-bit identifiers, counter variables, and size variables
XML	Buffer for XML documents
MBSTRING	Character array for multibyte characters

Note that all VIEW, X_C_TYPE, and X_COMMON buffers are handled by the same set of routines; the name of a particular view is its subtype name.

An application programmer who wants to supply a custom buffer type can do so by adding an instance to the tm_typesw array shown above. Whenever a new buffer type is added or one is deleted, care should be taken to leave a NULL entry at the end of the array as shown above. Note that a buffer type with a NULL name is not permitted.

A copy of the default array is delivered in \$TUXDIR/lib/tmtypesw.c, and may be used as a starting point. The recommended procedure for installing a new buffer type switch is to compile tmtypesw.c and store it as the only element in a library named libbuft.

On systems with shared object capability, build and install a new instance of libbuft.so. under \$TUXDIR/lib. All processes, including Oracle Tuxedo system processes like WSH, will then automatically have access to the new type switch without recompilation. On a Windows workstation, the shared object for the buffer type switch is named WBUFT.DLL. It should be stored in \$TUXDIR\bin.

On systems without shared object capability, build and install a new instance of libbuft.a under \$TUXDIR/lib. All processes needing to know about the new types must then be rebuilt, using buildclient(1) or buildserver(1). System processes like WSH may need to be rebuilt using special commands such as buildwsh(1).

See buffer (3c) for a description of the elements and routines in the buffer type switch. Also found there is a description of built in routines provided by the Oracle Tuxedo system (for example, _finit()) that applications can use when changing the system-provided buffer types.

The three routing functions provided by the system, _froute(), _vroute(), and _xroute(), are used for data-dependent routing of FML buffers, VIEW buffers, and XML buffers, respectively. See UBBCONFIG(5) for instructions on defining the routing criteria to be used by these three functions.

Files

\$TUXDIR/tuxedo/include/tmtypes.h—the type switch definition \$TUXDIR/lib/tmtypesw.c—the default type switch instantiation \$TUXDIR/lib/libbuft.so.—type switch shared object \$TUXDIR/lib/libbuft.a—type switch archive library

See Also

buffer(3c), typesw(5), UBBCONFIG(5)

typesw(5)

Name

typesw—Buffer type switch structure; parameters and routines needed for each buffer type

Synopsis

Buffer Type Structure

```
* The following definitions are in $TUXDIR/include/tmtypes.h
#define TMTYPELEN ED_TYPELEN
#define TMSTYPELEN ED STYPELEN
struct tmtype_sw_t {
  char subtype[TMSTYPELEN]; /* subtype of buffer */
  long dfltsize;
                            /* default size of buffer */
  /* buffer initialization function pointer */
  int (_TMDLLENTRY *initbuf) _((char _TM_FAR *, long));
  /* buffer reinitialization function pointer */
  int (_TMDLLENTRY *reinitbuf) _((char _TM_FAR *, long));
  /* buffer un-initialization function pointer */
  int (_TMDLLENTRY *uninitbuf) _((char _TM_FAR *, long));
  /* pre-send buffer manipulation func pointer */
  long (_TMDLLENTRY *presend) _((char _TM_FAR *, long, long));
  /* post-send buffer manipulation func pointer */
  void (_TMDLLENTRY *postsend) _((char _TM_FAR *, long, long));
  /* post-receive buffer manipulation func pointer*/
  long (_TMDLLENTRY *postrecv) _((char _TM_FAR *, long, long));
  /* XDR encode/decode function pointer */
  long (_TMDLLENTRY *encdec) _((int, char _TM_FAR *, long, char _TM_FAR *,
long));
  /* routing function pointer */
  int (_TMDLLENTRY *route) _((char _TM_FAR *, char _TM_FAR *, char _TM_FAR *,
      long, char _TM_FAR *));
  /* buffer filtering function pointer */
  int (_TMDLLENTRY *filter) _((char _TM_FAR *, long, char _TM_FAR *, long));
```

```
/* buffer formatting function pointer */
int (_TMDLLENTRY *format) _((char _TM_FAR *, long, char _TM_FAR *, char _TM_FAR *, long));

/* process buffer before sending, possibly generating copy */
long (_TMDLLENTRY *presend2) _((char _TM_FAR *, long, long, char _TM_FAR *, long, long _TM_FAR *));

/* Multibyte code-set encoding conversion function pointer*/
long (_TMDLLENTRY *mbconv) _((char _TM_FAR *, long, char _TM_FAR *, char _TM_FAR *, long, long _TM_FAR *));

/* this space reserved for future expansion */
void (_TMDLLENTRY *reserved[8]) _((void));

};

/* application types switch pointer
   * always use this pointer when accessing the table
   */
extern struct tmtype_sw_t *tm_typeswp;
```

Description

Each buffer type and subtype must have an entry in the tm_typesw array such that when a buffer is manipulated the appropriate routines are called. For the buffer types provided by the Oracle Tuxedo system, see tuxtypes (5).

An application programmer who wants to supply a customized buffer type can do so by adding an instance to the tm_typesw array in \$TUXDIR/lib/tmtypesw.c. (tuxtypes (5) shows how this can be done.) The semantics of the routines that must be supplied when adding a new type are specified in buffer (3c).

Files

```
$TUXDIR/tuxedo/include/tmtypes.h—the type switch definition
$TUXDIR/lib/tmtypesw.c—the type switch instantiation
```

See Also

```
buffer (3c), tuxtypes (5)
```

UBBCONFIG(5)

Name

UBBCONFIG—Text version of an Oracle Tuxedo configuration file.

Description

When an Oracle Tuxedo application is booted, the tmboot command refers to a binary configuration file called TUXCONFIG to get the information necessary for starting application servers and initializing the bulletin boards in an orderly sequence. This binary file cannot be created directly; it must be created from a text file called UBBCONFIG. To configure an application, an administrator creates a UBBCONFIG file (with a text editor) and loads the file into a binary version (TUXCONFIG) by running the tmloadcf(1) command. During the life of the application, the TUXCONFIG file is used by various Oracle Tuxedo administrative tools. tmadmin(1) uses the configuration file (or a copy of it) in its monitoring activity. tmshutdown(1) references the configuration file for information needed to shut the application down.

An Oracle Tuxedo UBBCONFIG file may be given any name as long as the content of the file conforms to the format described on this reference page. In addition, the TUXCONFIG file may be given any name; the actual name is the device or system filename specified in the TUXCONFIG environment variable.

For additional information pertaining to the entire UBBCONFIG file, see UBBCONFIG(5) Additional Information on page 545.

Definitions

A server is a process that accepts requests and sends replies for clients and other servers. A client originates requests and gets replies.

A resource manager is an interface and associated software providing access to a collection of information and/or processes. An example of a resource manager is a database management system; a resource manager instance is a particular instantiation of a database controlled by a DBMS. A distributed transaction is a transaction that spans multiple resource manager instances, is started with tpbegin(), and ended with tpcommit() or tpabort().

A server group is a resource manager instance and the collection of servers and/or services providing access to that resource manager instance on a particular machine. The XA interface associated with the group is used for transaction management. If a server does not access a resource manager instance or does not access it as part of a distributed transaction, it must be in a server group with a NULL XA interface. Similarly, clients run in a special client group that does

not have to be specified in the GROUPS section. The client group is not associated with a resource manager.

A remote domain is defined to be an environment for which the bulletin board for this Oracle Tuxedo system configuration is not available. Remote domains are not specified in the UBBCONFIG file, but rather through host-specific environment variables that are specified in host-specific reference pages.

Configuration File Format

A UBBCONFIG file is made up of nine possible specification sections. Lines beginning with an asterisk (*) indicate the beginning of a specification section. Each such line contains the name of the section immediately following the *. Allowable section names are:

- RESOURCES
- MACHINES
- GROUPS
- RMS
- NETGROUPS
- NETWORK
- SERVERS
- SERVICES
- INTERFACES
- ROUTING

The RESOURCES and MACHINES sections must be the first two sections and must be included in that order. The GROUPS section must precede the RMS, SERVERS, SERVICES, and ROUTING sections. The NETGROUPS section must precede the NETWORK section.

Parameters (except in the RESOURCES section) are generally specified by: KEYWORD = value; white space (space or tab character) is allowed on either side of the equal sign (=). This format sets KEYWORD to value. Valid keywords are described within each section.

Lines beginning with the reserved word DEFAULT contain parameter specifications that apply to any lines that follow them in the section in which they appear. Default specifications can be used in all sections other than the RESOURCES section. They can appear more than once in the same section. The format for these lines is:

DEFAULT: [optional KEYWORD=value pairs]

The values set on this line remain in effect until reset by another DEFAULT line, or until the end of the section is reached. These values can also be overridden on non-DEFAULT lines by placing the optional parameter setting on the line. If on a non-DEFAULT line, the parameter setting is valid for that line only; lines that follow revert to the default setting. If DEFAULT appears on a line by itself, all previously set defaults are cleared and their values revert to the system defaults.

If a value is *numeric*, standard C notation is used to denote the base, that is, 0x prefix for base 16 (hexadecimal), 0 prefix for base 8 (octal), and no prefix for base 10 (decimal). The range of acceptable values for a numeric parameter is given under the description of that parameter.

If a value is an *identifier* (a string value already known to the Oracle Tuxedo system such as APP_PW for the SECURITY parameter), standard C rules are typically used. A standard C *identifier* starts with an alphabetic character or underscore and contains only alphanumeric characters or underscores. The maximum allowable length of an identifier is 30 (not including the terminating NULL).

Note: There is no need to enclose an identifier in double quotes.

A value that is neither an integer number nor an identifier must be enclosed in double quotes. This value is a user-defined *string*. The maximum allowable length of a user-defined string is 78 characters (bytes), not including the terminating NULL. Exceptions to this rule are as follows:

- The CLOPT parameter, which can be 1024 characters in length
- The BUFTYPE, OPENINFO, and CLOSEINFO parameters, which can be 256 characters in length
- The TUXCONFIG, TUXDIR, APPDIR, TLOGDEVICE, ULOGPFX, ENVFILE, TMSNAME, RCMD, NADDR, NLSADDR, FADDR, and AOUT (in SERVERS section) parameters, which can be 256 characters in length as of Oracle Tuxedo release 8.1; string values for these parameters are limited to 78 characters in length for Oracle Tuxedo 8.0 or earlier.
- The SEC_PRINCIPAL_NAME, SEC_PRINCIPAL_LOCATION, and SEC_PRINCIPAL_PASSVAR parameters, which can be 51, 1023, and 31characters in length respectively (not including the terminating NULL)
- The RANGES parameter, which can be 2048 characters in length (except in Domains, where it can be 4096 characters in length)

In the RANGES parameter of the ROUTING section, certain special characters can be escaped inside a string using a backslash.

```
"\\" translates to a single backslash
```

where O+ is one, two, or three octal characters. "\0" translates to an embedded NULL character. "\xH+" or "\XH+" translates to a character whose hexadecimal value is H+ where H+ is one or more hexadecimal characters. "\y" (where 'y' is any character other than one of the previously mentioned characters) translates to 'y'; this produces a warning.

"#" (pound sign) introduces a comment. A newline ends a comment.

An identifier or a numeric constant must always be followed by white space (space or tab character), a newline character, or a punctuation character (pound sign, equals sign, asterisk, colon, comma, backslash, or period).

Blank lines and comments are ignored.

Comments can be freely attached to the end of any line.

Lines are continued by placing at least one tab after the newline. Comments cannot be continued.

RESOURCES Section

This section provides for user specification of the system-wide resources, such as the number of servers, and services which can exist within a service area. Lines in the RESOURCES section are of the form: KEYWORD value where KEYWORD is the name of the parameter, and value its associated value. Valid KEYWORDs are as follows:

```
AUTOTRAN {Y | N}
```

Specifies whether or not a transaction should automatically be started if a request message is received that is not already in transaction mode. The default is \mathbb{N} .

AUTOTRAN can be specified at two levels in the configuration hierarchy: RESOURCES section and SERVICES section. When specify it in RESOURCES section, it applies to all the application services supplied by this Oracle Tuxedo application whether they are described in SERVICES section or not. Once AUTOTRAN is specified in both RESOURCES and SERVICES section for a service, then for that service only, SERVICES level AUTOTRAN overrides the RESOURCES level value.

This parameter only impacts the ATMI interface.

[&]quot;\"" translates to a double quote

[&]quot;\n" translates to a newline

[&]quot;\t" translates to a tab

[&]quot;\f" translates to a formfeed

[&]quot;\O+" translates to a character whose octal value is O+

TRANTIME numeric value

Specifies the default timeout value in seconds for a transaction automatically started for the associated service in an application. The value must be greater than or equal to 0 and less than 2147483648. The default is 30 seconds. A value of 0 implies the maximum timeout value for the machine.

TRANTIME can be specified at two levels in the configuration hierarchy: RESOURCES section and SERVICES section. When specify it in RESOURCES section, it applies to all the services supplied by this Oracle Tuxedo application whether they are described in SERVICES section or not. Once TRANTIME is specified in both RESOURCES and SERVICES section for a service, then for that service only, SERVICES level TRANTIME overrides the RESOURCES level value.

This parameter only impacts the ATMI interface.

IPCKEY numeric_value

Specifies the numeric key for the well-known address in an Oracle Tuxedo system bulletin board. In a single processor environment, this key "names" the bulletin board. In a multiple processor environment, this key names the message queue of the DBBL. In addition, this key is used as a basis for deriving the names of resources other than the well-known address, such as the names for bulletin boards throughout a multiprocessor. IPCKEY must be greater than 32,768 and less than 262,143. This parameter is required.

MASTER string_value1 [,string_value2]

Specifies the machine on which the master copy of the TUXCONFIG file is found. Also, if the application is being run in MP mode, MASTER names the machine on which the DBBL should be run. <code>string_value2</code> names an alternate LMID location used during process relocation and booting. If the primary location is not available, the DBBL is booted at the alternate location and the alternate TUXCONFIG file found there is used. Both LMID values must name machines found in the MACHINES section and must be less than or equal to 30 characters in length. This parameter is required (even in SHM mode).

In an application that supports multiple release levels of the Oracle Tuxedo system on different machines, MASTER and BACKUP must always have a release with a number greater than or equal to all other machines in the application. This rule is not enforced during a "Hot Upgrade."

MODEL {SHM | MP}

Specifies the configuration type. This parameter is required and only one of the two settings can be specified. SHM (for shared memory) specifies a single machine configuration; only one machine may be specified in the MACHINES section. MP specifies a multi-machine configuration; MP must be specified if a networked application is being

defined. Note: to change *value* without relinking, servers must be built to support the models needed (see buildserver(1)).

DOMAINID string_value

Specifies the domain identification string. If not specified, the value "" is used. If the value of DOMAINID is a character string, it may contain a maximum of 30 characters (including the trailing NULL). If the value of DOMAINID is a string of hexadecimal digits, it may contain a maximum of 30 octets. If DOMAINID is specified, its value is included, as a parameter (-C dom=domainid), in any command output that reports on the processes associated with a particular domain, such as the output of the ps command. This comment is useful for an administrator managing multiple domains, who may have some difficulty, without this comment, in interpreting a single output stream that refers to several domains.

UID numeric_value

Specifies the numeric user ID to be associated with the IPC structures created for the bulletin board. This value should be a UNIX system user ID on the local system. If not specified, the value is taken to be the effective user ID of the user executing tmloadcf(1). The RESOURCES value for this parameter can be overridden in the MACHINES section on a per-processor basis.

GID numeric_value

Specifies the numeric group ID to be associated with the IPC structures created for the bulletin board. This value should be a valid UNIX system group ID on the local system. If GID is not specified, the effective group ID of the user executing tmloadcf(1) is used. The RESOURCES value for this parameter can be overridden in the MACHINES section on a per-processor basis.

PERM numeric_value

Specifies the numeric permissions associated with the IPC structures that implement the bulletin board. It is used to specify the read/write permissions for processes in the usual UNIX system fashion (that is, with an octal number such a 0600). If not specified, the permissions on the IPC structures default to 0600 (read/write access by same user only). The value can be between 0001 and 0777, inclusive. The RESOURCES value for this parameter can be overridden in the MACHINES section on a per-processor basis.

MAXACCESSERS numeric value

Specifies the default maximum number of clients and servers that can be simultaneously connected to the bulletin board on any particular machine in this application. This value must be greater than 0 and less than 32,768. If not specified, the default maximum number is 50. The RESOURCES value for this parameter can be overridden in the MACHINES section on a per-machine basis.

System administration processes, such as the BBL, restartsry, cleanupsry, tmshutdown(), and tmadmin(), need not be accounted for in this value, but the DBBL, all bridge processes, all system-supplied and application server processes, and all potential client processes at a particular site need to be counted. (Examples of system-supplied servers are AUTHSVR, TMQUEUE, TMQFORWARD, TMUSREVT, TMSYSEVT, TMS—see TMSNAME parameter in GROUPS section, TMS_QM, GWTDOMAIN, and WSL.) If the application is booting workstation listeners (WSLs) at a particular site, both the WSLs and the number of potential workstation handlers (WSHs) that may be booted need to be counted.

Note that for Oracle Tuxedo pre-release 7.1 (6.5 or earlier), both the MAXACCESSERS and MAXSERVERS parameters for an application play a part in the user license checking scheme. Specifically, a machine is not allowed to boot if the number of MAXACCESSERS for that machine + the number of MAXACCESSERS for the machine (or machines) already running in the application is greater than the number of MAXSERVERS + user licenses for the application. Thus, the total number of MAXACCESSERS for an application must be less than or equal to the number of MAXSERVERS + user licenses for the application.

Note also that the user license checking scheme in Oracle Tuxedo release 7.1 or later considers only the following two factors when performing its checks: the number of user licenses for an application and the number of licenses currently in use for the application. When all user licenses are in use, no new clients are allowed to join the application.

MAXSERVERS numeric value

Specifies the maximum number of servers to be accommodated in the bulletin board server table for this application. This value must be greater than 0 and less than 8192. If not specified, the default is 50.

All instances of system-supplied and application servers available to an application need to be accounted for in the bulletin board server table, which is a global table, meaning that the same server table resides on each machine in the application. Examples of system-supplied servers are AUTHSVR, TMQUEUE, TMQFORWARD, TMUSREVT, TMSYSEVT, TMS (see TMSNAME parameter in GROUPS section), TMS_QM, GWTDOMAIN, and WSL.

Administration of each Oracle Tuxedo system site adds approximately one system-supplied server.

MAXSERVICES numeric_value

Specifies the maximum total number of services to be accommodated in the services table of the bulletin board. This value must be greater than 0 and less than 1,048,575. To calculate an adequate value, be sure to count the number of services used by both application servers and system servers, such as the BBL, DBBL, BRIDGE, TMS, and any other system servers needed by the application. If not specified, the default is 100.

MAXGROUPS numeric_value

Specifies the maximum number of configured server groups to be accommodated in the group table of the bulletin board. This value must be greater than or equal to 100 and less than 32,768. If not specified, the default is 100.

MAXNETGROUPS numeric value

Specifies the maximum number of configured network groups to be accommodated in the NETWORK section of the TUXCONFIG file. This value must be greater than or equal to 1 and less than 8192. If not specified, the default is 8.

MAXMACHINES numeric_value

Specifies the maximum number of configured machines to be accommodated in the machine tables of the bulletin board. This value must greater than or equal to 256 and less than 8,191. If not specified, the default is 256.

MAXQUEUES numeric_value

Specifies the maximum number of server request queues to be accommodated in the queue table of the bulletin board. This value must greater than or equal to 1 and less than 8,192. If not specified, the value is set to the configured value for MAXSERVERS. Interoperability with releases prior to 5.0 requires that this value be equal to the configured value for MAXSERVERS.

MAXACLGROUPS numeric value

Specifies the maximum number of group identifiers that can be used for ACL permissions checking. The maximum group identifier that can be defined is TA_MAXACLGROUPS - 1. This value must be greater than or equal to 1 and less than or equal to 16,384. If not specified, the default is 16,384.

MAXGTT numeric_value

Specifies the maximum number of simultaneous global transactions in which any particular machine in this application can be involved. It must be greater than or equal to 0 and less than 32,768. If not specified, the default is 100. The RESOURCES value for this parameter can be overridden in the MACHINES section on a per-machine basis.

MAXCONV numeric_value

Specifies the maximum number of simultaneous conversations in which clients and servers on any particular machine in this application can be involved. It must be greater than 0 and less than 32,768. If not specified, the default is 64 if any conversational servers are defined in the SERVERS section, or 1 otherwise. The maximum number of simultaneous conversations per server is 64. The RESOURCES value for this parameter can be overridden in the MACHINES section on a per-machine basis.

MAXBUFTYPE numeric_value

Specifies the maximum number of buffer types that can be accommodated in the buffer type table in the bulletin board. It must be greater than 0 and less than 32,768. If not specified, the default is 16.

MAXBUFSTYPE numeric value

Specifies the maximum number of buffer subtypes that can be accommodated in the buffer subtype table in the bulletin board. It must be greater than 0 and less than 32,768. If not specified, the default is 32.

MAXDRT numeric_value

Specifies the maximum number of configured data-dependent routing criteria entries. It must be greater than or equal to 0 and less than 32,768. If not specified, the default is determined from the configured ROUTING section entries.

MAXRFT numeric_value

Specifies the maximum number of data-dependent routing range field table entries. It must be greater than or equal to 0 and less than 32,768. If not specified, the default is determined from the configured ROUTING section entries.

MAXRTDATA numeric_value

Specifies in bytes the maximum string pool space to be accommodated in the bulletin board string pool table for data-dependent routing range strings. This value must be greater than or equal to 0 and less than 32,761. If not specified, the default is determined from the configured ROUTING section entries.

Strings and carrays specified within the RANGES values in the ROUTING section are stored in the string pool. Additional space should be allocated to allow for run-time growth.

MAXSPDATA numeric_value

Specifies in bytes the maximum string pool space to be accommodated in the bulletin board common string pool. This value must be greater than or equal to 0 and less than or equal to 2147483640. This parameter applies only to applications running Oracle Tuxedo 8.1 or later software.

Oracle Tuxedo system needs the bulletin board string pool size (MAXQUEUES * 257 * 2 + 8224) at a minimum, where MAXQUEUES is the configured or default value of parameter MAXQUEUES in the same *RESOURCE section. If this parameter is not configured or the specified value is smaller than the minimum required size, Oracle Tuxedo system automatically changes the value to the minimum required size.

For applications for which extensive dynamic configuration is anticipated (for example, anticipating the addition of six more machines to an Oracle Tuxedo application),

administrators can use the MAXSPDATA parameter to increase the size of the common string pool. Note that adjusting the size of the common string pool has no effect on the size of the of the routing string pool controlled by the MAXRTDATA parameter. The two string pools are separate.

Regardless of the value specified for MAXSPDATA, the Oracle Tuxedo system will *not* allocate an amount of string pool space outside of a system-calculated range based on (1) the strings actually specified in the TUXCONFIG file and (2) the amount of space that would be required if all 256-byte capable strings were specified. The tmloadcf(1) command will report a warning if the user-specified value is outside of this range and then set the value to the closest acceptable value.

Note that of the TUXCONFIG parameters whose maximum allowable length has been increased to 256 bytes, only the GROUPS section TMSNAME parameter and the SERVERS section AOUT and RCMD parameters are actually stored in the bulletin board. The others are read in at process startup time and stored in process memory.

Note: If TSAM Event Plug-in is used in Tuxedo application, MAXSPDATA should be configured explicitly for additional TSAM Plug-in event rules storage. For more information, see Oracle TSAM Agent in the *Oracle TSAM Administration Guide*.

MAXTRANTIME numeric_value

Specifies in seconds the maximum timeout allowed for transactions started in or received by this Oracle Tuxedo application. This value must be greater than or equal to 0 and less than or equal to 2147483647. The default is 0, which indicates that no global transaction timeout limit is in effect. This parameter applies only to applications running Oracle Tuxedo 8.1 or later software.

If the MAXTRANTIME timeout value is less than the TRANTIME timeout value specified for an AUTOTRAN service or the timeout value passed in a tpbegin(3c) call to start a transaction, the timeout for a transaction is reduced to the MAXTRANTIME value.

MAXTRANTIME has no effect on a transaction started on a machine running Oracle Tuxedo 8.0 or earlier software, except that when a machine running Oracle Tuxedo 8.1 or later software is infected by the transaction, the transaction timeout value is capped—reduced if necessary—to the MAXTRANTIME value configured for that machine.

Even if the TRANTIME value specified in the SERVICES section of the UBBCONFIG file is greater than the MAXTRANTIME value, the tmloadcf(1) command loads the configuration without error. Any Oracle Tuxedo 8.1 or later machine infected with the AUTOTRAN transaction will automatically reduce the transaction timeout to the MAXTRANTIME value configured for that machine.

CMTRET {COMPLETE | LOGGED}

Specifies the initial setting of the TP_COMMIT_CONTROL characteristic for all client and server processes in an Oracle Tuxedo system application. If value is LOGGED, the TP_COMMIT_CONTROL characteristic is initialized to TP_CMT_LOGGED; otherwise, it is initialized to TP_CMT_COMPLETE. If CMTRET is not specified, the default is COMPLETE. See the description of the Oracle Tuxedo System ATMI function, tpscmt, for details on the setting of this characteristic.

LDBAL {Y | N}

Specifies whether or not load balancing should be performed. If LDBAL is not specified, the default is Y. It is recommended that if each service maps to one and only one queue, set LDBAL to N because load balancing is automatic.

If you set LDBAL to Y, server load balancing is performed automatically. Each interface request is routed to the server with the smallest total load. The routing of a request to a server causes the server's total to be increased by the LOAD factor of the CORBA interface requested.

When load balancing is not activated and multiple servers offer the same CORBA interface, the first available queue receives the request.

SYSTEM_ACCESS {FASTPATH | PROTECTED} [, NO_OVERRIDE]

Specifies the default mode used by Oracle Tuxedo system libraries within application processes to gain access to internal tables of the Oracle Tuxedo system. FASTPATH specifies that the internal tables are accessible by Oracle Tuxedo system libraries via unprotected shared memory for fast access. PROTECTED specifies that while the internal tables are accessible by Oracle Tuxedo system libraries via shared memory, the shared memory for these tables is *not* accessible outside of the Oracle Tuxedo system libraries. NO_OVERRIDE can be specified (either alone or in conjunction with FASTPATH or PROTECTED) to indicate that the mode selected cannot be overridden by an application process using flags available for use with tpinit(3c) or TPINITIALIZE(3cb1). If SYSTEM_ACCESS is not specified, the default mode is FASTPATH.

Limitation: Setting SYSTEM_ACCESS to PROTECTED may not be effective for multithreaded servers because it is possible that while one thread is executing Oracle Tuxedo code, which means it is attached to the bulletin board, another thread might be executing user code. The Oracle Tuxedo system cannot prevent such situations.

OPTIONS {[LAN | SSL | MIGRATE | NO_XA | NO_AA], *}

Specifies options that are used. If two or more options are given, they are separated by commas. The identifier LAN indicates that this is a networked application. The identifier MIGRATE indicates that server group migration can be done.

If SSL is not specified, LLE is used. In order for SSL to take effect, the tlisten(1) -s option must be specified.

Note: If the UBBCONFIG *RESOURCES Section and tlisten SSL settings are not in sync, the application will not boot.

If MIGRATE is specified, LAN should also be specified (except for the case where the configuration runs on a single multiprocessor computer).

The identifier NO_XA indicates that XA transactions are not allowed. The identifier NO_AA indicates that the auditing and authorization functions will not be called. This parameter is optional, and the default is no options.

USIGNAL {SIGUSR1 | SIGUSR2}

Specifies the signal to be used if SIGNAL-based notification is used. The legal values for this parameter are SIGUSR1 and SIGUSR2. SIGUSR2 is the default for this parameter. USIGNAL may be specified even if SIGNAL-based notification is not selected with the NOTIFY parameter, because callers of tpinit() may choose signal-based notification.

SECURITY {NONE | APP_PW | USER_AUTH | ACL | MANDATORY_ACL}

Specifies the type of application security to be enforced. If not specified, this parameter defaults to NONE. The value APP_PW indicates that application password security is to be enforced (clients must provide the application password during initialization). Setting APP_PW causes tmloadcf to prompt for an application password. The value USER_AUTH is similar to APP_PW but, in addition, indicates that per-user authentication will be done during client initialization. The value ACL is similar to USER_AUTH but, in addition, indicates that access control checks will be done on service names, queue names, and event names. If an associated ACL is not found for a name, it is assumed that permission is granted. The value MANDATORY_ACL is similar to ACL but permission is denied if an associated ACL is not found for the name.

SSL_RENEGOTIATION numeric_value

Specifies the renegotiaton interval (in seconds) for SSL information. It must be greater than or equal to 0 and less than or equal to 2,147,483,647. The default value is 0.

AUTHSVC string_value

Specifies the name of an application authentication service that is invoked by the system for each client joining the system. This parameter requires that the SECURITY identifier be set to USER_AUTH, ACL, or MANDATORY_ACL. (For upward compatibility, setting both SECURITY APP_PW and AUTHSVC implies SECURITY USER_AUTH.) The parameter value must be 127 characters or less in length. For SECURITY level USER_AUTH, the default service name, if not specified, is AUTHSVC. For SECURITY level ACL or MANDATORY_ACL, the default service name, if not specified, is . . AUTHSVC.

Note that the system-supplied authentication server, AUTHSVR, advertises the authentication service as AUTHSVC when SECURITY is set to USER_AUTH, and as ..AUTHSVC when SECURITY is set to ACL or MANDATORY_ACL. AUTHSVC and ..AUTHSVC point to the same authentication service.

Note also that string values AUTHSVC and ..AUTHSVC are *identifiers*, meaning that there is no need to surround AUTHSVC or ..AUTHSVC with double quotes.

SCANUNIT numeric_value

The interval of time (in seconds) between which periodic scans are done by the BBL to find old transactions and timed-out blocking calls within service requests. This value is used as the basic unit of scanning by the BBL. It affects the granularity with which transaction timeout values can be specified on tpbegin() and the blocking timeout value specified with the BLOCKTIME parameter. The SANITYSCAN, BBLQUERY, DBBLWAIT, and BLOCKTIME parameters are multipliers of this unit for other timed operations within the system. SCANUNIT must be a multiple of 2 or 5 greater than 0 and less than or equal to 60 seconds. The default is 10 seconds.

SANITYSCAN numeric_value

Sets a multiplier of the basic SCANUNIT between sanity checks of the system. The value SCANUNIT must be greater than 0. If this parameter is not specified, the default is set so that (SCANUNIT * SANITYSCAN) is approximately 120 seconds. Sanity checks include checking servers as well as the bulletin board data structure itself. Each BBL checks that all servers on its machine are viable; that is, the server hasn't terminated abnormally and is not looping. Processes deemed not viable are either cleaned up, or restarted depending on the options with which they were started. Following that, the BBL sends a message (without reply) to the DBBL to indicate it is okay.

DBBLWAIT numeric value

Sets a multiplier of the basic SCANUNIT for the maximum amount of wall time a DBBL should wait for replies from all its BBLs before timing out. Every time the DBBL forwards a request to its BBLs, it waits for all of them to reply with a positive acknowledgment before replying to the requester. This option can be used for noticing dead or insane BBLs in a timely manner. The value of DBBLWAIT must be greater than 0. If this parameter is not specified, the default is set so that (SCANUNIT * DBBLWAIT) is the greater of SCANUNIT or 20 seconds.

BBLQUERY numeric_value

Sets a multiplier of the basic SCANUNIT between status checks by the DBBL of all BBLs. The DBBL checks to ensure that all BBLs have reported in within the BBLQUERY cycle. If a BBL has not been heard from, the DBBL sends a message to that BBL asking for status. If no reply is received, the BBL is partitioned. The value of BBLQUERY must be greater

than 0. If this parameter is not specified, the default is set so that (SCANUNIT * BBLQUERY) is approximately 300 seconds.

BLOCKTIME numeric value

Sets a multiplier of the basic SCANUNIT after which a blocking call (for example, receiving a reply) times out. The value of BLOCKTIME must be greater than 0. If this parameter is not specified, the default is set so that (SCANUNIT * BLOCKTIME) is approximately 60 seconds.

NOTIFY {DIPIN | SIGNAL | THREAD | IGNORE}

Specifies the default notification detection method to be used by the system for unsolicited messages sent to client processes. This default can be overridden on a per-client basis using the appropriate tpinit() flag value. Note that once unsolicited messages are detected, they are made available to the application through the application-defined unsolicited message handling routine identified via the tpsetunsol() function (tpnotify()).

The value DIPIN specifies that dip-in-based notification detection should be used. This means that the system will only detect notification messages on behalf of a client process while within ATMI calls. The point of detection within any particular ATMI call is not defined by the system and dip-in detection will not interrupt blocking system calls. DIPIN is the default notification detection method.

The value SIGNAL specifies that signal-based notification detection should be used. This means that the system sends a signal to the target client process after the notification message has been made available. The system installs a signal catching routine on behalf of clients selecting this method of notification.

All signaling of native client processes is done by administrative system processes and not by application processes. Therefore, only native clients running with the same UNIX system user identifier as the application administrator can be notified using the SIGNAL method. Workstation clients may use the SIGNAL method, regardless of which user identifier they are running under.

Note: The SIGNAL notification method is not available for MS-DOS clients, and is not available for multithreaded or multicontexted clients.

The value THREAD specifies that THREAD notification detection should be used. This means that the system dedicates a separate thread for the receipt of unsolicited messages and dispatches the unsolicited message handler in that thread. Only one unsolicited message handler executes at one time per Oracle Tuxedo application association. This value is allowed only on platforms that offer support for multi-threading. COBOL clients cannot use THREAD notification. Clients that are written in COBOL or that run on a platform on

which threads are not supported will have their notification method changed to DIPIN if they accept the UBBCONFIG default notification method and the UBBCONFIG default notification method is THREAD. In contrast, if such a client specifies thread notification explicitly in the parameters to tpinit() or TPINITIALIZE(), the call to this function will return an error.

The value IGNORE specifies that by default notification messages are to be ignored by application clients. This would be appropriate in applications where only clients that request notification at tpinit() time should receive unsolicited messages.

SEC_PRINCIPAL_NAME string_value [0..511]

Specifies the security principal name identification string to be used for authentication purposes by an application running Oracle Tuxedo 7.1 or later software. This parameter may contain a maximum of 511 characters (excluding the terminating NULL character). The principal name specified for this parameter becomes the identity of one or more system processes running in this application.

SEC_PRINCIPAL_NAME can be specified at any of the following four levels in the configuration hierarchy: RESOURCES section, MACHINES section, GROUPS section, and SERVERS section. A principal name at a particular configuration level can be overridden at a lower level. If SEC_PRINCIPAL_NAME is not specified at any of these levels, the principal name for the application defaults to the DOMAINID string specified in the RESOURCES section for this application.

Note that SEC_PRINCIPAL_NAME is one of a trio of parameters, the other two being SEC_PRINCIPAL_LOCATION and SEC_PRINCIPAL_PASSVAR. The latter two parameters pertain to opening decryption keys during application booting for the system processes running in an Oracle Tuxedo 7.1 or later application. When only SEC_PRINCIPAL_NAME is specified at a particular level, the system sets each of the other two parameters to a NULL (zero length) string.

SEC_PRINCIPAL_LOCATION string_value [0..1023]

Specifies the location of the file or device where the decryption (private) key for the principal specified in SEC_PRINCIPAL_NAME resides. This parameter may contain a maximum of 1023 characters (excluding the terminating NULL character).

SEC_PRINCIPAL_LOCATION can be specified at any of the following four levels in the configuration hierarchy: RESOURCES section, MACHINES section, GROUPS section, and SERVERS section. When specified at any of these levels, this parameter must be paired with the SEC_PRINCIPAL_NAME parameter; otherwise, its value is ignored. (SEC_PRINCIPAL_PASSVAR is optional; if not specified, the system sets it to a NULL—zero length—string.)

SEC_PRINCIPAL_PASSVAR string_value [0..31]

Specifies the variable in which the password for the principal specified in SEC_PRINCIPAL_NAME is stored. This parameter may contain a maximum of 31 characters (excluding the terminating NULL character).

SEC_PRINCIPAL_PASSVAR can be specified at any of the following four levels in the configuration hierarchy: RESOURCES section, MACHINES section, GROUPS section, and SERVERS section. When specified at any of these levels, this parameter must be paired with the SEC_PRINCIPAL_NAME parameter; otherwise, its value is ignored. (SEC_PRINCIPAL_LOCATION is optional; if not specified, the system sets it to a NULL—zero length—string.)

During initialization, the administrator must provide the password for each of the decryption keys configured with SEC_PRINCIPAL_PASSVAR. (tmloadcf(1) prompts for the password.) The system automatically encrypts the password entered by the administrator and assigns each encrypted password to the associated password variable.

SIGNATURE_AHEAD $numeric_value$ (1 <= num <= 2147483647)

Specifies the number of seconds into the future that a digital signature's timestamp is allowed to be, when compared to the local machine's clock. If not specified, the default is 3600 seconds (one hour). This parameter applies only to applications running Oracle Tuxedo 7.1 or later software.

SIGNATURE_BEHIND numeric_value (1 <= num <= 2147483647)

Specifies the number of seconds into the past that a digital signature's timestamp is allowed to be, when compared to the local machine's clock. If not specified, the default is 604800 seconds (one week). This parameter applies only to applications running Oracle Tuxedo 7.1 or later software.

SIGNATURE_REQUIRED {Y | N}

Specifies whether or not every process running in this application requires a digital signature on its input message buffer. If not specified, the default is N. This parameter applies only to applications running Oracle Tuxedo 7.1 or later software.

SIGNATURE_REQUIRED can be specified at any of the following four levels in the configuration hierarchy: RESOURCES section, MACHINES section, GROUPS section, and SERVICES section. Setting SIGNATURE_REQUIRED to Y at a particular level means that signatures are required for all processes running at that level or below.

ENCRYPTION_REQUIRED {Y | N}

Specifies whether or not every process running in this application requires an encrypted input message buffer. If not specified, the default is N. This parameter applies only to applications running Oracle Tuxedo 7.1 or later software.

ENCRYPTION_REQUIRED can be specified at any of the following four levels in the configuration hierarchy: RESOURCES section, MACHINES section, GROUPS section, and SERVICES section. Setting ENCRYPTION_REQUIRED to Y at a particular level means that encryption is required for all processes running at that level or below.

MACHINES Section

The MACHINES section specifies the logical names for physical machines for the configuration. It also specifies parameters specific to a given machine. The MACHINES section must contain an entry for each physical processor used by the application. Entries have the form:

```
ADDRESS required_parameters [optional_parameters]
```

where ADDRESS is the physical name of a processor, for example, the value produced by the UNIX system uname -n command. On a Windows system, the value can be set using the Computer Name value in the Network Control Panel and must be specified in upper case. The length of the entire ADDRESS must be 30 characters or less. If the name is not an identifier, it must be enclosed in double quotes.

If the LAN option is not specified, only one machine name can appear in this section. One of the required <code>KEYWORDs</code> is LMID, which is the logical machine <code>string_value</code> assigned to the physical machine. An LMID <code>string_value</code> must be unique within the MACHINES section of the configuration file.

```
LMID = string_value
```

Specifies that <code>string_value</code> is to be used in other sections as the symbolic name for <code>ADDRESS</code>. This name cannot contain a comma, and must be 30 characters or less. This parameter is required. There must be an <code>LMID</code> line for every machine used in a configuration.

These parameters are required:

TUXCONFIG = string_value[2..256] (up to 64 bytes for Oracle Tuxedo 8.0 or earlier)

This is the absolute pathname of the file or device where the binary TUXCONFIG file is found on this machine. The administrator need only maintain one TUXCONFIG file, namely the one that is pointed to by the TUXCONFIG environment variable on the MASTER machine. Copies on other machines of this master TUXCONFIG file are synchronized with the MASTER machine automatically when the system is booted. This parameter must be specified for each machine. If TUXOFFSET is specified, the Oracle Tuxedo filesystem starts at that number of blocks from the beginning of the TUXCONFIG device (see TUXOFFSET below). See ENVFILE in the MACHINES section for a discussion of how this value is used in the environment.

Note: The pathname specified for this parameter must match exactly (including case) the pathname specified for the TUXCONFIG environment variable. Otherwise, tmloadcf(1) cannot be run successfully.

TUXDIR = string_value[2..256] (up to 78 bytes for Oracle Tuxedo 8.0 or earlier)

This is the absolute pathname of the directory where the Oracle Tuxedo system software is found on this machine. This parameter must be specified for each machine and the pathname should be local to each machine; in other words, <code>TUXDIR</code> should not be on a remote filesystem. If the machines of a multiprocessor application have different Oracle Tuxedo system releases installed, check the *Oracle Tuxedo Release Notes* for the higher level release to make sure you will get the functionality you expect. See <code>ENVFILE</code> in the <code>MACHINES</code> section for a discussion of how this value is used in the environment.

APPDIR = string_value[2..256] (up to 78 bytes for Oracle Tuxedo 8.0 or earlier)

The value specified for this parameter is the absolute pathname of the application directory and is the current directory for all application and administrative servers booted on this machine. The absolute pathname can optionally be followed by a colon-separated list of other pathnames. In a configuration where SECURITY is set, each application must have its own distinct APPDIR. See ENVFILE in the MACHINES section for a discussion of how this value is used in the environment.

Optional parameters are:

UID = number

Specifies the numeric user ID to be associated with the IPC structures created for the bulletin board. The valid range is 0-2147483647. If not specified, the default is the value specified in the RESOURCES section.

GID = number

Specifies the numeric group ID to be associated with the IPC structures created for the bulletin board. The valid range is 0-2147483647. If not specified, the default is the value specified in the RESOURCES section.

PERM = number

Specifies the numeric permissions associated with the IPC structures that implement the bulletin board. It is used to specify the read/write permissions for processes in the usual UNIX system fashion (that is, with an octal number such as 0600). The value can be between 0001 and 0777, inclusive. If not specified, the default is the value specified in the RESOURCES section.

$BRTHREADS = \{Y \mid N\}$

Specifies whether the Bridge process for this machine is configured for multithreaded execution (Y) or single-threaded execution (N). The default is N. This parameter applies only to applications running Oracle Tuxedo 8.1 or later software.

Setting BRTHREADS to Y makes sense only if a machine has multiple CPUs. However, having multiple CPUs is not a prerequisite for setting BRTHREADS to Y.

Configurations with BRTHREADS set to Y on the local machine and BRTHREADS set (or defaulted) to N on the remote machine are allowed, but the throughput between the machines will not be greater than that for the single-threaded Bridge process.

A Bridge process configured for single-threaded or multithreaded execution can interoperate with a Bridge process running in an earlier release of Oracle Tuxedo or WebLogic Enterprise: Oracle Tuxedo release 8.0 or earlier, WebLogic Enterprise release 5.1 or earlier. In general, a threaded Bridge can interoperate with an unthreaded Bridge because there are no external functional or behavioral changes due to the threading.

Note: If BRTHREADS=Y and the Bridge environment contains TMNOTHREADS=Y, the Bridge starts up in threaded mode and logs a warning message to the effect that the Bridge is ignoring the TMNOTHREADS setting. The TMNOTHREADS environment variable was added to the Oracle Tuxedo product in release 8.0.

MAXACCESSERS = number

Specifies the maximum number of clients and servers that can be simultaneously connected to the bulletin board on this machine. This value must be greater than 0 and less than 32,768. If not specified, the default is the MAXACCESSERS value specified in the RESOURCES section.

System administration processes, such as the BBL, restartsry, cleanupsry, tmshutdown(), and tmadmin(), need not be accounted for in this value, but the DBBL, all bridge processes, all system-supplied and application server processes, and all potential client processes at this site need to be counted. (Examples of system-supplied servers are AUTHSVR, TMQUEUE, TMQFORWARD, TMUSREVT, TMSYSEVT, TMS—see TMSNAME parameter in GROUPS section, TMS_QM, GWTDOMAIN, and WSL.) If the application is booting workstation listeners (WSLs) at this site, both the WSLs and the number of potential workstation handlers (WSHs) that may be booted need to be counted.

Note that for Oracle Tuxedo pre-release 7.1 (6.5 or earlier), both the MAXACCESSERS and MAXSERVERS (see MAXSERVERS in RESOURCES section) parameters for an application play a part in the user license checking scheme. Specifically, a machine is not allowed to boot if the number of MAXACCESSERS for that machine + the number of MAXACCESSERS for the machine (or machines) already running in the application is greater than the number of

MAXSERVERS + user licenses for the application. Thus, the total number of MAXACCESSERS for an application must be less than or equal to the number of MAXSERVERS + user licenses for the application.

Note also that the user license checking scheme in Oracle Tuxedo release 7.1 or later considers only the following two factors when performing its checks: the number of user licenses for an application and the number of licenses currently in use for the application. When all user licenses are in use, no new clients are allowed to join the application.

MAXWSCLIENTS = number

Specifies the number of accesser entries on this machine to be reserved for Workstation clients (as opposed to native clients). If specified, the value must be greater than or equal to 0 and less than 32,768. If not specified, the default is 0.

The number specified here takes a portion of the total accesser slots specified with MAXACCESSERS, meaning that the accesser slots reserved for MAXWSCLIENTS are unavailable for use by other clients and servers on this machine. It is an error to set this number greater than MAXACCESSERS.

The MAXWSCLIENTS parameter is only used when the Oracle Tuxedo system Workstation feature is used. The appropriate setting of this parameter helps to conserve interprocess communication (IPC) resources since Workstation client access to the system is multiplexed through an Oracle Tuxedo system-supplied surrogate, the workstation handler (WSH).

MAXACLCACHE = number

Specifies the number of entries in the cache used for ACL entries when SECURITY is set to ACL or MANDATORY_ACL. The appropriate setting of this parameter helps to conserve on shared memory resources and yet reduce the number of disk access to do ACL checking. This value must be greater than or equal to 10 and less than or equal to 32,000. The default is 100.

MAXCONV = number

Specifies the maximum number of simultaneous conversations in which clients and servers on this machine can be involved. It must be greater than 0 and less than 32,768. If not specified, the default is the MAXCONV value specified in the RESOURCES section. The maximum number of simultaneous conversations per server is 64.

MAXPENDINGBYTES = number

Specifies a limit for the amount of space that can be allocated for messages waiting to be transmitted by the bridge process. *number* must be between 100,000 and MAXLONG.

MAXGTT = number

Specifies the maximum number of simultaneous global transactions in which this machine can be involved. It must be greater than or equal to 0 and less than 32,768. If not specified, the default is the value specified in the RESOURCES section.

TYPE = string value

Used for grouping machines into classes. TYPE can be set to any string value that is 15 characters or less. If two machines have the same TYPE value, data encoding/decoding is bypassed when sending data between the machines. TYPE can be given any string value. It is used simply for comparison. The TYPE parameter should be used when the application involves a heterogeneous network of machines or when different compilers are used on the machines in the network. If not specified, the default is the NULL string, which matches any other entry that does not have a value specified.

CMPLIMIT = string_value1[, string_value2]

Specifies the threshold message size for messages bound to remote processes (string_value1) and local processes (string_value2) respectively, at which automatic data compression will take place. Both values must be either a non-negative numeric value or the string MAXLONG. If not specified, the default for this parameter is MAXLONG.

NETLOAD = numeric value

Specifies the additional load to be added when computing the cost of sending a service request from this machine to another machine. It must be greater than or equal to 0 and less than 32,768. If not specified, the default is 0.

SPINCOUNT = numeric value

Specifies the number of attempts that should be made at user level to lock the bulletin board before blocking processes on a UNIX semaphore. This value must be greater than or equal to 0. A value of 0 indicates that the spincount built into the delivered binary should be used. If set, this parameter causes the TMSPINCOUNT environment variable to be ignored. This varies from platform to platform. The default for this parameter is 0.

TLOGDEVICE = string_value[0..256] (up to 64 bytes for Oracle Tuxedo 8.0 or earlier)

Specifies the Oracle Tuxedo filesystem that contains the DTP transaction log (TLOG) for this machine. The TLOG is stored as an Oracle Tuxedo system VTOC table on the device. If this parameter is not specified, the machine is assumed to not have a TLOG.

TLOGOFFSET = offset

Specifies the numeric offset in pages (from the beginning of the device) to the start of the Oracle Tuxedo filesystem that contains the DTP transaction log for this machine. The offset must be greater than or equal to 0 and less than the number of pages on the device. The default is 0.

TLOGNAME = string_value

Specifies the name of the DTP transaction log for this machine. If not specified, the default is TLOG. If more than one TLOG exists on the same TLOGDEVICE, they must have unique names. TLOGNAME must be different from the name of any other table on the configuration where the TLOG table is created. It must be 30 characters or less.

TLOGSIZE = size

Specifies the numeric size, in pages, of the DTP transaction log for this machine. It must be greater than 0 and less than or equal to 2048, subject to the amount of available space on the Oracle Tuxedo filesystem. If not specified, the default is 100 pages.

ULOGPFX = string_value[0..256] (up to 78 bytes for Oracle Tuxedo 8.0 or earlier)

Specifies the absolute pathname prefix of the path for the userlog(3c) message file on this machine. The value of ULOGPFX for a given machine is used to create the userlog(3c) message file for all servers, clients, and administrative processes executed on that machine. If this parameter is not specified, \$APPDIR/ULOG is used. "mmddyy" (month, day, year) is appended to the prefix to get the actual log filename.

TIIXOFFSET = offset

Specifies the numeric offset in pages (from the beginning of the device) to the start of the Oracle Tuxedo filesystem that contains the TUXCONFIG file for this machine. The offset must be greater than or equal to 0 and less than the number of pages on the device. The default offset is 0. The value of TUXOFFSET, if non-zero, is placed in the environment of all servers booted on a machine. See ENVFILE in the MACHINES section for a discussion of how this value is used in the environment.

ENVFILE = string_value[0..256] (up to 78 bytes for Oracle Tuxedo 8.0 or earlier)

Specifies that all clients and servers on the machine are to be executed with the environment specified in the named file. If the value specifies an invalid filename, no values are added to the environment. Lines must be of the form <code>ident=value</code> where <code>ident</code> begins with an underscore or alphabetic character, and contains only underscore or alphanumeric characters. Within the <code>value</code>, strings of the form qent are expanded when the file is processed using variables already in the environment. (Forward referencing is not supported and if a value is not set, the variable is replaced with the empty string). Backslash (\) may be used to escape the dollar sign and itself. All other shell quoting and escape mechanisms are ignored and the expanded <code>value</code> is placed into the environment.

Client programs process only the MACHINES ENVFILE during tpinit().

When booting servers, local servers inherit the environment of tmboot (1) and remote servers (not on the MASTER) inherit the environment of tlisten(1). TUXCONFIG, TUXDIR, and APPDIR are also put into the environment when a server is booted based on

the information in the associated MACHINES entry. An attempt to reset these three variables to another value will not be allowed and will result in a warning. tmboot and tlisten process the machine ENVFILE before starting the server, allowing for the environment to indicate necessary pathnames for finding executable and dynamically loaded files. Once the server is running, as part of server initialization (before the application gets control in tpsvrinit()), a server will read and export variables from both the machine and server ENVFILE files. If a variable is set in both the machine and server ENVFILE, the value in the server ENVFILE will override the value in the machine ENVFILE.

PATH and LD_LIBRARY_PATH are treated specially. Before a server is activated, the machine ENVFILE is scanned to find the first occurrence of a PATH or LD_LIBRARY_PATH variable; embedded environment variables within either PATH variable are not expanded. PATH and LD_LIBRARY_PATH are used to find pathnames for executable and dynamically loaded files. PATH will always be prefixed with:

```
${APPDIR}:${TUXDIR}/bin:/bin:
```

if the value doesn't already begin with this string. This PATH will be used as a search path for servers that are specified with a simple or relative pathname. LD_LIBRARY_PATH will always be prefixed with:

```
${APPDIR}:${TUXDIR}/lib:/lib:/usr/lib:
```

if the value doesn't already begin with this string. SHLIB_PATH is set on HPUX and LIBPATH is set on AIX instead of LD_LIBRARY_PATH.

Limitation: On Windows box, by convention, a network PATH contains no drive letters. With that in mind, if PATH set is started by only one backslash character (for example, "\pathToSet"), one more backslash would be automatically generated afterwards at startup to match UNC (Windows Network) Path syntax.

```
SEC_PRINCIPAL_NAME = string_value [0..511]
```

Specifies the security principal name identification string to be used for authentication purposes by an application running Oracle Tuxedo 7.1 or later software. This parameter may contain a maximum of 511 characters (excluding the terminating NULL character). The principal name specified for this parameter becomes the identity of one or more system processes running on this machine.

SEC_PRINCIPAL_NAME can be specified at any of the following four levels in the configuration hierarchy: RESOURCES section, MACHINES section, GROUPS section, and SERVERS section. A principal name at a particular configuration level can be overridden at a lower level. If SEC_PRINCIPAL_NAME is not specified at any of these levels, the principal name for the application defaults to the DOMAINID string specified in the RESOURCES section for this application.

Note that SEC_PRINCIPAL_NAME is one of a trio of parameters, the other two being SEC_PRINCIPAL_LOCATION and SEC_PRINCIPAL_PASSVAR. The latter two parameters pertain to opening decryption keys during application booting for the system processes running in an Oracle Tuxedo 7.1 or later application. When only SEC_PRINCIPAL_NAME is specified at a particular level, the system sets each of the other two parameters to a NULL (zero length) string.

SEC_PRINCIPAL_LOCATION = string_value [0..1023]

Specifies the location of the file or device where the decryption (private) key for the principal specified in SEC_PRINCIPAL_NAME resides. This parameter may contain a maximum of 1023 characters (excluding the terminating NULL character).

SEC_PRINCIPAL_LOCATION can be specified at any of the following four levels in the configuration hierarchy: RESOURCES section, MACHINES section, GROUPS section, and SERVERS section. When specified at any of these levels, this parameter must be paired with the SEC_PRINCIPAL_NAME parameter; otherwise, its value is ignored. (SEC_PRINCIPAL_PASSVAR is optional; if not specified, the system sets it to a NULL—zero length—string.)

SEC_PRINCIPAL_PASSVAR = string_value [0..31]

Specifies the variable in which the password for the principal specified in SEC_PRINCIPAL_NAME is stored. This parameter may contain a maximum of 31 characters (excluding the terminating NULL character).

SEC_PRINCIPAL_PASSVAR can be specified at any of the following four levels in the configuration hierarchy: RESOURCES section, MACHINES section, GROUPS section, and SERVERS section. When specified at any of these levels, this parameter must be paired with the SEC_PRINCIPAL_NAME parameter; otherwise, its value is ignored. (SEC_PRINCIPAL_LOCATION is optional; if not specified, the system sets it to a NULL—zero length—string.)

During initialization, the administrator must provide the password for each of the decryption keys configured with SEC_PRINCIPAL_PASSVAR. (tmloadcf(1) prompts for the password.) The system automatically encrypts the password entered by the administrator and assigns each encrypted password to the associated password variable.

SIGNATURE_REQUIRED = {Y | N}

Specifies whether or not every process running on this machine requires a digital signature on its input message buffer. If not specified, the default is N. This parameter applies only to applications running Oracle Tuxedo 7.1 or later software.

SIGNATURE_REQUIRED can be specified at any of the following four levels in the configuration hierarchy: RESOURCES section, MACHINES section, GROUPS section, and

SERVICES section. Setting SIGNATURE_REQUIRED to Y at a particular level means that signatures are required for all processes running at that level or below.

ENCRYPTION_REQUIRED = {Y | N}

Specifies whether or not every process running on this machine requires an encrypted input message buffer. If not specified, the default is N. This parameter applies only to applications running Oracle Tuxedo 7.1 or later software.

ENCRYPTION_REQUIRED can be specified at any of the following four levels in the configuration hierarchy: RESOURCES section, MACHINES section, GROUPS section, and SERVICES section. Setting ENCRYPTION_REQUIRED to Y at a particular level means that encryption is required for all processes running at that level or below.

```
SICACHEENTRIESMAX = string_value
```

represents the maximum number of service cache entries any process is to hold on this machine. It must be greater than or equal to 0 and less than 32,768. If a value is not specified, the default is 500. If the value is set to 0, no service caching will be performed by any process on this machine. The maximum value this attribute can take is 32,767. All clients on this machine will use this value.

Note: Unlike the corresponding attribute in the SERVERS section, this parameter cannot take the string DEFAULT as a valid value.

GROUPS Section

This section provides information about server groups. This section must have at least one server group defined in it (which can be added via tmconfig, wtmconfig(1) after the TUXCONFIG file has been created). A server group entry provides a logical name for a collection of servers and/or services on a machine. The logical name is used as the value of the SRVGRP parameter in the SERVERS section to identify a server as part of this group. SRVGRP is also used in the SERVICES section to identify a particular instance of a service with its occurrences in the group. Other GROUPS parameters associate this group with a specific resource manager instance (for example, the employee database). Lines within the GROUPS section have the form:

```
GROUPNAME required_parameters [Optional_parameters]
```

where GROUPNAME specifies the logical name (string_value) of the group. The group name must be unique within all group names in the GROUPS section and LMID values in the MACHINES section and cannot contain an asterisk (*), comma, or colon. It must be 30 characters or less.

Required parameters are:

LMID = string_value1 [, string_value2]

Specifies that this group of servers resides on the machine symbolically named by <code>string_value1</code> in the MACHINES section (or the default in SHM mode). Each LMID value must be 30 characters or less. Up to two logical machine names can be specified. The second logical name, if given and if server group migration is enabled, indicates the machine to which the server group can be migrated.

GRPNO = number

Specifies the numeric group number associated with this server group. This number must be greater than 0 and less than 30000, and must be unique among all entries in the GROUPS section.

Optional parameters are:

TMSNAME = string_value[0..256] (up to 78 bytes for Oracle Tuxedo 8.0 or earlier)

Specifies the name of the transaction manager server a .out associated with this group. This parameter must be specified for any group entry whose servers will participate in distributed transactions (transactions across multiple resource managers—and possibly machines—that are started with tpbegin(), and ended with tpcommit()/tpabort()). It specifies the file (string_value) to be executed by tmboot(1) when booting the server group. The value TMS is reserved to indicate use of the NULL XA interface. If a non-empty value other than TMS is specified, a TLOGDEVICE must be specified for the machine(s) associated with the LMID value(s) for this entry. A unique server identifier is selected automatically for each TM server, and the servers will be restartable an unlimited number of times.

ENVFILE = string_value[0..256] (up to 78 bytes for Oracle Tuxedo 8.0 or earlier)

Specifies that all servers in the group are to be executed with the environment specified in the named file. If the value specifies an invalid filename, no values are added to the environment. Lines must be of the form <code>ident=value</code> where <code>ident</code> contains only underscore or alphanumeric characters. Within the <code>value</code>, strings of the form \${env} are expanded when the file is processed using variables already in the environment. (Forward referencing is not supported and if a value is not set, the variable is replaced with an empty string.) A backslash (\) may be used to escape the dollar sign and itself. All other shell quoting and escape mechanisms are ignored and the expanded <code>value</code> is placed in the environment.

The ENVFILE is read after the MACHINES section ENVFILE (if one exists) and before the SERVERS section ENVFILE (if one is specified).

TMSCOUNT = number

Specifies the number of transaction manager servers to start for the associated group, if TMSNAME is specified. This parameter is optional and the default is 3. If specified and the

value is non-zero, the minimum value is 2 and the maximum value is 256. It is recommended to set TA_TMSCOUNT to less than 11 to save resources. The servers are set up in an MSSQ set automatically.

SEC_PRINCIPAL_NAME = string_value [0..511]

Specifies the security principal name identification string to be used for authentication purposes by an application running Oracle Tuxedo 7.1 or later software. This parameter may contain a maximum of 511 characters (excluding the terminating NULL character). The principal name specified for this parameter becomes the identity of one or more system processes running in this group.

SEC_PRINCIPAL_NAME can be specified at any of the following four levels in the configuration hierarchy: RESOURCES section, MACHINES section, GROUPS section, and SERVERS section. A principal name at a particular configuration level can be overridden at a lower level. If SEC_PRINCIPAL_NAME is not specified at any of these levels, the principal name for the application defaults to the DOMAINID string specified in the RESOURCES section for this application.

Note that SEC_PRINCIPAL_NAME is one of a trio of parameters, the other two being SEC_PRINCIPAL_LOCATION and SEC_PRINCIPAL_PASSVAR. The latter two parameters pertain to opening decryption keys during application booting for the system processes running in an Oracle Tuxedo 7.1 or later application. When only SEC_PRINCIPAL_NAME is specified at a particular level, the system sets each of the other two parameters to a NULL (zero length) string.

SEC_PRINCIPAL_LOCATION = string_value [0..1023]

Specifies the location of the file or device where the decryption (private) key for the principal specified in SEC_PRINCIPAL_NAME resides. This parameter may contain a maximum of 1023 characters (excluding the terminating NULL character).

SEC_PRINCIPAL_LOCATION can be specified at any of the following four levels in the configuration hierarchy: RESOURCES section, MACHINES section, GROUPS section, and SERVERS section. When specified at any of these levels, this parameter must be paired with the SEC_PRINCIPAL_NAME parameter; otherwise, its value is ignored. (SEC_PRINCIPAL_PASSVAR is optional; if not specified, the system sets it to a NULL—zero length—string.)

SEC_PRINCIPAL_PASSVAR = string_value [0..31]

Specifies the variable in which the password for the principal specified in SEC_PRINCIPAL_NAME is stored. This parameter may contain a maximum of 31 characters (excluding the terminating NULL character).

SEC_PRINCIPAL_PASSVAR can be specified at any of the following four levels in the configuration hierarchy: RESOURCES section, MACHINES section, GROUPS section, and SERVERS section. When specified at any of these levels, this parameter must be paired with the SEC_PRINCIPAL_NAME parameter; otherwise, its value is ignored. (SEC_PRINCIPAL_LOCATION is optional; if not specified, the system sets it to a NULL—zero length—string.)

During initialization, the administrator must provide the password for each of the decryption keys configured with SEC_PRINCIPAL_PASSVAR. (tmloadcf(1) prompts for the password.) The system automatically encrypts the password entered by the administrator and assigns each encrypted password to the associated password variable.

SIGNATURE_REQUIRED = {Y | N}

Specifies whether or not every process running in this group requires a digital signature on its input message buffer. If not specified, the default is N. This parameter applies only to applications running Oracle Tuxedo 7.1 or later software.

SIGNATURE_REQUIRED can be specified at any of the following four levels in the configuration hierarchy: RESOURCES section, MACHINES section, GROUPS section, and SERVICES section. Setting SIGNATURE_REQUIRED to Y at a particular level means that signatures are required for all processes running at that level or below.

ENCRYPTION_REQUIRED = {Y | N}

Specifies whether or not every process running in this group requires an encrypted input message buffer. If not specified, the default is N. This parameter applies only to applications running Oracle Tuxedo 7.1 or later software.

ENCRYPTION_REQUIRED can be specified at any of the following four levels in the configuration hierarchy: RESOURCES section, MACHINES section, GROUPS section, and SERVICES section. Setting ENCRYPTION_REQUIRED to Y at a particular level means that encryption is required for all processes running at that level or below.

OPENINFO = string_value

Specifies the resource manager dependent information needed when opening the resource manager for this group. The value must be enclosed in double quotes and must be less than or equal to 256 characters in length.

This value is ignored if the TMSNAME parameter for this group is *not* set or is set to TMS. If the TMSNAME parameter is set to a value other than TMS but the OPENINFO string is set to the NULL string ("") or is not specified, a resource manager exists for the group but does not require any information for executing an open operation.

The format of the OPENINFO string is dependent on the requirements of the vendor providing the underlying resource manager. The information required by the vendor must be prefixed with the published name of the vendor's transaction (XA) interface followed immediately by a colon (:).

For Oracle Tuxedo /Q databases, the format is:

```
# On UNIX #

OPENINFO = "TUXEDO/QM: qmconfig: qspace"

# On Windows #

OPENINFO = "TUXEDO/QM: qmconfig; qspace"
```

where TUXEDO/QM is the published name of the Oracle Tuxedo/Q XA interface, *qmconfig* is replaced with the name of the QMCONFIG (see qmadmin(1)) on which the queue space resides, and *qspace* is replaced with the name of the queue space. For Windows, the separator after *qmconfig* must be a semicolon (;).

For other vendors' databases, the format of the OPENINFO string is specific to the particular vendor providing the underlying resource manager. As an example, the following OPENINFO string demonstrates the type of information needed when opening the Oracle resource manager.

```
OPENINFO="Oracle_XA:
Oracle_XA+Acc=P/Scott/****+SesTm=30+LogDit=/tmp"
```

Oracle_XA is the published name of the Oracle XA interface. The series of five asterisks (*) in the OPENINFO string pertains to the encrypting of a password, which is described in the paragraphs that follow.

Passwords passed to a resource manager in the OPENINFO string can be stored in either clear text or encrypted form. To encrypt a password, first enter a series of five or more continuous asterisks in the OPENINFO string at the place where you want the password to go. Then load the UBBCONFIG file by running tmloadcf(1). When tmloadcf() encounters the string of asterisks, it prompts you to create a password. For example:

```
tmloadcf -y /usr5/apps/bankapp/myubbconfig
Password for OPENINFO (SRVGRP=BANKB3):
password
```

tmloadcf(1) stores the password in the TUXCONFIG file in encrypted form. If you then regenerate the UBBCONFIG file from the TUXCONFIG file using tmunloadcf(), the password is printed in the regenerated UBBCONFIG file in encrypted form with @@ as delimiters. For example:

```
OPENINFO="Oracle_XA:
Oracle_XA+Acc=P/Scott/@@A0986F7733D4@@+SesTm=30+LogDit=/tmp"
```

When tmloadcf() encounters an encrypted password in a UBBCONFIG file generated by tmunloadcf(), it does not prompt the user to create a password.

```
CLOSEINFO = string_value
```

Specifies the resource manager dependent information needed when closing the resource manager for this group. The value must be enclosed in double quotes and must be less than or equal to 256 characters in length. Note that a CLOSEINFO string is not used for Oracle Tuxedo /Q databases.

This value is ignored if the TMSNAME parameter for this group is *not* set or is set to TMS. If the TMSNAME parameter is set to a value other than TMS but the CLOSEINFO string is set to the NULL string ("") or is not specified, a resource manager exists for the group but does not require any information for executing a close operation.

The format of the CLOSEINFO string is dependent on the requirements of the vendor providing the underlying resource manager. The information required by the vendor must be prefixed with the published name of the vendor's transaction (XA) interface followed immediately by a colon (:).

```
MRM = \{Y \mid N\}
```

Specifies whether this server group can support multiple RMs or not. The default is N. Only when defined MRM=Y, then an entry in *RMS section can specify one RM for this server group. If define MRM=Y for a server group which group number is SRVGRP, then besides this server group, an series of implicit server groups which group numbers from SRVGRP+1 to SRVGRP+31 inclusive will be occupied. That means the users can't define any other server groups which group number is between SRVGRP+1 SRVGRP+31 inclusive.

RMS Section

This section provides RMs information used to support multiple RMs for one server group using MRM=Y. This allows the application server in a group to establish multiple connections with different RMs during one transaction. In the RMS section, each entry describes one RM for a server group. If the group requires multiple RMs support, multiple entries must be specified in this section. The general format for entries in this section is:

```
RMSNAME required_parameters [optional_parameters]
```

where RMSNAME specifies the logical name of the RMS entry. This name must be unique within all entry names in the RMS section and cannot contain an asterisk (*), comma, or colon. It must be 30 characters or less.

Listing 8 provides a multiple RMS configuration example. This example specifies three RMs for the server group GROUP1. So the application server of GROUP1 can establish three connections to MRM1 and MRM2 and a default connection which is specified in GROUP section.

Listing 8 Multiple RMS Configuration Example

```
*GROUPS
# Default RM must be configured in here.
GROUP1 LMID=simple GRPNO=7 TMSNAME=ORATMS TMSCOUNT=2
OPENINFO="Oracle_XA:Oracle_XA+Acc=P/scott/tiger+sqlNet=tsam+SesTm=600+MaxC
ur=5+LogDir=. "
CLOSEINFO=NONE MRM=Y
GROUP2 LMID=simple GRPNO=39
*RMS
MRM1
        RMID=1 SRVGRP=GROUP1
TMSNAME=ORATMS1 TMSCOUNT=2 AUTO=Y
OPENINFO="Oracle_XA:Oracle_XA+Acc=P/scott/tiger+sqlNet=tsam+SesTm=600+MaxC
ur=5+LogDir=. "
CLOSEINFO=NONE
MRM2
        RMID=2 SRVGRP=GROUP1
TMSNAME=ORATMS2 TMSCOUNT=3 AUTO=N
```

```
OPENINFO="Oracle_XA:Oracle_XA+Acc=P/scott/tiger+sqlNet=orac+SesTm=600+MaxC
ur=5+LogDir=. "
CLOSEINFO=NONE
.....
*SERVERS
.....
```

Required parameters are:

```
SRVGRP = string value
```

Specifies the group name with which this RM is associated. string_value must be the logical name associated with a server group in the *GROUPS section. It must be 30 characters or less. This association with an entry in the GROUP section means that all the application servers in this group can establish the connection with this RM. It also specifies that all the parameters which are defined in the group entry will pass to this entry, for example, ENVFILE, SEC_PRINCIPAL_NAME, SEC_PRINCIPAL_LOCATION, SEC_PRINCIPAL_PASSVAR, SIGNATURE_REQUIRED and ENCRYP_REQUIRED. All RMS entries must have a server group parameter specified.

```
RMID = number
```

Specifies an integer that uniquely identifies a RM within a group. Identifiers must be between 1 and 31 inclusive. This parameter must be present on every RMS entry.

Optional parameters are:

```
TMSNAME = string_value[0..256]
```

Specifies the name of the transaction manager server a.out associated with the group specified by SRVGRP. This parameter must be specified for any group entry whose servers use this RM and participate in distributed transactions (transactions across multiple resource managers-and possibly machines-that are started with tpbegin(), and ended with tpcommit()/tpabort()). It specifies the file (string_value) to be executed by tmboot(1) when booting the server group. The value TMS is reserved to indicate use of the NULL XA interface. If a non-empty value other than TMS is specified, a TLOGDEVICE must be specified for the machine(s) associated with the LMID value(s) in the associated group entry. A unique server identifier is selected automatically for each TM server, and the servers will be restartable an unlimited number of times.

```
TMSCOUNT = number
```

Specifies the number of transaction manager servers to start for the associated RM in one server group, if TMSNAME is specified. This parameter is optional and the default is 3. If specified and the value is non-zero, the minimum value is 2 and the maximum value is 256. The servers are set up in an MSSQ set automatically.

The total number of all the TMSCOUNT for one server group must between 1 and 256 inclusive.

```
OPENINFO = string_value
```

Specifies the resource manager dependent information needed when opening the resource manager for the associated group. The value must be enclosed in double quotes and must be less than or equal to 256 characters in length.

This value is ignored if the TMSNAME parameter for this group is not set or is set to TMS. If the TMSNAME parameter is set to a value other than TMS but the OPENINFO string is set to the NULL string ("") or is not specified, a resource manager exists for the group but does not require any information for executing an open operation. The format of the OPENINFO string is dependent on the requirements of the vendor providing the underlying resource manager. The information required by the vendor must be prefixed with the published name of the vendor's transaction (XA) interface followed immediately by a colon (:). For Oracle Tuxedo /Q databases, the format is:

```
# On UNIX #
OPENINFO = "TUXEDO/QM:qmconfig:qspace"
# On Windows #
OPENINFO = "TUXEDO/QM:qmconfig;qspace"
```

where TUXEDO/QM is the published name of the Oracle Tuxedo/Q XA interface, qmconfig is replaced with the name of the QMCONFIG (see qmadmin(1)) on which the queue space resides, and qspace is replaced with the name of the queue space. For Windows, the separator after qmconfig must be a semicolon (;). For other vendors' databases, the format of the OPENINFO string is specific to the particular vendor providing the underlying resource manager. As an example, the following MOPENINFO string demonstrates the type of information needed when opening the Oracle resource manager.

```
The published name of the Oracle XA interface is: OPENINFO="Oracle_XA: Oracle_XA+Acc=P/Scott/*****+SesTm=30+LoqDit=/tmp" Oracle_XA.
```

The series of five asterisks (*) in the OPENINFO string pertains to the encrypting of a password. Passwords passed to a resource manager in the OPENINFO string can be stored in either clear text or encrypted form. To encrypt a password, first enter a series of five or more continuous asterisks in the OPENINFO string at the place where you want the password to go. Then load the UBBCONFIG file by running tmloadcf(1). When

tmloadcf() encounters the string of asterisks, it prompts you to create a password. For example: tmloadcf -y /usr5/apps/bankapp/myubbconfig.

Password for OPENINFO (RMS entry name= BANKB3):

password tmloadcf(1) stores the password in the TUXCONFIG file in encrypted form. If you then regenerate the UBBCONFIG file from the TUXCONFIG file using tmunloadcf(), the password is printed in the regenerated UBBCONFIG file in encrypted form with @@ as delimiters. For example: OPENINFO="Oracle_XA: Oracle_XA+Acc=P/Scott/@@A0986F7733D4@@+SesTm=30+LogDit=/tmp" When tmloadcf() encounters an encrypted password in a UBBCONFIG file generated by tmunloadcf(), it does not prompt the user to create a password.

CLOSEINFO = string_value

Specifies the resource manager dependent information needed when closing the resource manager for this group. The value must be enclosed in double quotes and must be less than or equal to 256 characters in length. Note that a CLOSEINFO string is not used for Oracle Tuxedo /Q databases.

This value is ignored if the TMSNAME parameter for this group is not set or is set to TMS. If the TMSNAME parameter is set to a value other than TMS but the CLOSEINFO string is set to the NULL string ("") or is not specified, a resource manager exists for the group but does not require any information for executing a close operation. The format of the CLOSEINFO string is dependent on the requirements of the vendor providing the underlying resource manager. The information required by the vendor must be prefixed with the published name of the vendor's transaction (XA) interface followed immediately by a colon (:).

 $AUTO = \{Y \mid N\}$

If AUTO=Y is specified, the connection to the RM is established via tpopen() when the servers are booted up. When a client calls the service (which is monitored by TMS), the corresponding RM xa_start is invoked automatically. If AUTO=N is specified, you must invoke tprmopen and tmrmstart explicitly in their application servers. The default is Y. If the TMSNAME parameter is set to NULL, this item is ignored. The number of the RMS entries which belong to the same server group with AUTO=Y must be between 0 and 15 inclusive.

NETGROUPS Section

The NETGROUPS section describes the network groups available to the application in the LAN environment. Any pair of machines may be in any number of network groups. Two communicating nodes use the priority mechanism in order to determine how to communicate between elements of its group.

Every LMID must be a member of the default network group, DEFAULTNET. Machines running Oracle Tuxedo releases earlier than release 6.4 (in which NETGROUPS became available) can belong only to the DEFAULTNET network group. The network group number (NETGRPNO) for DEFAULTNET is 0 (zero), and may not be changed. The default priority of DEFAULTNET, however, may be modified.

The general format for entries in this section is:

```
NETGROUP required_parameters [optional_parameters]
```

where *NETGROUP* is the network group name. If *NETGROUP* is equal to DEFAULTNET then the entry describes the default network group.

Required parameters are:

```
NETGRPNO = numeric_value
```

This is a unique network group number which must be assigned by the administrator for use in failover and failback situations. If this entry describes DEFAULTNET, the numeric value must be 0 (zero).

Optional parameters are:

```
NETPRIO = numeric_value
```

Specifies the priority of this network group. A pair of machines in multiple network groups of the same priority will communicate in parallel over the priority band as long as no network group of a higher priority is available. If all the network links of a certain priority band have been torn down by the administrator or by network conditions, the next lowest priority band is used. Retries of the higher priority bands will be attempted. (For more information, see *Setting Up an Oracle Tuxedo Application*.) This value must be greater than zero and less than 8192. If not specified, the default is 100. Note that this is the only parameter of the DEFAULTNET that can be altered.

Note: Parallel data circuits are prioritized by network group number (NETGRPNO) within priority group number.

NETWORK Section

The NETWORK section describes the network configuration for a LAN environment. For each processor on which a bridge server is located, an entry must be placed in the NETWORK section giving the network address of the bridge process. An error is generated if this section exists and LAN is not specified for the OPTIONS parameter of the RESOURCES section.

The general format for entries in this section is:

LMID required_parameters [optional_parameters]

where *LMID* is the logical machine where the bridge process is placed. *LMID* must have direct access to the network device to be used (as given in the BRIDGE parameter).

Required parameters are:

NADDR = string_value[0..256] (up to 78 bytes for Oracle Tuxedo 8.0 or earlier)

Specifies the complete network listening address for the Bridge process on this *LMID*. The listening address for a bridge is the means by which it is contacted by other bridge processes participating in the application. If <code>string_value</code> has the form "0xhex-digits" or "\\xhex-digits", it must contain an even number of valid hex digits. These forms, which are translated internally into a character array containing TCP/IP addresses, may also be in either of the following two forms as shown in Table 71.

Table 71 Ipv4 and IPv6 Address Formats

IPv4	IPv6
//IP:port	//[IPv6 address]:port
//hostname:port_number	//hostname:port_number
//#.#.#.#:port_number	Hex format is not supported

hostname is resolved to a TCP/IP host address at the time the address is bound using the locally configured name resolution facilities accessed via an operating system command. The "#.#. #" is the dotted decimal format where each # represents a decimal number in the range 0 to 255. Port_number is a decimal number in the range 0 to 65535, the hexadecimal representations of the string specified.

Note: Some port numbers may be reserved for the underlying transport protocols (such as TCP/IP) used by your system. Check the documentation for your transport protocols to find out which numbers, if any, are reserved on your system.

Optional parameters are:

BRIDGE = string_value

Specifies the device name to be used by the Bridge process for this *LMID* to access the network. This value is required for participation in a networked application via a TLI-based Oracle Tuxedo system binary. This parameter is not needed for sockets-based Oracle Tuxedo system binaries.

NLSADDR = string_value[0..256] (up to 78 bytes for Oracle Tuxedo 8.0 or earlier)

Specifies the network address used by the tlisten(1) process servicing the network for this LMID. The network address used for NLSADDR is of the same format as that specified for the NADDR parameter above. If the address has the form "0xhex-digits" or "\\xhex-digits", it must contain an even number of valid hex digits. TCP/IP addresses may be in the "//#.#.#.#:port" format. tmloadcf(1) prints an error if NLSADDR is missing on any entry but the MASTER LMID, for which it prints a warning. However, if NLSADDR is missing on the MASTER LMID, tmadmin(1) will not be able to run in administrator mode on remote machines; it will be limited to read-only operations. This also means that the backup site will be unable to reboot the master site after failure.

Note: TCP/IP IPv4 and IPv6 addressing is the same as NADDR.

FADDR = string_value[0..256] (up to 78 bytes for Oracle Tuxedo 8.0 or earlier)

Specifies the network address used by the local machine when connecting to other machines. This parameter, along with the FRANGE parameter, determines the range of TCP/IP ports to which a process attempts to bind before making an outbound connection. This address must be a TCP/IP address. The port portion of the TCP/IP address represents the base address from which a range of TCP/IP ports can be bound by the process. The FRANGE parameter specifies the size of the range. For example, if this address is //mymachine.bea.com:30000 and FRANGE is 200, all native processes attempting to make outbound connections from this LMID will bind a port on mymachine.bea.com between 30000 and 30200. If not set, this parameter defaults to the empty string, which implies the operating system chooses a local port randomly.

Note: TCP/IP IPv4 and IPv6 addressing is the same as NADDR.

FRANGE = number

Specifies the range of TCP/IP ports to which a native process attempts to bind before making an outbound connection. The FADDR parameter specifies the base address of the range. For example, if the FADDR parameter is set to //mymachine.bea.com:30000 and FRANGE is set to 200, all native processes attempting to make outbound connections from this LMID will bind a port on mymachine.bea.com between 30000 and 30200. The valid range is 1-65535. The default is 1.

MINENCRYPTBITS = {0 | 40 | 56 | 128}

Specifies the minimum level of encryption required when a network link to this machine is being established. 0 means no encryption, while 40, 56, and 128 specify the encryption key length (in bits). If this minimum level of encryption cannot be met, link establishment fails. The default is 0.

Note: The link-level encryption value of 40 bits is provided for backward compatibility.

MAXENCRYPTBITS = {0 | 40 | 56 | 128}

Specifies the maximum level of encryption allowed when a network link is being established. 0 means no encryption, while 40, 56, and 128 specify the encryption length (in bits). The default is 128.

Note: The link-level encryption value of 40 bits is provided for backward compatibility.

NETGROUP = string_value

string_value is the network group associated with this network entry. If unspecified, the default, Defaultnet, is assumed. The Netgroup parameter, if not set to Defaultnet, must have previously appeared as a group name in the Netgroups section of the file. All network entries with a Netgroup Defaultnet are represented in the T_MACHINE class of the TM_MIB, while Network entries associated with any other Netgroup are represented in the T_Netmap class of the TM_MIB to interoperate with previous releases.

SERVERS Section

This section provides information on the initial conditions for servers started in the system. The notion of a server as a process that continually runs and waits for a server group's service requests to process, may or may not apply to a particular remote environment. For many environments, the operating system or perhaps a remote gateway will be the sole dispatcher of services; when either of these is the case, only SERVICE table entries (see next section) and no SERVER table entries need be specified for remote program entry points; Oracle Tuxedo system gateway servers would advertise and queue remote domain service requests. Host-specific reference pages must indicate whether or not UBBCONFIG server table entries apply in their particular environments, and if so, the corresponding semantics. Lines within the SERVERS section have the form:

AOUT required_parameters [optional_parameters]

where AOUT specifies the file (string_value) to be executed by tmboot (1). tmboot executes AOUT on the machine specified for the server group to which the server belongs. tmboot searches for the AOUT file on its target machine. Thus, AOUT must exist in a filesystem on that machine. (Of course, the path to AOUT can include RFS connections to filesystems on other machines.) If a relative pathname for a server is given, the search for AOUT is done first in APPDIR, then in TUXDIR/bin, then in /bin, and then in path, where path is the value of the last PATH= line appearing in the machine environment file, if one exists. The values for APPDIR and TUXDIR are taken from the appropriate machine entry in the TUXCONFIG file. See ENVFILE in the MACHINES section for a more detailed discussion.

For Oracle Tuxedo 8.1 or later, the maximum length of *AOUT* in the SERVERS section is 256 bytes. For Oracle Tuxedo 8.0 or earlier, the maximum length of *AOUT* in the SERVERS section is 78 bytes.

Required parameters are:

```
SRVGRP = string_value
```

Specifies the group name for the group in which the server is to run. <code>string_value</code> must be the logical name associated with a server group in the <code>GROUPS</code> section. It must be 30 characters or less. This association with an entry in the <code>GROUPS</code> section means that <code>AOUT</code> is executed on the machine with the <code>LMID</code> specified for the server group. It also specifies the <code>GRPNO</code> for the server group and parameters to pass when the associated resource manager is opened. All server entries must have a server group parameter specified.

```
SRVID = number
```

Specifies an integer that uniquely identifies a server within a group. Identifiers must be between 1 and 30,000 inclusive. This parameter must be present on every server entry.

The optional parameters are divided into two categories: boot options and run-time options. Boot options are used by tmboot (1) when it executes a server. Once running, a server reads its entry from the configuration file to determine its run-time options. The unique server ID is used to find the right entry.

Optional boot parameters are:

```
CLOPT = string_value
```

Specifies servopts (5) options to be passed to AOUT when booted. If none is specified, the default is -A. string_value can be up to 1024 bytes in length.

```
SEQUENCE = number
```

Specifies when this server should be booted or shutdown relative to other servers. If the SEQUENCE parameter is not specified, servers are booted in the order found in the SERVERS section (and shut down in the reverse order). If a mixture of servers with and without sequence numbers is given, all servers with sequence numbers are booted first from low to high sequence number, then all servers without sequence numbers are booted in the order they appear in the configuration file. Sequence numbers must be in the range between 1 and 9999.

MIN = number

Specifies the minimum number of occurrences of the server to boot by tmboot. If an RQADDR is specified and MIN is greater than 1, the servers will form an MSSQ set. The server identifiers for the servers will be SRVID up to SRVID + MAX - 1. All occurrences of the server will have the same sequence number, as well as any other server parameters.

The value range for MIN is 0 to 1000. If not specified, the default is 1. Servers with a MIN=0 value will not be booted when tmboot -y is executed. This gives users in a multi-server environment the flexibility to boot servers as needed, and therefore reduce boot time.

MAX = number

Specifies the maximum number of occurrences of the server that can be booted. Initially, tmboot boots MIN servers, and additional servers can be booted up to MAX occurrences using the -i option of tmboot to specify the associated server identifier. The value range for MAX is MIN to 1000. If not specified, the default is the same value as MIN.

Optional run-time parameters are:

ENVFILE = string_value[0..256] (up to 78 bytes for Oracle Tuxedo 8.0 or earlier)

requests the addition of the values in this file to the environment of the server during its initialization. If a server is associated with a server group that can be migrated to a second machine, the ENVFILE must be in the same location on both machines.

Note that this file is processed after the server starts. Therefore, it cannot be used to set the pathnames used to find executable or dynamically loaded files needed to execute the server; use the machine <code>ENVFILE</code> instead. See <code>ENVFILE</code> in the MACHINES section for a discussion of how this file is used to modify the environment.

$CONV = \{Y \mid N\}$

Specifies whether or not the server is a conversational server. Connections can only be made to conversational servers, and rpc requests (via tpacall() or tpcall()) can only be made to non-conversational servers. The default is N.

RQADDR = string_value

Specifies the symbolic name of the request queue for AOUT. It must be 30 characters or less. If not specified, a unique key (GRPNO.SRVID) is chosen for a queue that AOUT accesses. Specifying the same RQADDR and same executable name for more than one server is the way multiple server, single queue (MSSQ) sets are achieved. If two servers are given an RQADDR with the same queue name, they must be in the same server group.

RQPERM = number

Specifies the numeric permissions on the request queue. *number* is specified in the usual UNIX fashion (for example, 0600). If RQPERM is not specified, and a PERM is specified in the RESOURCES section, that value is used. Otherwise, a value 0666 is used. The value can be between 0001 and 0777, inclusive.

$REPLYQ = \{Y \mid N\}$

Specifies whether a reply queue should be established for the AOUT. If Y is specified, the reply queue is created on the same LMID as the AOUT. The default is N. For servers in an MSSQ set, servers that expect replies should have REPLYQ set to Y.

Note: The value of REPLYQ for conversational servers is always forced to Y, regardless of the value assigned to it in the UBBCONFIG file.

RPPERM = number

Specifies the numeric permissions on the reply queue. number is specified in the usual UNIX fashion (for example, 0600). If RPPERM is not specified, the default 0666 is used. If requests and replies are both read from the same queue, only RQPERM need be specified; RPPERM is ignored. The value can be between 0001 and 0777, inclusive.

RCMD = string_value[0..256] (up to 78 bytes for Oracle Tuxedo 8.0 or earlier)

If AOUT is restartable, this parameter specifies the command that should be executed when AOUT abnormally terminates. The string, up to the first space or tab, must be the name of an executable UNIX file, either a full pathname or relative to APPDIR (do not attempt to set a shell variable at the beginning of the command). The command name may be optionally followed by command line arguments. Two additional arguments are appended to the command line: the GRPNO and SRVID associated with the restarting server. string value is executed in parallel with restarting the server.

MAXGEN = number

If AOUT is restartable, this parameter specifies that it can be restarted at most number - 1 times within the period specified by GRACE. The value must be greater than 0 and less than 256. If not specified, the default is 1 (which means that the server can be started once, but not restarted).

GRACE = number

If AOUT is restartable, this parameter specifies that it can have up to MAXGEN lives within the specified number of seconds. The value must be greater than or equal to 0 and less than 2147483648. If 0, the AOUT can be restarted an unlimited number of times. If GRACE is not specified, the default is 86,400 seconds (24 hours).

$RESTART = \{Y \mid N\}$

Specifies whether or not AOUT is restartable. The default is N. If server migration is specified, RESTART must be set to Y. Note that a server terminated with a SIGTERM signal cannot be restarted; it must be rebooted.

SYSTEM_ACCESS = identifier[,identifier]

Specifies the default mode used by Oracle Tuxedo system libraries within application processes to gain access to Oracle Tuxedo system's internal tables. Valid access types are FASTPATH or PROTECTED. FASTPATH specifies that the internal tables should be accessible by the libraries via shared memory for fast access. PROTECTED specifies that while the internal tables are accessible by Oracle Tuxedo system libraries via shared memory, the shared memory for these tables is not accessible outside of the Oracle Tuxedo system libraries. NO_OVERRIDE can be specified (either alone or in conjunction with FASTPATH or PROTECTED) to indicate that the mode selected cannot be overridden by an application

process. If SYSTEM_ACCESS is not specified, the default mode is determined by the setting of the SYSTEM_ACCESS keyword in the RESOURCES section.

Limitation: Setting SYSTEM_ACCESS to PROTECTED may not be effective for multithreaded servers because it is possible that while one thread is executing Oracle Tuxedo code, which means it is attached to the bulletin board, another thread might be executing user code. The Oracle Tuxedo system cannot prevent such situations.

MAXDISPATCHTHREADS = number

Specifies the maximum number of concurrently dispatched threads which each server process may spawn. This parameter is effective only if the server has been built with the buildserver -t command.

If MAXDISPATCHTHREADS > 1, a separate dispatcher thread is used and does not count against this limit. It is required that MINDISPATCHTHREADS <= MAXDISPATCHTHREADS. If this parameter is not specified, the default is 1.

MINDISPATCHTHREADS = number

Specifies the number of server dispatch threads started on initial server boot. This parameter is effective only if the server has been built with the buildserver -t command.

The separate dispatcher thread that is used when MAXDISPATCHTHREADS > 1 is not counted as part of the MINDISPATCHTHREADS value. It is required that MINDISPATCHTHREADS <= MAXDISPATCHTHREADS. The default for this parameter is 0.

THREADSTACKSIZE = number

Specifies the size of the stack created for each dispatch thread in a multithreaded server. This value must be greater than or equal to 0 or less than or equal to 2147483647. The default is 0. This parameter has an effect on the server only when a value greater than 1 is specified for MAXDISPATCHTHREADS.

If this parameter is not specified or if the value specified is 0, a default thread stack size is used. If the value specified is bigger than 0 and less than a minimum thread stack size, the minimum thread stack size is used. If the value specified is bigger than that minimum thread stack size, value specified is used.

The default size used is the operating system default size unless that value is known to be insufficient for a multithreaded Oracle Tuxedo application, in which case the Oracle Tuxedo default size is used. The purpose of the minimum thread stack size is to allow customer to specify less thread stack size than Tuxedo default thread stack size. Currently, the Oracle Tuxedo default thread stack size is 1,024,000, and minimum thread stack size is 100,000.

Note that if the thread stack size is exceeded, the server will core dump.

SEC_PRINCIPAL_NAME = string_value [0..511]

Specifies the security principal name identification string to be used for authentication purposes by an application running Oracle Tuxedo 7.1 or later software. This parameter may contain a maximum of 511 characters (excluding the terminating NULL character). The principal name specified for this parameter becomes the identity of one or more system processes running on this server.

SEC_PRINCIPAL_NAME can be specified at any of the following four levels in the configuration hierarchy: RESOURCES section, MACHINES section, GROUPS section, and SERVERS section. A principal name at a particular configuration level can be overridden at a lower level. If SEC_PRINCIPAL_NAME is not specified at any of these levels, the principal name for the application defaults to the DOMAINID string specified in the RESOURCES section for this application.

Note that SEC_PRINCIPAL_NAME is one of a trio of parameters, the other two being SEC_PRINCIPAL_LOCATION and SEC_PRINCIPAL_PASSVAR. The latter two parameters pertain to opening decryption keys during application booting for the system processes running in an Oracle Tuxedo 7.1 or later application. When only SEC_PRINCIPAL_NAME is specified at a particular level, the system sets each of the other two parameters to a NULL (zero length) string.

SEC_PRINCIPAL_LOCATION = string_value [0..1023]

Specifies the location of the file or device where the decryption (private) key for the principal specified in SEC_PRINCIPAL_NAME resides. This parameter may contain a maximum of 1023 characters (excluding the terminating NULL character).

SEC_PRINCIPAL_LOCATION can be specified at any of the following four levels in the configuration hierarchy: RESOURCES section, MACHINES section, GROUPS section, and SERVERS section. When specified at any of these levels, this parameter must be paired with the SEC_PRINCIPAL_NAME parameter; otherwise, its value is ignored. (SEC_PRINCIPAL_PASSVAR is optional; if not specified, the system sets it to a NULL—zero length—string.)

${\tt SEC_PRINCIPAL_PASSVAR} = string_value \ \pmb{[0..31]}$

Specifies the variable in which the password for the principal specified in SEC_PRINCIPAL_NAME is stored. This parameter may contain a maximum of 31 characters (excluding the terminating NULL character).

SEC_PRINCIPAL_PASSVAR can be specified at any of the following four levels in the configuration hierarchy: RESOURCES section, MACHINES section, GROUPS section, and SERVERS section. When specified at any of these levels, this parameter must be paired

with the SEC_PRINCIPAL_NAME parameter; otherwise, its value is ignored. (SEC_PRINCIPAL_LOCATION is optional; if not specified, the system sets it to a NULL—zero length—string.)

During initialization, the administrator must provide the password for each of the decryption keys configured with SEC_PRINCIPAL_PASSVAR. (tmloadcf(1) prompts for the password.) The system automatically encrypts the password entered by the administrator and assigns each encrypted password to the associated password variable.

```
SICACHEENTRIESMAX = string_value
```

if the string contains only numeric characters, than number specifies the maximum number of service cache entries this server can keep. It must be greater than or equal to 0 and less than 32,768. Otherwise, the string can take the value DEFAULT, in which case the number of services to cache will come from the MACHINE section entry that corresponds to this server. If a value is not specified, it will take the string DEFAULT as a valid value. A value of 0 implies that no service caching will be performed by any process on this machine. The maximum value this parameter can take is 32,767.

```
CONCURR_STRATEGY=PER_REQUEST
CONCURR_STRATEGY = PER_OBJECT
```

Use the CONCURR_STRATEGY parameter to specify the threading model to be used by a multithreaded CORBA server application. The CONCURR_STRATEGY parameter accepts either of the following values:

```
CONCURR_STRATEGY = PER_REQUEST

CONCURR_STRATEGY = PER_OBJECT
```

When you specify CONCURR_STRATEGY = PER_REQUEST to employ the *thread-per-request* model, each invocation on the CORBA server application is assigned to an arbitrary thread from the threads pool.

When you specify CONCURR_STRATEGY = PER_OBJECT to employ the *thread-per-object* model, each active object is associated with a single thread at any one time. Each request for an object establishes an association between a dispatch thread and the object.

Note: User-controlled concurrency takes precedence over threading model. Therefore, once user-controlled concurrency is chosen, the threading models behave the same so the behavior is consistent for instances of an object in the same process in multiple threads as it is for instances of an object in separate processes.

For a description of Parallel Objects, refer to "Parallel Objects" in the Oracle Tuxedo CORBA Programming Reference.

SERVICES Section

This section provides information on services used by the application. Lines within the SERVICES section have the form:

```
SVCNM [optional_parameters]
```

where SVCNM is the (string_value) name of the service. SVCNM must be 127 characters or fewer in length.

There are no required parameters. Services need not be listed if no optional parameters need to be set. Optional parameters are:

```
LOAD = number
```

Specifies that SVCNM imposes a load on the system of number. number can be between 1 and 32,767 inclusive. If not specified, the default is 50. A higher number indicates a greater load.

PRIO = number

Specifies that SVCNM has a dequeuing priority of the specified number. The value must be greater than 0 and less than or equal to 100, with 100 being the highest priority. The default is 50.

A lower priority message does not remain forever enqueued because every tenth message is retrieved on a FIFO basis. Response time should not be a concern of the lower priority interface or service.

```
SRVGRP = string_value
```

This parameter says that any parameters specified apply to SVCNM within server group string_value. The use of SRVGRP allows the same service to have different parameter settings within different server groups. It must be 30 characters or less.

```
\texttt{BUFTYPE} = \texttt{``type1[:subtype1[,subtype2...]][;type2[:subtype3[,...]]]..."}
```

A list of types and subtypes of data buffers accepted by this service. This parameter can be up to 256 characters in length and a maximum of 32 type/subtype combinations are allowed. The Oracle Tuxedo system provides the following types of data buffers: FML and FML32 (for FML buffers), XML (for XML buffers), VIEW, VIEW32, X_C_TYPE, or X_COMMON (for FML views), STRING (for NULL terminated character arrays) and CARRAY or X_OCTET (for a character array that is neither encoded nor decoded during transmission). Of these types, only VIEW, VIEW32, X_C_TYPE, and X_COMMON have subtypes. A view subtype gives the name of the particular view expected by the service. Application types and subtypes can also be added (see tuxtypes (5)). For a TYPE that has subtypes, "*" can be specified for the subtype to indicate that the service accepts all subtypes for the associated type.

A single service can only interpret a fixed number of buffer types, namely those found in its buffer type switch (see tuxtypes (5)). If the BUFTYPE parameter is set to ALL, that service accepts all buffer types found in its buffer type switch. Omitting the BUFTYPE parameter is equivalent to setting it to ALL. If multiple entries exist for the same service name but with different SRVGRP parameters, the BUFTYPE parameter must be the same for all of these entries.

A type name can be 8 characters or less in length and a subtype name can be 16 characters or less in length. Note that type and subtype names should not contain semicolon, colon, comma, or asterisk characters (this will make it hard to see where type and subtype values end).

Some examples of valid BUFTYPE specifications are:

```
BUFTYPE=FML implies that the service takes FML buffers. BUFTYPE=VIEW:* implies that the service takes all subtypes of FML views.
```

```
BUFTYPECONV = {XML2FML | XML2FML32}
```

When you boot a server with this parameter, the input buffer is converted from an XML type buffer to an FML/FML32 type buffer before being delivered to the service. When the tpreturn(3c) function is called, the FML/FML32 buffer is converted to XML before being returned back to the client.

```
ROUTING = string_value
```

Specifies the name of the routing criteria used for this service when doing data-dependent routing. The <code>string_value</code>, which is a <code>ROUTING_CRITERIA_NAME</code> defined in the <code>ROUTING</code> section, is the name of the routing criteria used for data-dependent routing for this service. If this parameter is not specified, data-dependent routing is not done for this service. <code>string_value</code> must be 127 characters or less in length. If multiple entries exist for the same service name but with different <code>SRVGRP</code> parameters, the <code>ROUTING</code> parameter must be the same for all of these entries.

```
BLOCKTIME numeric_value
```

Specifies the nontransactional client blocking time value, in seconds, per service indicating the minimum amount of time a blocking API call will delay before timing out for a particular service.

This parameter lets the client know that (after a specified time in seconds), no reply has been received by the server while the service request is still processing.

numeric_value can be between 0 and 32,767 inclusive. If not specified, the default is 0 which indicates that the system-wide BLOCKTIME value specified in the UBBCONFIG RESOURCES section is used for the service.

SVCTIMEOUT = number

Specifies the amount of time, in seconds, that is allowed for processing of the indicated service. The value must be greater than or equal to 0. A value of 0 indicates that the service will not be timed out. A timed-out service will cause the server processing the service request to be terminated with a SIGKILL signal. Note that this signal affects all threads in the server. The default for this parameter is 0.

SIGNATURE_REQUIRED = {Y | N}

Specifies whether or not every instance of this service requires a digital signature on its input message buffer. If not specified, the default is N. This parameter applies only to applications running Oracle Tuxedo 7.1 or later software.

SIGNATURE_REQUIRED can be specified at any of the following four levels in the configuration hierarchy: RESOURCES section, MACHINES section, GROUPS section, and SERVICES section. Setting SIGNATURE_REQUIRED to Y at a particular level means that signatures are required for all processes running at that level or below.

$ENCRYPTION_REQUIRED = \{Y \mid N\}$

Specifies whether or not every instance of this service requires an encrypted input message buffer. If not specified, the default is N. This parameter applies only to applications running Oracle Tuxedo 7.1 or later software.

ENCRYPTION_REQUIRED can be specified at any of the following four levels in the configuration hierarchy: RESOURCES section, MACHINES section, GROUPS section, and SERVICES section. Setting ENCRYPTION_REQUIRED to Y at a particular level means that encryption is required for all processes running at that level or below.

SESSIONROLE

The SESSIONROLE parameter allows you to configure the ATMI services session role on the server-side affinity. The specific roles are: BEGIN, END and NONE. The default value is NONE.

BEGIN

If an affinity client that is not involved in a previous session calls a service using BEGIN, a new session is initiated and the corresponding affinity context is created on the client-side. If the client *is* involved in a previous session, the service role is treated as NONE.

An affinity session starts if a service using BEGIN is called using tpcall() or tpacall(). Affinity clients are not aware of the session until the reply message is received from the affinity server. All following requests are dispatched without affinity impact until the response message is received.

Note: Nested sessions are not supported (that is, an existing session is active and services using BEGIN in or out of the current affinity scope are invoked). A new session will not start.

BEGIN cannot be used with conversation servers. While using tmboot, if services using BEGIN are found in the conversation server, an error message is sent to ULOG and the affinity role is ignored.

If a service using BEGIN fails on an affinity server, the session will not start. If load balancing is enabled, it takes effect in the specific affinity scope.

Request Routing Precedence

The C/SA routing precedence is as follows:

- GWTDOMAIN Transaction routing
- Oracle RAC routing for transaction affinity using RAC instances
- Client/server affinity routing
- Load balancing according to service load

Client Type

The following client types generate a session request:

- Requests directly from native clients, workstation clients, JOLT clients and ATMI servers can initiate a session.
- Requests directly from remote domain with Oracle Tuxedo 11gR1 or later can initiate a session. The affinity client should be the ATMI server or client in remote domain.

Note: Requests from Web service clients through SALT or WTC will not initiate a session

Session Propagation

Session propagation is as follows:

- Services using NONE that are involved in an affinity session try to propagate
 the session into other services called by them. If no service entries in the
 specific affinity scope are found, the session information is not propagated
 into requested service entries out of the scope.
- The propagation depth is unlimited.
- Services using BEGIN or END do not propagate sessions.
- The session propagation do not cross the domain boundary since only MACHINE, GROUP and SERVER level affinity scope are supported.

END

When an affinity client involved in a previous session calls a service using END, the session is terminated and the corresponding client-side affinity context is cleared. If the client is not involved in a previous session, the service role is treated as NONE.

An affinity session terminates if a service using END is called using tpcall() or tpacall(). However, if it is called using tpacall() with the TPNOREPLY flag, an affinity session is not terminated. Affinity clients are not aware of the session termination until the reply message is received from the affinity server.

Session Termination

When a sessions is terminated, the client-side affinity context is cleared. You must release session resources (such as database cursor) on the server-side affinity.

A session is terminated explicitly if a service using END in the specific affinity scope is invoked. A session terminates implicitly when any of the following occur:

- The affinity client invokes tpterm
 Note: If a Jolt session is terminated the C/SA session is also terminated.
- The ATMI service as affinity client invokes tpreturn
- The affinity client terminates unexpectedly

When sessions terminate implicitly, you must implement a mechanism (for example, timeout) to release session resources in their applications.

NONE

Services using NONE are dispatched accordingly depending on the session type and if they are involved in a previous session.

AFFINITYSCOPE

The AFFINITYSCOPE parameter defines three affinity scopes: MACHINE, GROUP and SERVER. The default is SERVER.

MACHINE

A specific Oracle Tuxedo machine where a service using BEGIN is invoked.

GROUP

A specific Oracle Tuxedo group in where a service using BEGIN is invoked.

SERVER

A specific Oracle Tuxedo server where a service using BEGIN is invoked.

Note: If MSSQ is used and the affinity scope is SERVER, the affinity integrity cannot be guaranteed because they share one IPC queue.

539

AFFINITYSTRICT

The AFFINITYSTRICT parameter defines two strictness levels: MANDATORY and PRECEDENT. If AFFINITYSTRICT is not set, the default value is MANDATORY.

MANDATORY

All consequent requests must be dispatched to service entries in the current affinity scope until the session is closed explicitly or implicitly. If no service entries in the scope are found, the request fails using TPENOENT.

PRECEDENT

All consequent requests try to dispatch to service entries in the current affinity scope until the session is closed explicitly or implicitly. If no service entries in this scope are found, the request tries to dispatch to service entries out of the scope.

For the precedent affinity scope, if all candidate service entries are cleared from BB (perhaps caused by unexpected termination of ATMI servers) after the session started, requests to the service may be dispatched to service entries out of the current affinity scope. You can use PRECEDENT to implement failover.

The following parameters are for DTP applications only:

$AUTOTRAN = \{Y \mid N\}$

Specifies whether or not a transaction should automatically be started if a request message is received that is not already in transaction mode. The default is N.

AUTOTRAN can be specified at two levels in the configuration hierarchy: RESOURCES section and SERVICES section. When specify it in RESOURCES section, it applies to all the services supplied by this Oracle Tuxedo application whether they are described in SERVICES section or not. Once AUTOTRAN is specified in both RESOURCES and SERVICES section for a service, then for that service only, SERVICES level AUTOTRAN overrides the RESOURCES level value.

TRANTIME = number

Specifies the default timeout value in seconds for a transaction automatically started for the associated service. The value must be greater than or equal to 0 and less than 2147483648. The default is 30 seconds. A value of 0 implies the maximum timeout value for the machine.

TRANTIME can be specified at two levels in the configuration hierarchy: RESOURCES section and SERVICES section. When specify it in RESOURCES section, it applies to all the services supplied by this Oracle Tuxedo application whether they are described in SERVICES section or not. Once TRANTIME is specified in both RESOURCES and SERVICES sections for a service, then for that service only, SERVICES level TRANTIME overrides the RESOURCES level value.

INTERFACES Section

This section provides information for defining application-wide default parameters for CORBA interfaces used by the application. There are no required parameters for CORBA interfaces unless you are implementing factory-based routing, a feature that allows you to distribute processing to specific server groups. If you are implementing factory-based routing, you must specify the following parameters:

Table 72 Factory-based Routing Parameters

In this section	You must specify	
INTERFACES	 Names of the interfaces being used Names of the routing criteria that the system should apply to each interface 	
ROUTING	Routing criteria	
GROUPS	Names of the server groups	

For details about factory-based routing and the parameters associated with it, see ROUTING Section on page 542.

You do not need to list any CORBA interfaces if you do not want to specify any parameters.

The following optional parameters are available.

AUTOTRAN =
$$\{Y \mid N\}$$

Indicates that you want the system to automatically initiate a transaction on every operation invocation and end it upon return from the invocation. The AUTOTRAN parameter is only honored for interfaces that have the optional transaction policy. Otherwise, this parameter is ignored. The default is N.

The transactional policy is specified in an implementation configuration file. This transactional policy will become the transactional policy attribute of the associated T_{IFQUEUE} MIB object at run time.

Before setting the AUTOTRAN value, the system administrator must know the value of the transactional policy assigned to the interface by the programmer. Without knowing the policy, the administrator's expectations of run-time AUTOTRAN functionality may be wrong.

If AUTOTRAN is set to Y, the TRANTIME parameter must also be set.

FACTORYROUTING = criteria_name

Required if you want to use a routing criteria when creating object references for this interface. The routing criteria is specified in the ROUTING section of the UBBCONFIG file.

 $I_iOAD = number$

An arbitrary number between 1 and 100 that represents the relative load that the CORBA interface is expected to impose on the system. The numbering scheme is relative to the LOAD numbers assigned to other CORBA interfaces used by this application. The default is 50. The value of LOAD is used in a CORBA environment to select the best machine to enqueue a request. The routing of the request causes the server's total load to be increased by the LOAD factor of the CORBA interface requested.

PRIO = number

Specifies the dequeuing priority number for all methods of the CORBA interface. The value must be greater than 0 and less than or equal to 100. 100 is the highest priority. The default is 50.

SRVGRP = server-group-name

Indicates that any parameter defined in this portion of the INTERFACES section applies to the interface within the specified server group. This feature lets you define, for a given CORBA interface, different parameter values in different server groups.

TRANTIME = number

The length of the time out (in seconds) for the transactions to be computed. If AUTOTRAN is set to Y, you must set the TRANTIME parameter. The value must be greater than or equal to zero and must not exceed 2147483647 (2^{31} - 1), or about 68 years. A value of 0 implies there is no time out for the transaction. (The default is 30 seconds.)

TIMEOUT = number

Indicates the amount of time (in seconds) to allow for processing of a method for this CORBA interface. The value must be greater than or equal to 0. A value of 0 indicates that the interface cannot time out. A timed-out method causes the server processing the method for the interface to terminate with a SIGKILL event. We recommend specifying a timeout value for the longest-running method for the interface.

ROUTING Section

This section provides information for data-dependent routing of service requests using FML buffers, XML buffers, and views. The routing criteria specified here are used only if the default routing functions _froute, _xroute, and _vroute, are being used (see tuxtypes(5)). Lines within the ROUTING section have the form:

ROUTING_CRITERIA_NAME required_parameters

where <code>ROUTING_CRITERIA_NAME</code> is the (<code>string_value</code>) name assigned to the <code>ROUTING</code> parameter for a particular service entry in the <code>SERVICES</code> section. <code>ROUTING_CRITERIA_NAME</code> must be 127 characters or less in length.

Required parameters are:

```
FIELD = string_value
```

Specifies the name of the routing field. It must be 30 characters or less. This field is assumed to be an FML or FML32 buffer, XML element or element attribute, view field name that is identified in an FML field table (using two environment variables—FLDTBLDIR and FIELDTBLS or FLDTBLDIR32 and FIELDTBLS32), or an FML view table (using two environment variables—VIEWDIR and VIEWFILES or VIEWDIR32 and VIEWFILES32), respectively. This information is used to get the associated field value for data-dependent routing during the sending of a message. If a field in an FML or an FML32 buffer is used for routing, the value of that field must be a number less than or equal to 8191.

To route XML documents on the basis of element content or element attribute, you must define the value of the FIELD parameter with the following syntax:

```
FIELD="root_element[/child_element][/child_element][/. . .][/@attribute_name]"
```

The value of FIELD specifies the name of the routing element or an element attribute. This element is assumed to be an element type (or name) or an element attribute name of an XML document or datagram. This information is used to identify the element content or element attribute value for data-dependent routing while sending a document or datagram. The element name and attribute name combined may contain no more than 30 characters. Because indexing is not supported, the Oracle Tuxedo system recognizes only the first occurrence of a given element type when processing an XML buffer for data-dependent routing.

XML strictly defines the set of characters that may be used in an attribute name. An attribute name must be a string consisting of a single letter, underscore, or colon followed by one or more name characters. Both element names and attribute names are case-sensitive.

You can find more information about XML on the World Wide Web Consortium Web site at http://www.w3c.org/XML.

```
FIELDTYPE = type
```

Indicates the type of routing field specified in the FIELD parameter. This parameter is used only for routing XML buffers. The value type can be set to one of the following: CHAR, SHORT, LONG, FLOAT, DOUBLE, or STRING. The default type of the routing field is STRING.

RANGES = string_value

Specifies the ranges and associated server groups for the routing field. string must be enclosed in double quotes. string can be up to 2048 characters in length (except in Domains, where string can be up to 4096 characters). The format of string is a comma-separated ordered list of range/group_name pairs; for example,

RANGES="0-2:DBG1.3-5:DBG2.6-9:"DBG3".

A range is either a single value (signed numeric value or character string in single quotes), or a range of the form "lower - upper" (where lower and upper are both signed numeric values or character strings in single quotes). Note that "lower" must be less than or equal to "upper." To embed a single quote in a character string value (as in O'Brien, for example), it must be preceded by two backslashes ('O\\'Brien'). The value MIN can be used to indicate the minimum value for the data type of the associated FIELD on the machine. The value MAX can be used to indicate the maximum value for the data type of the associated FIELD on the machine. Thus, "MIN - -5" is all numbers less than or equal to -5 and "6 - MAX" is all numbers greater than or equal to 6. The meta-character "*" (wildcard) in the position of a range indicates any values not covered by the other ranges previously seen in the entry; only one wildcard range is allowed per entry and it should be last (ranges following it will be ignored).

The routing field can be of any data type supported in FML. A numeric routing field must have numeric range values, and a string routing field must have string range values.

String range values for string, carray, and character field types must be placed inside a pair of single quotes and cannot be preceded by a sign. Short and long integer values are strings of digits, optionally preceded by a plus or minus sign. Floating point numbers are of the form accepted by the C compiler or atof(3): an optional sign, then a string of digits optionally containing a decimal point, then an optional e or E followed by an optional sign or space, followed by an integer.

The group name indicates the associated group to which the request is routed if the field matches the range. The meta-character "*" (wildcard) indicates that the request goes to the default group if the field value does not match the range or if there is match but no viable server in the group associated with the range entry, the service request is forwarded to the default group specified on the wildcard "*" range entry.

Within a range/group pair, the range is separated from the group name by a ":".

An XML element content and attribute value must be encoded in UTF-8 and can be used for routing if it can be converted to the data type specified by the FIELDTYPE parameter.

When used for routing, the element content cannot contain character references, entity references, or CDATA sections.

An XML attribute value (encoded in UTF-8) can be used for routing if the element to which the attribute belongs is defined.

```
A list of types and subtypes of data buffers for which this routing entry is valid. This parameter can be up to 256 characters in length and a maximum of 32 type/subtype combinations are allowed. The types must be one of the following: FML, FML32, XML, VIEW, VIEW32, X_C_TYPE, or X_COMMON. No subtype can be specified for types FML, FML32, or XML. Subtypes are required for type VIEW, VIEW32, X_C_TYPE, and X_COMMON ("*" is not allowed). Note that subtype names should not contain semicolon, colon, comma, or asterisk characters. Duplicate type/subtype pairs cannot be specified for the same routing criteria name; more than one routing entry can have the same criteria name as long as the type/subtype pairs are unique. This parameter is required. If multiple buffer types are specified for a single routing entry, the data types of the routing field for each buffer type must be the same.
```

An example of a routing entry is:

```
BRNCH FIELD=B_FLD RANGES="0-2:DBG1,3-5:DBG2,6-9:DBG3" BUFTYPE="FML"
```

which sends buffers with field B_FLD values 0-2 to server group DBG1, values 3-5 to server group DBG2, and values 6-9 to DBG3; no other values are allowed.

If the field value is not set (for FML buffers), or does not match any specific range and a wildcard range has not been specified, an error is returned to the application.

An example of a routing entry based on the XML element CODE is:

```
PRODUCT FIELD="ORDER/CODE" RANGES="'AAA' - 'FFF':DBG1, 'GGG-ZZZ':DBG2"
BUFTYPE="XML"
```

Here, CODE is a child element of the root element ORDER.

A routing entry based on the attribute ORDERNO might look like the following example.

```
ORDER FIELD="ORDER/HEADER/@ORDERNO" FIELDTYPE=long
RANGES="0-9999:DBG1,10000-MAX:DBG3" BUFTYPE="XML"
```

Here, ORDERNO is the attribute of the XML child element HEADER of the root element ORDER.

UBBCONFIG(5) Additional Information

Files

The TUXCONFIG and TUXOFFSET environment variables are used to find the TUXCONFIG configuration file on the MASTER machine.

Example

```
# The following configuration file defines a 2-site
# configuration with two machine types. Data-dependent
# routing is used.
*RESOURCES
            80952 # key for well known address
IPCKEY
DOMAINID
           My_Domain_Name
            4196 # user id for ipc structures
UID
GID
            601
                  # group id for ipc structures
PERM
            0660 # permissions for ipc access
                  # at most 20 simultaneous servers
MAXSERVERS 20
MAXSERVICES 40
                  # offering at most 40 services
MAXGTT
                  # at most 20 simultaneous global transactions
            20
            SITE1
MASTER
SCANUNIT
            10
SANITYSCAN 12
BBLOUERY
            180
BLOCKTIME
            30
NOTIFY
           DIPIN
OPTIONS
           LAN, MIGRATE
           USER_AUTH
SECURITY
AUTHSVC
           AUTHSVC
     MP # a multiprocessor based bulletin board
LDBAL
          Y # perform load balancing
*MACHINES
mach1 LMID=SITE1 TUXDIR="/usr4/tuxbin"
       MAXACCESSERS=25
       APPDIR="/usr2/apps/bank"
       ENVFILE="/usr2/apps/bank/ENVFILE"
       TLOGDEVICE="/usr2/apps/bank/TLOG" TLOGNAME=TLOG
       TUXCONFIG="/usr2/apps/bank/tuxconfig" TYPE="3B2"
       ULOGPFX="/usr2/apps/bank/ULOG"
       SPINCOUNT=5
```

```
mach386 LMID=SITE2 TUXDIR="/usr5/tuxbin"
      MAXACCESSERS=100
      MAXWSCLIENTS=50
      APPDIR="/usr4/apps/bank"
      ENVFILE="/usr4/apps/bank/ENVFILE"
      TLOGDEVICE="/usr4/apps/bank/TLOG" TLOGNAME=TLOG
      TUXCONFIG="/usr4/apps/bank/tuxconfig" TYPE="386"
      ULOGPFX="/usr4/apps/bank/ULOG"
*GROUPS
         TMSNAME=TMS_SQL TMSCOUNT=2
DEFAULT:
# For Windows, :bankdb: becomes ;bankdb;
         LMID=SITE1 GRPNO=1
BANKB1
  OPENINFO="TUXEDO/SOL:/usr2/apps/bank/bankdl1:bankdb:readwrite"
# For Windows, :bankdb: becomes ;bankdb;
         LMID=SITE2 GRPNO=2
BANKB2
  OPENINFO="TUXEDO/SOL:/usr4/apps/bank/bankdl2:bankdb:readwrite"
DEFAULT:
AUTHGRP LMID=SITE1 GRPNO=3
*NETWORK
         NADDR="mach1.80952" BRIDGE="/dev/starlan"
SITE1
         NLSADDR="mach1.serve"
SITE2
         NADDR="mach386.80952" BRIDGE="/dev/starlan"
         NLSADDR="mach386.serve"
*SERVERS
DEFAULT: RESTART=Y MAXGEN=5 REPLYO=Y CLOPT="-A"
TLR
        SRVGRP=BANKB1 SRVID=1 RQADDR=tlr1
        CLOPT="-A -- -T 100"
        SRVGRP=BANKB1 SRVID=2 RQADDR=tlr1
TLR
        CLOPT="-A -- -T 200"
TLR
        SRVGRP=BANKB2 SRVID=3 RQADDR=tlr2
        CLOPT="-A -- -T 600"
TLR
        SRVGRP=BANKB2 SRVID=4 RQADDR=tlr2
```

```
CLOPT="-A -- -T 700"
XFER
         SRVGRP=BANKB1 SRVID=5
         SRVGRP=BANKB2 SRVID=6
XFER
ACCT
         SRVGRP=BANKB1 SRVID=7
         SRVGRP=BANKB2 SRVID=8
ACCT
         SRVGRP=BANKB1 SRVID=9
BAL
         SRVGRP=BANKB2 SRVID=10
BAL
BTADD
         SRVGRP=BANKB1 SRVID=11
BTADD
          SRVGRP=BANKB2 SRVID=12
          SRVGRP=AUTHGRP SRVID=20 #
AUTHSVR
*SERVICES
            LOAD=50
DEFAULT:
                        AUTOTRAN=N
WITHDRAWAL PRIO=50
                        ROUTING=ACCOUNT_ID
DEPOSIT
            PRIO=50
                        ROUTING=ACCOUNT_ID
TRANSFER
            PRIO=50
                        ROUTING=ACCOUNT_ID
INOUIRY
            PRIO=50
                        ROUTING=ACCOUNT_ID
CLOSE_ACCT PRIO=40
                        ROUTING=ACCOUNT_ID
OPEN ACCT
            PRIO=40
                        ROUTING=BRANCH ID
BR_ADD
            PRIO=20
                        ROUTING=BRANCH_ID
TLR_ADD
                        ROUTING=BRANCH_ID
            PRIO=20
ABAL
            PRIO=30
                        ROUTING=b id
                        ROUTING=b id
TBAL
            PRIO=30
ABAL_BID
                        ROUTING=b_id
            PRIO=30
TBAL BID
            PRIO=30
                        ROUTING=b id SVCTIMEOUT=300
*ROUTING
ACCOUNT_ID FIELD=ACCOUNT_ID BUFTYPE="FML"
 RANGES="MIN - 9999:*,10000-59999:BANKB1,60000-109999:BANKB2,*:*"
BRANCH ID
            FIELD=BRANCH ID
                              BUFTYPE="FML"
 RANGES="MIN - 0:*,1-5:BANKB1,6-10:BANKB2,*:*"
         FIELD=b_id BUFTYPE="VIEW:aud"
 RANGES="MIN - 0:*,1-5:BANKB1,6-10:BANKB2,*:*"
```

Interoperability

In an interoperating application, the master site must be the latest release available. Parameter values for PMID (machine ADDRESS), LMID, TLOGNAME, group names, RQADDR, service names, and ROUTING (routing criteria names) must be identifiers (valid C identifiers that are not UBBCONFIG

keywords) when multiple releases of the Oracle Tuxedo system are interoperating with each other.

Network Addresses

Suppose the local machine on which the bridge is being run is using TCP/IP addressing and is named backus.company.com, with address 155.2.193.18. Further suppose that the port number at which the bridge should accept requests is 2334. Assume that port number 2334 has been added to the network services database under the name bankapp-naddr. The address could be represented in the following ways:

```
//155.2.193.18:bankapp-naddr//155.2.193.18:2334
//backus.company.com:bankapp-naddr
//backus.company.com:2334
0x0002091E9B02C112
```

The last of these representations is hexadecimal format. The 0002 is the first part of a TCP/IP address. The 091E is the port number 2334 translated into a hexadecimal number. After that each element of the IP address 155.2.193.1 is translated into a hexadecimal number. Thus the 155 becomes 9B, 2 becomes 02 and so on.

See Also

```
buildserver(1), tmadmin(1), tmboot(1), tmloadcf(1), tmshutdown(1),
tmunloadcf(1), buffer(3c), tpinit(3c), servopts(5)
```

Setting Up an Oracle Tuxedo Application

Administering an Oracle Tuxedo Application at Run Time

Programming an Oracle Tuxedo ATMI Application Using C

viewfile(5)

Name

viewfile—Source file for view descriptions

Description

Viewfiles are source files for descriptions of one or more C data structures, or "views." When used as input to the <code>viewc()</code> command, the viewfile forms the basis for a binary file (filename <code>view_filename.v)</code> and a header file (<code>view_filename.h</code>) (see <code>viewc, viewc32(1)</code>).

The binary .v files are used two ways in the Oracle Tuxedo system:

- For programs that use Fvftos() and Fvstof(), the .V file is interpreted at run-time to effect the mapping between FML buffers and C structures
- For programs allocating typed buffers of type VIEW and VIEW32, the .v file is searched for a structure of the name provided in the *subtype* argument of tpalloc().

The .h file must be included in all programs using the view so that structure members can be referenced by their logical names.


VIEW Descriptions

Each view description in a source viewfile consists of three parts:

- A line beginning with the keyword "VIEW", followed by the name of the view description; the name can have a maximum of 33 characters and must be a valid C identifier (that is, it must start with an underscore or an alphabetic character and contain only alphanumeric or underscore characters); when used with tpalloc(3c), the name can only have a maximum of 16 characters.
- A list of member descriptions, each line containing 7 fields.
- A line beginning with the keyword "END".

The first line of each view description must begin with the keyword "VIEW" followed by the name of the view description. A member description (or mapping entry) is a line with information about a member in the C structure. A line with the keyword "END" must be the last line in a view description. Lines beginning with a # are treated as comments and ignored.

Thus, a source view description has this general structure:



In the view description, the variable fields have the following meaning:

vname

The name of the view description, and should be a valid C identifier name, since it is also used as the name of a C structure.

type

The type of the member, and is specified as one of the following: int, short, long, char, float, double, string, carray, mbstring, or dec_t; if type is '-', the type of the member is defaulted to the type of fbname if the view is mapped to FML buffers.

Note: mbstring member type is supported by VIEW32 typed buffer only.

cname

The identifier for the structure member, and should be a valid C identifier name, since it is the name of a C structure member. Internally, the *cname* is truncated to 30 characters, so *cnames* must be unique within the first 30 characters. If the view is mapped to FML buffers, it cannot be a valid *fbname*.

fbname

The name of the field in the fielded buffer; this name must appear in either a field table file or a field header file. For views not mapped to FML buffers, this field is ignored but must contain a place holder value such as a dash ().

count

The number of elements to be allocated (that is, the maximum number of occurrences to be stored for this member); must be less than or equal to 65535.

flag

A list of options, optionally separated by commas, or '-' meaning no options are set; see below for a discussion of flag options. For views not mapped to FML buffers, this field may contain the C and/or L options, or must contain a dash () place holder value.

size

The size of the member if the type is either string or carray; must be less than or equal to 65535. For 32-bit FML, the max size is 2 to the 32nd or several gazillion. For the dec_t type, size is two numbers separated by a comma, the first being the number of bytes in

the decimal value (it must be greater than 0 and less than 10) and the second being the number of decimal places to the right of the decimal point (it must be greater than 0 and less than two times the number of bytes minus one). For other field types, '-' should be specified, and the view compiler will compute the size.

nu11

The user-specified NULL value or '-' to indicate the default NULL value for that field; see below for a discussion of NULL values.

Flag Options

The following is a list of the options that can be specified as the flag element of a member description in a view description. Note that the L and C options generate additional structure members even for views that are not FML-based.

 \mathbf{C}

This option specifies that an additional structure member, called the associated count member (ACM), be generated, in addition to the structure member described in the member description (even for views that are not FML-based). When transferring data from a fielded buffer to a structure, each ACM in the structure is set to the number of occurrences transferred to the associated structure member. A value of 0 in an ACM indicates that no fields were transferred to the associated structure member; a positive value indicates the number of fields actually transferred to the structure member array; a negative value indicates that there were more fields in the buffer than could be transferred to the structure member array (the absolute value of the ACM equals the number of fields not transferred to the structure). During a transfer of data from a structure member array to a fielded buffer, the ACM is used to indicate the number of array elements that should be transferred. For example, if a member's ACM is set to N, the first N non-NULL fields are transferred to the fielded buffer. If N is greater than the dimension of the array, it then defaults to the dimension of the array. In either event, after the transfer takes place, the ACM is set to the actual number of array members transferred to the fielded buffer. The type of an ACM is declared to be short (32-bit long integer for VIEW32), and its name is generated as "C cname", where cname is the cname entry for which the ACM is declared. For example, an ACM for a member named parts would be declared as follows:

```
short C_parts;
```

It is possible for the generated ACM name to conflict with structure members whose names begin with a "C_" prefix. Such conflicts will be reported by the view compiler, and are considered fatal errors by the compiler. For example, if a structure member has the name "C_parts", it would conflict with the name of an ACM generated for the member "parts". Note also that the view compiler will generate structured record definitions for

ACM and ALM (see the L option, below) members when you specify the -r command-line option.

F

Specifies one-way mapping from structure to fielded buffer (this option is ignored for views that are not FML-based). The mapping of a member with this option is effective only when transferring data from structures to fielded buffers.

L

This option is used only for member descriptions of type carray or string to indicate the number of bytes transferred for these possibly variable length fields. If a string or carray field is always used as a fixed length data item, this option provides no benefit. The L option generates an associated length member (ALM) for a structure member of type carray or string (even for views that are not FML-based). When transferring data from a fielded buffer to a structure, the ALM is set to the length of the corresponding transferred fields. If a field's length in the fielded buffer exceeds the space allocated in the mapped structure member, only the allocated number of bytes is transferred. The corresponding ALM is set to the size of the fielded buffer item. Therefore, if the ALM is greater than the dimension of the structure member array, the fielded buffer information was truncated on transfer. When transferring data from a structure member to a field in a fielded buffer, the ALM is used to indicate the number of bytes to transfer to the fielded buffer, if it is a carray type field. For strings, the ALM is ignored on transfer, but is set afterwards to the number of bytes transferred. Note that since carray fields may be of zero length, an ALM of 0 indicates that a zero length field should be transferred to the fielded buffer, unless the value in the associated structure member is the NULL value. An ALM is defined to be an unsigned short (32-bit unsigned long integer for VIEW32), and has a generated name of "L_cname", where cname is the name of the structure for which the ALM is declared. If the number of occurrences of the member for which the ALM is declared is 1 (or defaults to 1), the ALM is declared as:

```
unsigned short L_cname;
```

whereas if the number of occurrences is greater than 1, say N, the ALM is declared as:

```
unsigned short L_cname[N];
```

and is referred to as an ALM Array. In this case, each element in the ALM array refers to a corresponding occurrence of the structure member (or field). It is possible for the generated ALM name to conflict with structure members whose names begin with a "L_" prefix. Such conflicts will be reported by the view compiler, and are considered fatal errors by the compiler. For example, if a structure member has the name "L_parts", it would conflict with the name of an ALM generated for the member "parts". Note also that

the view compiler will generate structured record definitions for ACM and ALM (see the C option, above) members when you specify the -r command-line option.

Note: For MBSTRING field in VIEW32 buffer, the viewc32(1) command automatically adds the L option and the corresponding ALM is declared. The size of the MBSTRING data prepared by Fmbpack32() must be set in the ALM by the application and it is used for Fmbunpack32().

Ν

Specifies zero-way mapping, that is, no fielded buffer is mapped to the C structure (this option is ignored for views that are not FML-based). This can be used to allocate fillers in C structures.

P

This option can be used to affect what value is interpreted as a NULL value for string and carray type structure members (this option is ignored for views that are not FML-based). If this option is not used, a structure member is NULL if its value is equal to the user-specified NULL value (without considering any trailing NULL characters). If this option is set, however, a member is NULL if its value is equal to the user-specified NULL value with the last character propagated to full length (without considering any trailing NULL character). Note that a member whose value is NULL will not be transferred to the destination buffer when data is transferred from the C structure to the fielded buffer. For example, a structure member TEST is of type carray[25] and a user-specified NULL value "abcde" is established for it. If the P option is not set, TEST is considered NULL if the first five characters are a, b, c, d, and e, respectively. If the P option is set, TEST is NULL if the first four characters are a, b, c, and d, respectively, and the rest of the carray must contain the character 'e' (21 e's).

S

Specifies one-way mapping from fielded buffer to structure (this option is ignored for views that are not FML-based). The mapping of a member with this option is effective only when transferring data from fielded buffers to structures.

Null Values

 ${ t NULL}$ values are used in views to indicate empty C structure members. Default ${ t NULL}$ values are provided, and you may also define your own.

The default NULL value for all numeric types is 0 (0.0 for dec_t); for char types, it is "\"; and for string, carray, and mbstring types, it is "".

Escape convention constants can also be used to specify a NULL value. The view compiler recognizes the following escape constants: add (where d is an octal digit), 0, n, t, v, b, r, f, r, and ".

String, carray, mbstring and char NULL values may be enclosed in double or single quotes. Unescaped quotes within a user-defined NULL value are not accepted by the view compiler.

Alternatively, an element is NULL if its value is the same as the NULL value for that element, except in the following cases:

- If the P option is set for the structure member, and the structure member is of string, carray, or mbstring type; see above for details on the P option flag.
- If a member is of type string, its value must be the same string as the NULL value.
- If a member is of type carray or mbstring, and the NULL value is of length N, the first N characters in the carray or mbstring must be the same as the NULL value.

You can also specify the keyword "NONE" in the NULL field of a view member description, which means there is no NULL value for the member.

The maximum size of defaults for string and character array members is 2660 characters.

Note that for string members, which usually end with a "0", a "0" is not required as the last character of a user-defined NULL value.

Environment Variables

VIEWFILES

Should contain a comma-separated list of object viewfiles for the application. Files given as full pathnames are used as is; files listed as relative pathnames are searched for through the list of directories specified by the VIEWDIR variable (see below).

VIEWDIR

Specifies a colon-separated list of directories where view object files can be found. If VIEWDIR is not set, its value is taken to be the current directory.

For VIEW32, the environment variable VIEWFILES32 and VIEWDIR32 are used.

Examples

```
# BEGINNING OF AN FML-BASED VIEWFILE
VIEW custdb
$/* This is a comment */
#
#type cname fbname count flag size null
#
carray bug BUG_CURS 4 - 12 "no bugs"
long custid CUSTID 2 - - -1
```

```
short super SUPER_NUM 1
                                   999
long
      youid ID
                  1
                              -1
float tape TAPE_SENT 1
                                  -.001
                             "0"
char ch
           CHR
                 1
string action ACTION
                             20 "no action"
END
# BEGINNING OF AN INDEPENDENT VIEWFILE
VIEW viewx
$ /* View structure for viewx information */
#type
               fbname count flag size null
        cname
      in
                1
int
                 2
short
      sh
        10
                 3
long
char
                 1
        ch
float
        f1
                 1
double
                  1
        db
                  1
string
        st
                         15
              - 1 - 15
carray
      ca
END
```

See Also

```
viewc, viewc32(1), tpalloc(3c), Fvftos, Fvftos32(3fml),
Fvstof, Fvstof32(3fml)
```

Programming an Oracle Tuxedo ATMI Application Using FML

WS_MIB(5)

Name

WS_MIB—Management Information Base for Workstation

Synopsis

```
#include <fm132.h>
#include <tpadm.h>
```

Description

The Oracle Tuxedo system MIB defines the set of classes through which a Workstation group (one WSL and its associated WSH processes) may be managed.

WS_MIB(5) should be used in combination with the generic MIB reference page MIB(5) to format administrative requests and interpret administrative replies. Requests formatted as described in MIB(5) using classes and attributes described in this reference page may be used to request an administrative service using any one of a number of existing ATMI interfaces in an active application. For additional information pertaining to all WS_MIB(5) class definitions, see WS MIB(5) Additional Information on page 571.

WS_MIB(5) consists of the following classes.

Table 73 WS MIB Classes

Class Name	Attributes
T_WSH	Workstation Handler
T_WSL	Workstation Listener

Each class description section has four subsections:

Overview

High level description of the attributes associated with the class.

Attribute Table

A table that lists the name, type, permissions, values and default for each attribute in the class. The format of the attribute table is described below.

Attribute Semantics

Tells how each attribute should be interpreted.

Limitations

Limitations in the access to and interpretation of this class.

Attribute Table Format

As described above, each class that is a part of this MIB is defined below in four parts. One of these parts is the attribute table. The attribute table is a one-page reference guide to the attributes within a class and how they may used by administrator's, operator's and general user's to interface with an application. There are five components to each attribute description in the attribute tables; name, type, permissions, values and default. Each of these components is discussed in MIB (5).

TA FLAGS Values

MIB (5) defines the generic TA_FLAGS attribute which is a long valued field containing both generic and component MIB specific flag values. At this time, there are no WS_MIB (5) specific flag values defined.

FML32 Field Tables

The field tables for the attributes described in this reference page are found in the file udataobj/tpadm relative to the root directory of the Oracle Tuxedo system software installed on the system. The directory \${TUXDIR}/udataobj should be included by the application in the colon-separated list specified by the FLDTBLDIR environment variable and the field table name tpadm should be included in the comma-separated list specified by the FIELDTBLS environment variable.

Limitations

Access to the header files and field tables for this MIB is being provided only on Oracle Tuxedo system 6.0 sites and later, both native and Workstation.

T_WSH Class Definition

Overview

The T_WSH class represents run-time attributes of WSH client processes. These attribute values characterize Workstation statistics specific to a particular WSH client process. This class is linked to the T_WSL class by the common key fields, TA_SRVGRP and TA_SRVID. It is also linked to the T_CLIENT class (see TM_MIB(5)) by the common key field TA_WSHCLIENTID.

Attribute Table

Table 74 WS_MIB(5): T_WSH Class Definition Attribute Table

Attribute ¹	Туре	Permissions	Values	Default
TA_CLIENTID(*)	string	RRR	string[178]	N/A
TA_WSHCLIENTID(*)	string	RRR	string[178]	N/A
TA_SRVGRP(*)	string	RRR	string[130]	N/A
TA_SRVID(*)	long	RRR	$1 \le num \le 30,001$	N/A
TA_GRPNO(*)	long	RRR	$1 \le num \le 30,000$	N/A
TA_STATE(k)	string	R-XR-XR	See T_CLIENT Class in TM_MIB(5)	
TA_LMID(*)	string	RRR	LMID	N/A
TA_PID(*)	long	RRR	1 <= num	N/A
TA_NADDR	string	RRR	string[1256] ²	N/A
TA_HWCLIENTS	long	RRR	1 <= num < 32,767	N/A
TA_MULTIPLEX	long	RRR	1 <= num < 32,767	N/A
TA_CURCLIENTS	long	RRR	1 <= num < 32,767	N/A
TA_TIMELEFT	long	RRR	$0 \le num$	N/A
TA_ACTIVE	string	RRR	"{Y N} "	N/A
TA_TOTACTTIME	long	RRR	$0 \le num$	N/A
TA_TOTIDLTIME	long	RRR	0 <= num	N/A
TA_CURWORK	long	RRR	$0 \le num$	N/A
TA_FLOWCNT	long	RRR	0 <= num	N/A

Table 74 WS MIB(5): T WSH Class Definition Attribute Table (Continued)

Attribute ¹	Туре	Permissions	Values	Default
TA_NUMBLOCKQ	long	RRR	0 <= num	N/A
TA_RCVDBYT	long	RRR	0 <= num	N/A
TA_RCVDNUM	long	RRR	0 <= num	N/A
TA_SENTBYT	long	RRR	0 <= num	N/A
TA_SENTNUM	long	RRR	0 <= num	N/A

⁽k)—GET key field

Attribute Semantics

TA_CLIENTID: string[1..78]

Client identifier for this WSH. The data in this field should not be interpreted directly by the end user except for equality comparison.

TA_WSHCLIENTID: string[1..78]

Client identifier for this WSH. The data in this field should not be interpreted directly by the end user except for equality comparison. This field can be used to link the WSH to its associated Workstation client <code>T_CLIENT</code> objects. This field value is always equal to the value for the <code>TA_CLIENTID</code> attribute for this class.

TA_SRVGRP: string[1..30]

Logical name of the server group for the associated WSL.

TA SRVID: 1 <= num < 30,001

Unique (within the server group) server identification number for the associated WSL.

TA STATE:

State for the WSH client within the application. Any state defined for the T_CLIENT class in TM_MIB(5) may be returned or set as indicated on that reference page. State changes to the SUSpended state are transitive to all clients associated with this WSH as is the resetting of a SUSpended WSH to ACTive. Additionally, SUSpended WSH clients will

^{(*)—}GET/SET key, one or more required for SET operations

¹ All attributes in the T_WSH class are local attributes.

² Maximum string length for this attribute is 78 bytes for Oracle Tuxedo 8.0 or earlier.

not be assigned any additional incoming clients by the WSL. Note that the state of a WSH client may not be set to DEAD when accessing the T_CLIENT class; however, the state transition to DEAD is allowed via the T_WSH class and will result in all connections being handled by the targeted WSH to be dropped abortively.

TA LMID: LMID

Current logical machine on which the WSH is running.

TA_PID: 1 = num

Native operating system process identifier for the WSH client. Note that this may not be a unique attribute since clients may be located on different machines allowing for duplication of process identifiers.

TA_NADDR: string[1..256] (up to 78 bytes for Oracle Tuxedo 8.0 or earlier)

Network address of workstation handler. Hexadecimal addresses are converted to an ascii format with a leading "0x". Table 75 is the TCP/IP address formats.

Table 75 Ipv4 and IPv6 Address Formats

IPv4	IPv6	
//IP:port	//[IPv6 address]:port	
//hostname:port_number	//hostname:port_number	
//#.#.#.#:port_number	Hex format is not supported	

TA_HWCLIENTS: 1 <= num <32,767

High water number of clients accessing application via this WSH.

TA_MULTIPLEX: 1 <= num <32,767

Maximum number of clients that may access the application via this WSH.

TA_CURCLIENTS: 1 <= num <32,767

Current number of clients accessing application via this WSH.

TA TIMELEFT: $0 \le num$

A non-0 value for this attribute indicates that the WSH has been assigned a newly connecting Workstation client that has the indicated amount of time, in seconds, to complete the initialization process with the WSH.

TA_ACTIVE: {Y | N}

A value of Y indicates that the WSH is currently performing work on behalf of one of its associated Workstation clients. A value of N indicates that the WSH is currently waiting for work to perform on behalf of one of its associated Workstation clients.

TA TOTACTTIME: $0 \le num$

Time, in seconds, that the WSH has been active since it started processing.

TA TOTIDLTIME: 0 <= num

Time, in seconds, that the WSH has been idle since it started processing.

TA_CURWORK: $0 \le num$

Amount of work processed by this WSH since the last WSH assignment by the WSL. This value is used by the WSL to load balance new incoming connections amongst a set of WSH processes.

TA FLOWCNT: $0 \le num$

Number of times flow control has been encountered by this WSH. This attribute should be considered only in relation to recent past values as it may wrap around during the lifetime of the WSH.

TA NUMBLOCKO: $0 \le num$

Number of times this WSH has been unable to enqueue a message to a local UNIX system message queue due to queue blocking conditions. This attribute should be considered only in relation to recent past values as it may wrap around during the lifetime of the WSH.

TA RCVDBYT: $0 \le num$

Number of bytes received from the network by this WSH from all of its present and past Workstation clients. This attribute should be considered only in relation to recent past values as it may wrap around during the lifetime of the WSH.

TA RCVDNUM: $0 \le num$

Number of Oracle Tuxedo system messages received from the network by this WSH from all of its present and past Workstation clients. This attribute should be considered only in relation to recent past values as it may wrap around during the lifetime of the WSH.

TA SENTBYT: $0 \le num$

Number of bytes sent to the network by this WSH to all of its present and past Workstation clients. This attribute should be considered only in relation to recent past values as it may wrap around during the lifetime of the WSH.

TA_SENTNUM: $0 \le num$

Number of Oracle Tuxedo system messages sent to the network by this WSH to all of its present and past Workstation clients. This attribute should be considered only in relation to recent past values as it may wrap around during the lifetime of the WSH.

Limitations

This class represents a specialization of the <code>T_CLIENT</code> class and as such represents certain attributes that are duplicated in the corresponding <code>T_CLIENT</code> objects. Attributes not listed that are included in the <code>T_CLIENT</code> class must be accessed via that class and are not available through the <code>T_WSH</code> class.

The attributes of WSH servers are meaningful only in a run-time environment. Therefore they cannot be changed, in an unbooted environment, by using the tpadmcall (3c) function.

T_WSL Class Definition

Overview

The T_WSL class represents configuration and run-time attributes of WSL server processes configured to manage Workstation groups. These attribute values identify and characterize Workstation specific configuration attributes for WSL T_SERVER objects within the application. This class is linked to the T_WSH class by the common key fields, TA_SRVGRP and TA_SRVID.

Attribute Table

Table 76 WS MIB(5): T WSL Class Definition Attribute Table

Attribute	Туре	Permissions	Values	Default
TA_SRVGRP(r)(*)	string	ru-rr	string[130]	N/A
TA_SRVID(r)(*)	long	ru-rr	$1 \le num \le 30,001$	N/A
TA_GRPNO(k)	long	rrr	$1 \le num \le 30,001$	N/A
TA_STATE(k)	string	rwxr-xr	See T_SERVER Class in T	M_MIB(5)
TA_LMID(k)	string	RRR	LMID	N/A
TA_PID(k)	long	RRR	1 <= num	N/A
TA_DEVICE	string	rw-rr	string[078]	N/A

Table 76 WS_MIB(5): T_WSL Class Definition Attribute Table (Continued)

Attribute	Туре	Permissions	Values	Default
TA_NADDR(r)	string	rw-rr	string[1256] ³	N/A
TA_EXT_NADDR	string	rw-rr	string[078]	w //
TA_WSHNAME	string	rw-rr	string[178]	"WSH"
TA_MINHANDLERS	long	rwxr-xr	$0 \le num \le 256$	0
TA_MAXHANDLERS	long	rw-rr	$0 \le num \le 32,767$	See note ¹
TA_MULTIPLEX	long	rw-rr	1 <= num < 32,767	10
TA_MINENCRYPTBITS	string	rwxrwx	"{0 40 56 128 256}" ²	~0 ″
TA_MAXENCRYPTBITS	string	rwxrwx	"{0 40 56 128 256} <i>"</i> ²	"128"
TA_CERTIFICATE_AUTHEN TICATION	string	rwxrr	"{Y N}"	"N"
TA_SECUREPORT	long	rw-rr	$0 \le num \le 32767$	0
TA_SSL_RENEGOTIATION	long	rwxrr	$0 \le num \le 35791394$	0
TA_MINWSHPORT	long	rwxr-xr	$0 \le num \le 65,535$	2048
TA_MAXWSHPORT	long	rw-rr	$0 \le num \le 65,535$	65,535
TA_MAXIDLETIME	long	rwxr-xr	0 <=num < 35,204,650	35,204,649
TA_MAXINITTIME	long	rwxr-xr	1 <= num < 32,767	60
TA_CMPLIMIT	string	rwxr-xr	threshold	MAXLONG
TA_CLOPT	string	rwxrr	string[01024]	"-A"
TA_ENVFILE	string	rwxrr	string[0256] ³	w //
TA_GRACE	long	rwxrr	0 <= num	0
TA_KEEPALIVE	string	rwxr-xr	"{client handler both none}"	"none"

Table 76 WS MIB(5): T WSL Class Definition Attribute Table (Continued)

Attribute	Туре	Permissions	Values	Default
TA_MAXGEN	long	rwxrr	$0 \le num \le 256$	1
TA_NETTIMEOUT	long	rwxr-xr	0 <= num <= MAXLONG	0
TA_RCMD	string	rwxrr	string[0256] ³	w //
TA_RESTART	string	rwxrr	"{Y N} "	"Y"
TA_SEQUENCE(k)	long	rwxrr	$1 \le num \le 10,000$	>= 10,000
T_WSL Class: Local Attr	ributes			
TA_CURHANDLERS	long	RRR	0 <= num	N/A
TA_HWHANDLERS	long	RRR	0 <= num	N/A
TA_WSPROTO	long	RRR	0 <= num	N/A
TA_SUSPENDED	string	R-XR-XR	"{NEW ALL NONE}"	N/A
TA_VIEWREFRESH	string	XX	"Y"	N/A
(k)—GET key field				

⁽r)—required field for object creation (SET TA_STATE NEW)

Attribute Semantics

TA_SRVGRP: string[1..30]

Logical name of the server group. Server group names cannot contain an asterisk (*), comma, or colon.

^{(*)—}GET/SET key, one or more required for SET operations

¹ If a value for this attribute is not specified at the time the object is created, a value of 0 will be assigned. A value of 0 for this attribute indicates that the effective value is determined at activation time from the current setting for TA_MAXHANDLERS and the T_MACHINE class setting for TA_MAXWSCLIENTS. Note that a GET operation with the MIB_LOCAL flag set will get the effective value for objects with an activation time default setting.

² Link-level encryption value of 40 bits is provided for backward compatibility.

³ Maximum string length for this attribute is 78 bytes for Oracle Tuxedo 8.0 or earlier.

TA_SRVID: 1 <= num < 30,001

Unique (within the server group) server identification number.

TA GRPNO: 1 <= num < 30,001

Group number associated with this servers group.

TA_STATE:

State for the WSL server within the application. Any state defined for the T_SERVER class in TM_MIB(5) may be returned or set as indicated on that reference page.

TA_LMID: LMID

Current logical machine on which the server is running.

TA PID: 1 = num

Native operating system process identifier for the WSL server. Note that this may not be a unique attribute since servers may be located on different machines allowing for duplication of process identifiers.

TA_DEVICE: string[0..78]

Device name to be used by the WSL process to access the network. This attribute is optional.

TA_NADDR: string[1..256] (up to 78 bytes for Oracle Tuxedo 8.0 or earlier)

Specifies the complete network address to be used by the WSL process as its listening address. The listening address for a WSL is the means by which it is contacted by Workstation client processes participating in the application. If <code>string</code> has the form <code>"Oxhex-digits"</code> or <code>"\\xhex-digits"</code>, it must contain an even number of valid hex digits. These forms are translated internally into a character array containing TCP/IP addresses. The value of <code>string</code> may also be represented in either of the following forms shown in Table 77.

Table 77 Ipv4 and IPv6 Address Formats

IPv4	IPv6
//IP:port	//[IPv6 address]:port
//hostname:port_number	//hostname:port_number
//#.#.#.#:port_number	Hex format is not supported

hostname is resolved to a TCP/IP host address at the time the address is bound using the locally configured name resolution facilities accessed via gethostbyname(3c). The string #.#.#.# is the dotted decimal format in which each # represents a decimal number in the range 0 to 255. Port_number is a decimal number in the range 0 to 65535.

Note: Some port numbers may be reserved for the underlying transport protocols (such as TCP/IP) used by your system. Check the documentation for your transport protocols to find out which numbers, if any, are reserved on your system.

TA_EXT_NADDR: string[0..78]

Specifies the complete network address to be used as a well known address template of the WSH process. The address is combined with a WSH network address to generate a well known network address used by the Workstation client to connect to a WSH process. It has the same format as the TA_NADDR except that it substitutes the port number with same length of character M to indicate the position of the combined network address will be copied from the WSH network address. For example when Address template is 0x0002MMMMdddddddd and WSH network address is 0x00021111ffffffff then the well known network address will be 0x00021111dddddddd. When address template starts with "//" network address type assumes to be IP based and the TCP/IP port number of WSH network address will be copied into the address template to form the combined network address. This feature is useful when Workstation client needs to connect to a WSH through a router which performs Network Address Translation. Empty TA_EXT_NADDR string in a SET operation on an existing T_WSL object will eliminate the -H entry from the TA_CLOPT attribute.

Note: Tuxedo IPv6 addressing does not support TA_EXT_NADDR.

TA_WSHNAME: string[1..78]

The name of the executable providing workstation handler services for this workstation listener. The default for this is WSH which corresponds to the system provided workstation handler. Workstation handlers may be customized using the command buildwsh(). See the Customization section and the buildwsh(1) reference page for more details.

TA_MINHANDLERS: 0 <= num < 256

The minimum number of handlers that should be available in conjunction with this WSL at any given time. The WSL will start this many WSHs immediately upon being activated and will not deplete the supply of WSHs below this number until the administrator issues a shutdown to the WSL. Modifications to this attribute for a running WSL may cause additional handlers to be activated.

TA_MAXHANDLERS: $0 \le num \le 32,767$

The maximum number of handlers that should be available in conjunction with this WSL at any given time. Handlers are started as necessary to meet the demand of Workstation clients attempting to access the system. This attribute must be greater than or equal to the setting for the minimum number of handlers.

TA_MULTIPLEX: 1 <= num < 32,767

Maximum number of clients that are to be supported by any one handler process concurrently.

TA_MINENCRYPTBITS: {0 | 40 | 56 | 128 | 256 }

Specifies the minimum level of encryption required when connecting to the Oracle Tuxedo system. 0 means no encryption, while 40, 56, and 128 specify the encryption key length (in bits). If this minimum level of encryption cannot be met, link establishment fails. The default is 0.

Note: The link-level encryption value of 40 bits is provided for backward compatibility.

TA_MAXENCRYPTBITS: {0 | 40 | 56 | 128 | 256 }

Specifies the maximum level of encryption that can be negotiated when connecting to the Oracle Tuxedo system. 0 means no encryption, while 40, 56, and 128 specify the encryption length (in bits). The default is 128.

Note: The link-level encryption value of 40 bits is provided for backward compatibility.

TA CERTIFICATE AUTHENTICATION: "{Y | N}"

Specifies that certificate-based authentication should be enabled when accepting an SSL connection from a remote application. the default value is N.

TA_SECUREPORT: $0 \le num \le 32,767$

Specifies the port number that WS_MIB should use to listen for secure connections using the SSL protocol. The default value is 0 (which indicates that no secure port is in use).

TA_SSL_RENEGOTIATION: $0 \le num \le 35,791,394$

Specifies the renegotiation interval in minutes. If a connection does not have a renegotiation in the specified interval, WS_MIB will request that the client renegotiate the session for inbound connections or actually perform the renegotiation in the case of outbound connections. The default is 0 minutes which results in no periodic session renegotiations.

TA MINWSHPORT: $0 \le num \le 65.535$

The lower end of the range of available port numbers that may be allocated to WSH processes by this listener.

TA_MAXWSHPORT: $0 \le num \le 65,535$

The upper end of the range of available port numbers that may be allocated to WSH processes by this listener.

TA_MAXIDLETIME: $0 \le num \le 35,204,650$

Maximum amount of time, in minutes, that a Workstation client is permitted to be idle before it will be abortively disconnected from the application by the handler. A value of 35,204,650 allows clients to be idle as long as they wish without being timed out. A value of 0 indicates clients may be terminated after any period of inactivity greater than 1 second.

TA_MAXINITTIME: 1 <= num < 32,767

The minimum number of seconds that should be allowed for a Workstation client to complete initialization processing through the WSH before being timed out by the WSL.

TA_CMPLIMIT: threshold

Threshold message size at which compression will occur for traffic to and from Workstation clients. The threshold value may be either non-negative numeric values or the string MAXLONG, which is dynamically translated to the maximum long setting for the machine. Limitation: This attribute value is not used for Workstation clients running Oracle Tuxedo Workstation release 6.1 or earlier.

TA_CLOPT: string[0..1024]

Command line options to be passed to WSL server when it is activated. See the servopts (5) reference page for details. Limitations: Run-time modifications to this attribute will not affect a running WSL server. Server specific options (that is, those after a double-dash "--") may not be set and will not be returned.

TA_ENVFILE: string[0..256] (up to 78 bytes for Oracle Tuxedo 8.0 or earlier)

WSL server specific environment file. See <code>T_MACHINE:TA_ENVFILE</code> for a complete discussion of how this file is used to modify the environment. Limitation: Run-time modifications to this attribute will not affect a running WSL server.

TA_GRACE: $0 \le num$

The period of time, in seconds, over which the <code>T_WSL:TA_MAXGEN</code> limit applies. This attribute is meaningful only for restartable WSL servers, that is, if the <code>T_WSL:TA_RESTART</code> attribute is set to "Y". When a restarting server would exceed the <code>TA_MAXGEN</code> limit but the <code>TA_GRACE</code> period has expired, the system resets the current generation (<code>T_SERVER:TA_GENERATION</code>) to 1 and resets the initial boot time (<code>T_SERVER:TA_TIMESTART</code>) to the current time. A value of 0 for this attribute indicates that the WSL server should always be restarted.

TA_KEEPALIVE: "{client | handler | both | none}"

Here you can turn on the network keep-alive operation for the client, the handler, or both. You may also turn off this operation for both the client and handler by specifying "none".

Changes to the value of this attribute affect only new connections.

TA_MAXGEN: 1 <= num < 256

Number of generations allowed for a restartable WSL server (T_WSL:TA_RESTART == "Y") over the specified grace period (T_WSL:TA_GRACE). The initial activation of the WSL server counts as one generation and each restart also counts as one. Processing after the maximum generations is exceeded is discussed above with respect to TA_GRACE.

TA NETTIMEOUT: $0 \le num \le MAXLONG$

The value of TA_NETTIMEOUT is the minimum number of seconds that a Workstation client is allowed to wait to receive a response from the WSL/WSH. A value of 0 indicates no network timeout.

Changes to the value of this attribute affect only new connections.

TA_RCMD: string[0..256] (up to 78 bytes for Oracle Tuxedo 8.0 or earlier)

Application specified command to be executed in parallel with the system restart of an application server. This command must be an executable file in the native operating system.

TA_RESTART: "{Y | N}"

Restartable ("Y") or non-restartable ("N") WSL server. If server migration is specified for this server group (T_RESOURCE: TA_OPTIONS/MIGRATE T_GROUP: TA_LMID w/ alternate site), this attribute must be set to "Y".

TA_SEQUENCE: $1 \le num \le 10,000$

Specifies when this server should be booted (tmboot (1)) or shut down (tmshutdown (1)) relative to other servers. T_WSL objects added without a TA_SEQUENCE attribute specified or with an invalid value will have one generated for them that is 10,000 or more and is higher than any other automatically selected default. Servers are booted by tmboot () in increasing order of sequence number and shutdown by tmshutdown() in decreasing order. Run-time modifications to this attribute affect only tmboot() and tmshutdown() and will affect the order in which running servers may be shutdown by a subsequent invocation of tmshutdown().

TA_CURHANDLERS: 0 <= num

Number of currently active handlers associated with this WSL.

TA_HWHANDLERS: 0 <= num

Maximum number of currently active handlers associated with this WSL at any one time.

TA_WSPROTO: $0 \le num$

The Oracle Tuxedo Workstation protocol version number for this Workstation group. Note that Workstation clients connecting to this group may themselves have a different protocol version number associated with them.

TA SUSPENDED: "{NEW | ALL | NONE}"

A value of "NEW" indicates that new incoming clients may not connect through this WSL object. A value of "ALL" indicates that Workstation clients already connected to the application through this WSL have been suspended (see TM_MIB(5)) in addition to disallowing new incoming connections. A value of "NONE" indicates that no suspension characteristics are in effect.

TA_VIEWREFRESH: Y

Setting a value of Y will cause all active WSHs in the Workstation group to refresh their VIEW buffer type cache.

Limitations

This class represents a specialization of the T_SERVER class and as such represents certain attributes that are duplicated in the corresponding T_SERVER objects. Attributes not listed that are included in the T_SERVER class must be accessed via that class and are not available through the T_WSL class.

WS_MIB(5) Additional Information

Diagnostics

There are two general types of errors that may be returned to the user when interfacing with WS_MIB(5). First, any of the three ATMI verbs (tpcall(), tpgetrply() and tpdequeue()) used to retrieve responses to administrative requests may return any error defined for them. These errors should be interpreted as described on the appropriate reference pages.

If, however, the request is successfully routed to a system service capable of satisfying the request and that service determines that there is a problem handling the request, failure may be returned in the form of an application level service failure. In these cases, tpcall() and tpgetrply() will return an error with tperrno set to TPESVCFAIL and return a reply message containing the original request along with TA_ERROR, TA_STATUS and TA_BADFLD fields further qualifying the error as described below. When a service failure occurs for a request forwarded to the system through the TMQFORWARD(5) server, the failure reply message will be enqueued to the failure queue identified on the original request (assuming the -d option was specified for TMQFORWARD).

571

When a service failure occurs during processing of an administrative request, the FML32 field TA_STATUS is set to a textual description of the failure, the FML32 field TA_ERROR is set to indicate the cause of the failure as indicated below. All error codes specified below are guaranteed to be negative.

other

Other error return codes generic to any component MIB are specified in the MIB (5) reference page. These error codes are guaranteed to be mutually exclusive with any WS_MIB (5) specific error codes defined here.

The following diagnostic codes are returned in TA_ERROR to indicate successful completion of an administrative request. These codes are guaranteed to be non-negative.

other

Other return codes generic to any component MIB are specified in the MIB(5) reference page. These return codes are guaranteed to be mutually exclusive with any WS_MIB(5) specific return codes defined here.

Interoperability

The header files and field tables defined in this reference page are available on Oracle Tuxedo release 5.0 and later. Fields defined in these headers and tables will not be changed from release to release. New fields may be added which are not defined on the older release site. Access to the AdminAPI is available from any site with the header files and field tables necessary to build a request. The T_WSL and T_WSH classes are new with Oracle Tuxedo system release 6.0; therefore, local administration of WSL and WSH processes on earlier release sites via the AdminAPI is not available. However, many of the administrative actions defined in this reference page are available for pre-release 6.0 sites if they are interoperating with a release 6.0 site. If sites of differing releases, both greater than or equal to release 6.0, are interoperating, information on the older site is available for access and update as defined in the MIB reference page for that release and may be a subset of the information available in the later release.

Portability

The existing FML32 and ATMI functions necessary to support administrative interaction with Oracle Tuxedo system MIBs, as well as the header file and field table defined in this reference page, are available on all supported native and Workstation platforms.

Example

Following is a sequence of code fragments that deactivate a Workstation group in an orderly fashion using a combination of TM_MIB(5) and WS_MIB(5).

Field Tables

The field table *tpadm* must be available in the environment to have access to attribute field identifiers. This can be done at the shell level as follows:

```
$ FIELDTBLS=tpadm
$ FLDTBLDIR=${TUXDIR}/udataobj
$ export FIELDTBLS FLDTBLDIR
```

Header Files

The following header files are included.

```
#include <atmi.h>
#include <fml32.h>
#include <tpadm.h>
```

Suspend Workstation Group

The following code fragment sets the state of the Workstation group to SUSpended. This disables the Workstation group from accepting new connections from Workstation clients and suspends all Workstation clients that are currently part of the group. This code fragment and those that follow assume that the local variables ta_srvgrp and ta_srvid are already set to identify the Workstation group with which we are working.

```
/* Allocate input and output buffers */ ibuf = tpalloc("FML32", NULL, 1000);
obuf = tpalloc("FML32", NULL, 1000);
 /* Set MIB(5) attributes defining request type */
Fchg32(ibuf, TA_OPERATION, 0, "SET", 0);
Fchg32(ibuf, TA_CLASS, 0, "T_WSL", 0);
 /* Set WS_MIB(5) attributes */
Fchg32(ibuf, TA_SRVGRP, 0, ta_srvgrp, 0);
Fchg32(ibuf, TA_SRVID, 0, (char *)ta_srvid, 0);
Fchg32(ibuf, TA_SUSPENDED, 0, "ALL", 0);
 /* Make the request */
 if (tpcall(".TMIB", (char *)ibuf, 0, (char **)obuf, olen, 0) 0) {
 fprintf(stderr, "tpcall failed: %s\en", tpstrerror(tperrno));
 if (tperrno == TPESVCFAIL) {
 Fget32(obuf, TA_ERROR, 0,(char *)ta_error, NULL);
 ta_status = Ffind32(obuf, TA_STATUS, 0, NULL);
 fprintf(stderr, "Failure: %ld, %s\en",
 ta error, ta status);
```

```
}
/* Additional error case processing */
}
/* Copy the logical machine identifier for later use */
strcpy(ta_lmid, Ffind32(obuf, TA_LMID, 0, NULL));
```

Get List of WSH Objects

Using the existing input buffer, simply change the class and operation and make a new request. We'll retrieve all T_WSH objects associated with the given T_WSL object key fields, ta_srvgrp and ta_srvid. Set the TA_FILTER attribute to limit the retrieval for efficiency.

```
/* Set MIB(5) attributes defining request type */ Fchg32(ibuf, TA_CLASS, 0,
"T_WSH", 0);
Fchg32(ibuf, TA_OPERATION, 0, "GET", 0);
longval = TA_WSHCLIENTID;
Fchg32(ibuf, TA_FILTER, 0, (char *)longval, 0);
/* Set WS_MIB(5) attributes */
Fchg32(ibuf, TA_LMID, 0, ta_lmid, 0);
/* Allocate a separate output buffer to save the TA_WSHCLIENTID values */
wshcltids = tpalloc("FML32", NULL, 1000);
/* Make the request */
tpcall(".TMIB", (char *)ibuf, 0, (char **)wshcltids, olen, 0);
/* See how many we got */
Fget32(wshcltids, TA_OCCURS, 0, (char *)wshcltcnt, NULL);
```

Get T_CLIENT Objects

Use the retrieved TA_WSHCLIENTID values to get a list of associated TA_CLIENTID values for Workstation clients in this Workstation group.

```
/* Initialize request buffer */ Finit32(ibuf, Fsizeof32(ibuf));
/* Set MIB(5) attributes defining request type */
Fchg32(ibuf, TA_OPERATION, 0, "GET", 0);
Fchg32(ibuf, TA_CLASS, 0, "T_CLIENT", 0);
longval = TA_CLIENTID;
Fchg32(ibuf, TA_FILTER, 0, (char *)longval, 0);
longval = TA_WSHCLIENTID;
Fchg32(ibuf, TA_FILTER, 1, (char *)longval, 0);
/* Set WS_MIB(5) attributes */
Fchg32(ibuf, TA_LMID, 0, ta_lmid, 0);
```

```
Fchg32(ibuf, TA_WSC, 0, "Y", 0);
if (wshcltcnt == 1) {
/* Since only 1, use it as key field. */
Fchg32(ibuf, TA_WSHCLIENTID, 0,
Ffind32 (wshcltids, TA_WSHCLIENTID, 0, NULL));
/* Allocate output buffer to save TA_CLIENTID/TA_WSHCLIENTID values */
cltids = tpalloc("FML32", NULL, 1000);
/* Make the request */
tpcall(".TMIB", (char *)ibuf, 0, (char **)cltids, olen, 0);
/* See how many we got */
Fget32(cltids, TA_OCCURS, 0,(char *)cltcnt, NULL);
/* Eliminate unassociated clients if necessary */
if (wshcltcnt > 1) {
for (i=(cltcnt-1); i >= 0; i--) {
p = Ffind32(cltids, TA_WSHCLIENTID, i, NULL);
for (j=0; j wshcltcnt; j++) {
q = Ffind32(wshcltids, TA_WSHCLIENTID, j, NULL);
if (strcmp(p, q) == 0) {
break; /* This client is in our group */
}
if (j >= wshcltcnt) {
/* Client not found, delete it from list */
Fdel32(cltids, TA_CLIENTID, i);
Fdel32(cltids, TA_WSHCLIENTID, i);
cltcnt--;
}
}
}
```

Notify T_CLIENT Objects

Use the retrieved TA_CLIENTID values to notify Workstation clients in this Workstation group that they should log off.

```
notstr = tpalloc("STRING", NULL, 100);
(void)strcpy(notstr, "Please logoff now!");
```

```
/* Now loop through affected clients and suspend/notify them */
for (i=0; i cltcnt;i++) {
  p = Ffind32(cltids, TA_CLIENTID, i, NULL);

  /* Notify the client to logoff */
  tpconvert(p, (char *)ci, TPCONVCLTID);
  tpnotify(ci, notptr, 0, 0);
}
```

Deactivate Remaining T_CLIENT Objects

Use the retrieved TA_CLIENTID values to deactivate any remaining Workstation clients in this Workstation group. Note that those that are already gone will return an error on the SET that we will ignore.

```
/* Initialize request buffer */
Finit32(ibuf, Fsizeof32(ibuf));
/* Set MIB(5) attributes defining request type */
Fchg32(ibuf, TA_OPERATION, 0, "SET", 0);
Fchg32(ibuf, TA_CLASS, 0, "T_CLIENT", 0);
Fchg32(ibuf, TA_STATE, 0, "DEAd", 0);

/* Now loop through affected clients and deactivate them */
for (i=0; i cltcnt; i++) {
   p = Ffind32(cltids, TA_CLIENTID, i, NULL);
   Fchg32(ibuf, TA_CLIENTID, 0, p);

   /* Make the request */
   tpcall(".TMIB", (char *)ibuf, 0, (char **)obuf, olen, 0);
}
```

Deactivate T_WSL Object

Now deactivate the T_WSL object. This will automatically deactivate any associated active T_WSH objects.

```
/* Set MIB(5) attributes defining request type */
Fchg32(ibuf, TA_OPERATION, 0, "SET", 0);
Fchg32(ibuf, TA_CLASS, 0, "T_WSL", 0);
Fchg32(ibuf, TA_STATE, 0, "INActive", 0);
```

```
/* Set WS_MIB(5) attributes */
Fchg32(ibuf, TA_SRVGRP, 0, ta_srvgrp, 0);
Fchg32(ibuf, TA_SRVID, 0, (char *)ta_srvid, 0);

/* Make the request */
tpcall(".TMIB", (char *)ibuf, 0, (char **)obuf, olen, 0);
}

Files
    ${TUXDIR}/include/tpadm.h, ${TUXDIR}/udataobj/tpadm

See Also
    tpacall(3c), tpalloc(3c), tpcall(3c), tpdequeue(3c), tpenqueue(3c),
    tpgetrply(3c), tprealloc(3c), Introduction to FML Functions, Fadd, Fadd32(3fml),
    Fchg, Fchg32(3fml), Ffind, Ffind32(3fml), MIB(5), TM_MIB(5)

Setting Up an Oracle Tuxedo Application
Administering an Oracle Tuxedo Application at Run Time
```

Programming an Oracle Tuxedo ATMI Application Using C
Programming an Oracle Tuxedo ATMI Application Using FML

577

WSL(5)

Name

WSI-Workstation Listener server

Synopsis

```
WSL SRVGRP="identifier"
SRVID="number"
CLOPT="[-A] [servopts options] -- -n netaddr [-d device]
    [-w WSHname] [-t timeout-factor] [-T Client-timeout]
    [-m minh] [-M maxh] [-x mpx-factor]
    [-p minwshport] [-P maxwshport] [-I init-timeout]
    [-c compression-threshold] [-k compression-threshold]
    [-K {client|handler|both|none}]
    [-z bits] [-Z bits] [-H external-netaddr][-N network-timeout]
    [-U inbound-message-size-limit-in-bytes]
    [-a] [-v{detect|warn|none}] [-R renegotiation_interval]
    [-S secure_port]"
```

Description

The workstation listener is an Oracle Tuxedo system-supplied server that enables access to native services by Workstation clients. The application administrator enables workstation access to the application by specifying the workstation listener server as an application server in the SERVERS section. The associated command-line options are used to parameterize the processing of the workstation listener and workstation handlers.

The location, server group, server ID, and other generic server related parameters are associated with the workstation listener using the already defined configuration file mechanisms for servers. Workstation listener specific command-line options are specified to allow for customization.

Each WSL booted as part of an application facilitates application access for a large number of Workstation clients by providing access via a single well known network address to a set of workstation handlers (WSHs) acting as surrogate clients for the users running on the workstations. The WSHs are started and stopped dynamically by the WSL as necessary to meet the incoming load from the application workstations. The advantages to the application administrator are that a small number of native site processes (WSHs) can support a much larger number of clients, thus reducing the process count on the native site, and that the native site does

not need to incur the overhead of maintaining bulletin board information on the workstation sites, which may be quite numerous.

The following WSL-specific command-line options are available and may be listed after the double-dash (--) in the CLOPT parameter.

-n netaddr

Specifies the complete network address to be used by the WSL process as its listening address. This is the only required parameter.

The listening address for a WSL is the means by which it is contacted by Workstation client processes participating in the application. If <code>netaddr</code> (which may contain from 1 to 78 characters) has the form "0xhex-digits" or "\\xhex-digits", it must contain an even number of valid hex digits. These forms are translated internally into a character array containing TCP/IP addresses. The address may also be represented in either of the following forms as shown in Table 78.

Table 78 Ipv4 and IPv6 Address Formats

IPv4	IPv6
//IP:port	//[IPv6 address]:port
//hostname:port_number	//hostname:port_number
//#.#.#:port_number	Hex format is not supported

The string #.#.# is the dotted decimal format in which each # represents a decimal number in the range 0 to 255. The value of port_number is a decimal number in the range 0 to 65535.

Note: Some port numbers may be reserved for the underlying transport protocols (such as TCP/IP) used by your system. Check the documentation for your transport protocols to find out which numbers, if any, are reserved on your system.

-d device

The name of the device file used for network access by the workstation listener and its workstation handlers. This parameter is optional. There is no default.

-w WSHname

The name of the executable providing workstation handler services for this workstation listener. The default for this is WSH, which corresponds to the system provided

workstation handler. Workstation handlers may be customized using the command buildwsh(). See the buildwsh(1) reference page for more details.

-t timeout-factor

This option is being replaced by the ¬I option and is being supported for upward compatibility in Oracle Tuxedo release 6.0 but may be removed in future releases. The number, when multiplied by SCANUNIT, results in the amount of time in seconds that should be allowed for a Workstation client to complete initialization processing through the WSH before being timed out by the WSL. The default for this parameter is 3 in a non-security application and 6 in a security application. The legal range is between 1 and 255.

[-T client-timeout]

client-timeout is the amount of time (in minutes) a client is allowed to stay idle. If a client does not make any requests within this time period, the WSH disconnects the client. The option can be used for client platforms that are unstable (such as a personal computer that might be turned off without calling tpterm()). Note that the option also affects clients that get unsolicited message notifications and do not follow up on them. If -T is specified without an argument, there is no timeout.

-m minh

The minimum number of handlers that should be available in conjunction with this WSL at any given time. The WSL will start this many WSHs immediately upon being booted and will not deplete the supply of WSHs below this number until the administrator issues a shutdown to the WSL. The default for this parameter is 0. The legal range is between 0 and 255.

-M maxh

The maximum number of handlers that should be available in conjunction with this WSL at any given time. Handlers are started as necessary to meet the demand of Workstation clients attempting to access the system. The default for this parameter is equal to the setting for MAXWSCLIENTS on the logical machine divided by the multiplexing factor for this WSL (see -x option below) rounded up by one. The legal range for this parameter is between 1 and 4096. The value must be greater than or equal to minh.

-x mpx-factor

An optional parameter used to control the degree of multiplexing desired within each workstation handler. The value for this parameter indicates the number of Workstation clients that can be supported simultaneously by each workstation handler. The workstation listener ensures that new handlers are started as necessary to handle new Workstation clients. This value must be greater than or equal to 1 and less than or equal to 4096. The default for this parameter is 10.

[-p minwshport]

[-P maxwshport]

This pair of command-line options can be used to specify the number range for port numbers available for use by WSHs associated with this listener server. The port numbers must be in the range between 0 and 65535. The default is 2048 for minushport and 65535 for maxwshport.

Note: Some port numbers may be reserved for the underlying transport protocols (such as TCP/IP) used by your system. Check the documentation for your transport protocols to find out which numbers, if any, are reserved on your system.

-I init-timeout

This option is replacing the -t option and is the recommended method for setting client initialization timeout intervals. The time, in seconds that should be allowed for a Workstation client to complete initialization processing through the WSH before being timed out by the WSL. The default for this parameter is 60. The legal range is between 1 and 32,767.

[-c compression-threshold]

This option determines the compression threshold to be used by Workstation clients and handlers. Any buffers sent between Workstation clients and handlers are compressed if they are larger than the given value. The default for this parameter is 2147483647, which means no compression is done since the legal range is between 0 and 2147483647.

[-k compression-threshold]

This is a special compression option for Oracle Tuxedo releases prior to release 6.2 with clients from USL France or ITI. If this situation applies to you, it is acceptable to have multiple WSL/WSH pairs, some controlling compression threshold with the -c option, others using the -k option. The -k works exactly like -c.

[-K {client | handler | both | none}]

The -K option turns on the network keep-alive feature for the client, the handler, or both. You can turn off this option for both the client and handler by specifying none.

[-z [0 | 40 | 56 | 128 | 256]]

This option specifies the minimum level of encryption required when a network link is being established between a Workstation client and the workstation handler. 0 means no encryption, while 40, 56, 128, and 256 specify the length (in bits) of the encryption key. If this minimum level of encryption cannot be met, link establishment fails. The default is 0. This option is available only if Oracle Tuxedo Security (either 56-bit or 128/256-bit) is installed.

Note: The link-level encryption value of 40 bits is provided for backward compatibility. 256-bit encryption is currently possible only when using SSL.

[-Z [0 | 40 | 56 | 128 | 256]]

This option specifies the maximum level of encryption allowed when a network link is being established between a Workstation client and the workstation handler. 0 means no encryption, while 40, 56, 128, and 256 specify the length (in bits) of the encryption key. The default is 128 for LLE and 256 for SSL. This option is available only if Oracle Tuxedo Security (either 56-bit or 128/256-bit) is installed.

Note: The link-level encryption value of 40 bits is provided for backward compatibility. 256-bit encryption is currently possible only when using SSL.

-H external-netaddr

Specifies the complete network address to be used as a well known address template of the WSH process. The address is combined with a WSH network address to generate a well known network address used by the Workstation client to connect to a WSH process. It has the same format as the <code>-n</code> option except that it substitutes the port number with same length of character <code>M</code> to indicate the position of the combined network address will be copied from the WSH network address. For example when address template is <code>0x0002MMMMddddddd</code> and WSH network address is <code>0x00021111ffffffff</code> then the well known network address will be <code>0x00021111dddd</code> dddd. When address template starts with "//" network address type assumes to be IP based and the TCP/IP port number of WSH network address will be copied into the address template to form the combined network address. This feature is useful when Workstation client needs to connect to a WSH through a router which performs Network Address Translation.

Note: Tuxedo IPv6 addressing does not support -H option.

-N network-timeout

The network timeout option will establish a wait period, in seconds, for any Tuxedo operation by the Workstation client that receives data from the network. If the period is exceeded, the operation will fail and the client will be disconnected from the application. A value of 0 (zero) indicates no timeout; this is the default. Note: setting this value too low may cause an unacceptably high number of disconnects.

[-U inbound-message-size-limit-in-bytes]

This option specifies the upper size limit of incoming network message for WSH. The message size includes internal data items for Tuxedo (should be less then 1024 bytes) and user data. The limit also takes effect when message is compressed, i.e., it also checks the original message size.

[-a]

Specifies that certificate-based authentication should be required when accepting an SSL connection from a remote application.

[-v {detect/warn/none}]

Determines how the WSL will behave when a digital certificate for a peer of an outbound connection initiated by the Oracle object request broker (ORB) is received as part of the Secure Sockets Layer (SSL) protocol handshake. The validation is only performed by the initiator of a secure connection and confirms that the peer server is actually located at the same network address as specified by the domain name in the server's digital certificate. This validation is not technically part of the SSL protocol but is similar to the check done in web browsers.

A detect value of causes the Oracle Tuxedo to verify that the host specified in the object reference used to make the connection matches the domain name specified in the peer server's digital certificate. If the comparison fails, the Oracle Tuxedo refuses the authenticate the peer and drops the connection. The detect value is the default value.

A warn value causes the Oracle Tuxedo to verify that the host specified in the object reference used to make the connection matches the domain name specified in the peer's digital certificate. If the comparison fails, the Oracle Tuxedo logs a message to the user log but continues to process the connection.

A none value of causes the Oracle Tuxedo to not perform the peer validation and to continue to process the connection.

The -v parameter is only available if licenses for SSL or LLE (link level encryption) are installed.

[-R renegotiation-interval]

Specifies the renegotiation interval in minutes. If a connection does not have a renegotiation in the specified interval, the WSL will request that the client renegotiate the session for inbound connections or actually perform the renegotiation in the case of outbound connections. The default is 0 minutes which results in no periodic session renegotiations.

Note: If the -R parameter is specified and the -S parameter is not specified or set to 0, the WSL sends a warning message to the userlog.

[-S secure-port]

Specifies the port number that the WSL should use to listen for secure connections using the SSL protocol. You can configure the WSL to allow only secure connections by setting the port numbers specified by the -s and -n options to the same value. The value must be greater than or equal to 0 and less than or equal to 32767. The default value is 0.

Note: If the -R parameter is specified and the -S parameter is not specified or set to 0, the WSL sends a warning message to the userlog.

Any configuration that prevents the WSL from supporting Workstation clients will cause the WSL to fail at boot time, for example, if the MAXWSCLIENTS value for the site is 0.

Portability

WSL is supported as an Oracle Tuxedo system-supplied server on all supported server platforms.

Interoperability

WSL may be run in an interoperating application, but it must run on an Oracle Tuxedo release 4.2 or later node.

Examples

```
*SERVERS
WSL SRVGRP="WSLGRP" SRVID=1000 RESTART=Y GRACE=0
CLOPT="-A -- -n 0x0002ffffaaaaaaaa -d /dev/tcp"
WSL SRVGRP="WSLGRP" SRVID=1001 RESTART=Y GRACE=0
CLOPT="-A -- -n 0x0002aaaafffffffff -d /dev/tcp -H 0x0002MMMMddddddd"
WSL SRVGRP="WSLGRP" SRVID=1002 RESTART=Y GRACE=0
CLOPT="-A -- -n //hostname:aaaa -d /dev/tcp -H //external_hostname:MMMM"
WSL SRVGRP=GROUP1 SRVID=1
CLOPT="-A -r -- n //hostname:port -m1 -M10 -x20 -U 2048"
# size limit set to 2048 bytes.
```

See Also

```
buildwsh(1), servopts(5), UBBCONFIG(5)
```

Setting Up an Oracle Tuxedo Application

Administering an Oracle Tuxedo Application at Run Time

Programming an Oracle Tuxedo ATMI Application Using C